5B 327 •P763





PROCEEDINGS OF A WORKSHOP ON REGIONAL PLANNING OF THE BEAN RESEARCH NETWORK IN SOUTHERN AFRICA

Mangochi, Malawi, 6-8 March, 1991

CIAT African Workshop Series, No.30

Editor : D.J. Allen

Workshop Sponsor : Canadian International Development Agency

Correct citation:

D.J. Allen (Ed.). Proceedings of a Workshop on Regional Planning of the Bean Research Network in Southern Africa, Mangochi, Malawi, 6-8 March, 1991. Network on Bean Research in Africa, Workshop Series, No. 30. CIAT, Arusha, Tanzania.

PREFACE

This volume reports the proceedings and procedures of a participative planning workshop for the regional bean research and training network in southern Africa, organized by the Southern African Development Community/Centro Internacional de Agricultura Tropical (SADC/CIAT) Regional Programme on Beans in Southern Africa, with financial support from the Canadian International Development Agency (CIDA).

The SADC/CIAT Regional Bean Programme is the bean component of the Grain Legume Improvement Programme of the Centre for Cooperation in Agricultural Research and Training (SACCAR), and is part of a network of interdependent regional projects managed by CIAT in Africa. This workshop was the first of its kind in Africa: it provided a precedent for southern regional collaborative planning of commodity research, and it also provided a fillip to research planning through a similar approach at the national level. At the time of the workshop, following a favourable mid-term evaluation of the project's first phase, the network seemed assured of donor support for a second phase probably of seven years' duration. It was against this setting that the workshop participants developed its plan of action, from which a project proposal was developed. In the event, such support was not forthcoming, necessitating drastic and urgent reorganisation including decentralisation of coordination across the region. These Proceedings should prove a valuable reference both to the newly decentralised coordination of the SADC Bean Network as well as to SACCAR, as the coordinating centre for southern Africa as a whole.

The activities of the bean research networks in Africa continue to be supported not only by CIDA but also by the Swiss Development Cooperation and the U.S. Agency for International Development. Further information on regional research activities on the common bean in the SADC region and in Africa generally is available from :

Regional Coordinator, SADC Bean Network, P.O.Box 2704, Arusha, Tanzania.

Germplasm Coordinator, SADC Bean Network, Chitedze Research Station, P.O. Box 158, Lilongwe, Malawi.

, 7 ,

111.04

Coordinateur Régional, Réseau pour l'Amélioration du Haricot (*Phaseolae*) dans la région de l'Afrique Centrale (RESAPAC), c/o P.O. Box 2704, Arusha, Tanzania.

Coordinator, Eastern Africa Bean Research Network, P.O.Box 6247, Kampala, Uganda.

Pan-Africa Coordinator, CIAT, P.O. Box 23294, Dar es Salaam, Tanzania.

i

PUBLICATIONS OF THE NETWORK ON BEAN RESEARCH IN AFRICA

Workshop Series

No. 1.	Bean Fly Workshop, Arusha, Tanzania, 16-20 November 1986.
No. 2.	Bean Research in Eastern Africa, Mukono, Uganda, 22-25 June 1986.
No. 3.	Soil Fertility Research for Bean Cropping Systems in Africa, Addis Ababa, Ethiopia, 5-9 September 1988.
No. 4.	Bean Varietal Improvement in Africa, Maseru, Lesotho, 30 January-2 February 1989.
No. 5.	Troisieme Seminaire Regional sur L'Amelioration du Haricot dans la Region des Grands Lacs, Kigali, Rwanda, 18-21 Novembre 1987.
No. 6.	First SADCC Regional Bean Research Workshop, Mbabane, Swaziland, 4-7 October 1989.
No. 7.	Second Workshop on Bean Research in Eastern Africa, Nairobi, 5-8 March 1990.
Nc. 8.	Atelier sur la Fixation Biologique d'Azote du Haricot en Afrique, Rubona, Rwanda, 27-29 October 1988.
No. 9.	Quatrieme Seminaire Regional sur L'Amelioration du Haricot dans la Region des Grands Lacs, Bukavu, Zaire, 21-25 Novembre 1988.
No. 10.	National Research Planning for Bean Production in Uganda, Kampala, Uganda, 28 January-1 February 1991.
No. 11.	First Meeting of the Pan-African Working Group on Bean Entomology, Nairobi, Kenya, 6-9 August, 1989.
No. 12.	African Bean Research Workshop, Morogoro, Tanzania, 17-22 September, 1990.
No. 13.	Virus Diseases of Beans and Cowpea in Africa, Kampala, Uganda, January 17-21, 1990
No. 14.	First Meeting of the SADCC/CIAT Working Group on Drought in Beans, Harare, Zimbabwe, May 9-11, 1988.
No. 15.	First Pan-African Working Grop Meeting on Anthracnose of Beans, Ambo, Ethiopia, February 17-23, 1991.
No. 16.	Cinquieme Seminaire Regional sur l'Amelioration du Haricot dans la Region des Grands Lacs, Bujumbura, Burundi, 13-18 Novembre, 1989.
No. 17.	Sixieme Seminaire Regional sur l'Amelioration du Haricot dans la Region des Grands lacs, 21-25 Janvier 1991.
No. 18.	Conference sur le Lancement des Varietes, la Production et la Distribution de Semaines de Haricot dans la Region des Grands Lacs, Goma, Zaire, 2-4 Novembre 1989.
No. 19.	Recommendations of Working Groups on Cropping Systems and Soil Fertility Research for Bean Production Systems, Nairobi, Kenya, 12-14 February 1990.
No. 20.	First African Bean Pathology Workshop, Kigali, Rwanda, 14-16 November, 1987.

- No. 21. Soil Fertility Research for Maize and Bean Production Systems of the Eastern Africa Highlands - Proceedings of a Working Group Meeting, Thika, Kenya, 1-4 September 1992.
- No. 22. Atelier sur les Strategies de Selection Varietale dans la Region des Grands Lacs, Kigali, Rwanda, 17-20 Janvier 1991.
- No. 23. Pan-African Pathology Working Group Meeting, Thika, Kenya, 26-30 May 1992.
- No. 24. Bean Research Planning in Tanzania: Uyole Research Centre, 18-24 May 1992.
- No. 25. Second Meeting of the Pan-African Working Group on Bean Entomology, Harare, 19-22 September 1993.
- No. 26. Bean Improvement for Low Fertility Soils in Africa: Proceedings of a Working Group Meeting, Kampala, Uganda, 23-26 May 1994.

à

* ****

- No. 27. Third SADC/CIAT Bean Research Workshop, Mbabane, Swaziland, 5-7 October 1992.
- No. 28. Third Multidisciplinary Workshop on Bean Research in Eastern Africa, Thika, Kenya, 19-22. April 1993.
- No. 29. SADC Working Group Meeting of Bean Breeders, Lilongwe, Malawi, 26-29 September 1994.

Occasional Publications Series

No. 1.	Agromyzid Pests of Tropical Food Legumes: a Bibliography.
No. 2.	CIAT Training in Africa.
No. 3A.	First African Bean Yield and Adaptation Nursery (AFBYAN I): Part I. Performance in Individual Environments.
No. 3B.	First African Bean Yield and Adaptation Nursery (AFBYAN I): Part II. Performance across Environments.
No. 4.	Assessment of Yield Loss caused by Biotic Stress on Beans in Africa.
No. 5.	Interpretation of Foliar Nutrient Analysis in Bean - the Diagnosis and Recommendation Integrated System.
No. 6.	The Banana-Bean Intercropping System in Kagera Region of Tanzania - Results of a Diagnostic Survey.
No. 7.	Bean Stem Maggot Research Methods: A Training Course at Bujumbura, Burundi, 1-8 November, 1991.
No. 8.	On-Farm Storage Losses to Bean Bruchids, and Farmers' Control Strategies: A Travelling Workshop in Eastern and Southern Africa.
No. 9.	A Training Manual for Bean Research.
No. 10.	Bean Germplasm Conservation based on Seed Drying with Silica Gel and Low Moisture Storage.
No. 11.	Bean Production Environments in Africa: Characteristics and Constraints

No.	12.	Intensifying Production among Smallholder Farmers: The Impact of Improved Climbing Beans in Rwanda.
No.	13.	Analysis of Bean Seed Channels in the Great Lakes Region: South Kivu, Zaire, Southern Rwanda, and Select Bean-Growing Zones of Burundi.

No. 14. Second African Bean Yield and Adaptation Nursery (AFBYAN II).

Reprint Series

- No. 1. D. J. Allen, M. Dessert, P. Trutmann and J. Voss. Common beans in Africa and their constraints. P.9-31 in: H. F. Schwartz and M. A. Pastor-Corrales (eds.), Bean Production Problems in the Tropics, 2nd Ed. CIAT, Cali, Colombia.
- No. 2. A. K. Karel and A. Autrique. 1989. Insects and other pests in Africa. P.455-504 in: H. F. Schwartz and M. A. Pastor-Corrales (eds.), Bean Production Problems in the Tropics, 2nd Ed. CIAT, Cali, Colombia.
- No. 3. J. B. Smithson, O. T. Edje and K. E. Giller. 1993. Diagnosis and Correction of Soil Nutrient Problems of Common Bean (*Phaseolus vulgaris*) in the Usambara Mountains of Tanzania. 1993. J. Agric. Sci. 120: 233-240.
- No. 4.
 C. S. Wortmann, T. Sengooba and S. Kyamanywa. 1992. Banana and Bean Intercropping Research: Factors affecting Bean Yield and Land Use Efficiency. Expl. Agric. 28: 287-294; and
 C. S. Wortmann and T. Sengooba. 1993. The Banana-Bean Intercropping System - Bean Genotype x Cropping System Interactions. Field Crops Research 31: 19-25.
- No. 5. C. S. Wortmann. 1993. Contribution of Bean Morphological Characteristics to Weed Suppression. Agron. J. 85(4): 840-843.
- No. 6. L. Sperling and M. E. Loevinsohn. 1993. The Dynamics of Adoption: Distribution and Mortality of Bean Varieties among Small Farmers in Rwanda. Agric. Systems 41: 441-453.
- No. 7. M. S. Nahdy. 1994. Bean sieving, a possible control measure for the dried bean beetles, Acanthoscelides obtectus (Say)(Coleroptera: Bruchidae). J. Stored Prod. Res. 30 (1): 65-69; and An additional character for sexing the adults of the dried bean beetle Acanthoscelides obtectus (Say)(Coleroptera: Bruchidae). J. Stored Prod. Res. 30 (1): 61-63.
- No. 8. Wortmann, C.S., M. Isabirye and S. Musa. 1994. Crotalaria ochroleuca as a green manure crop in Uganda. African Crop Science J. 2(1):55-61.
- No. 9. L. Sperling, M. E. Loevinsohn and B. Ntabomvura. 1993. Rethinking the Farmer's Role in Plant Breeding: Local Bean Experts and On-station Selection in Rwanda. Expl. Agric. 29: 509-519.
- No. 10.
 K. E. Giller, F. Amijee, S. J. Brodrick, S. P. McGrath, C. Mushi, O. T. Edje and J. B. Smithson. 1992. Toxic concentrations of iron and manganese in leaves of *Phaseolus vulgaris* L. growing on freely-drained soils of pH 6.5 in Northern Tanzania. Communications in Soil Science and Plant Analysis, 23 (15&16), 1663-1669.

CONTENTS

Introduction
Problem identification 1
Ranking the problems 4
Identification of causes 5
Identification and evaluation of potential solutions 5
Research in progress, gaps, responsibilities and resources
Germplasm organization 6
Institutional strengthening 7
Technology transfer 8
Seed production
Sustainability of the bean network
Conclusion
Participants
Data generated

x 1

Į

-

Ner W

÷

INTRODUCTION

Objective : The purpose of the planning workshop was to provide a forum for discussion, in a fully participative and informal manner, whereby a framework for further development of the regional bean research and training network could be formulated. This laid the basis for planning the second phase of the SADC/CIAT Bean Project for Southern Africa.

Methodology : The workshop relied upon two fundamental tenets : that participation should be sufficiently diverse, to ensure that treatment of the topics under review remained both balanced and reasonably authoritative; and that participation should remain sufficiently <u>small</u>, to encourage an informal, discussive atmosphere. A logical framework, grounded in part upon the concepts embraced by "Project Planning by Objectives" (PPO of the German Technical Cooperation, see Scheidegger and Buruchara, 1992, <u>CIAT African Workshop Series No. 23</u>) and in part on the structure used in Tripp and Wooley, 1989 (in: <u>The Planning Stage of On-farm</u> Research : identifying Factors for Experimentation, CIMMYT/CIAT), employed the following six steps :

problem identification; ranking of problems in order of priority; identification of their causes; analysis of inter-relationships among problems and causes; identification of solutions; and an evaluation of those solutions.

Full use was made of flip-charts to visualize ideas expressed by participants during the 'brain-storming' sessions that took part in working groups that were interspersed by a series of plenary sessions. Participants (Appendix 1) were drawn as far as possible from each member country of the network, supplemented by specific national scientists to plug perceived qaps in scientific disciplines, as well as by representatives from extension and the research-extension interface. Invitees from external agencies (e.g. CIDA, as donor; CIAT, as executing agency) were present only as facilitors and resource persons, not as full participants in identifying or setting priorities among constraints nor in choosing strategies for their resolution.

PROBLEM IDENTIFICATION

A 'problem' was taken to mean a priority constraint to increased productivity of beans at the small scale farm level in southern Africa. National Coordinators from Angola, Malawi, Mozambique, Swaziland, Tanzania and Zambia presented lists of perceived constraints on a scale of 1-5 (Table 1).

A total of 44 constraints were identified, and an additional two were added later by the National Coordinator of Zimbabwe. These are shown in Table 2.

Scale	Criteria
1	Very important - Affects most farmers; appears in all seasons; causes severe losses.
2	Important - Affects many farmers; appears at least once in two seasons; causes severe losses.
3	Moderately important - Affects some farmers; appears occasionally; causes moderate losses.
4	Importance unclear - Insufficient information on frequency, distribution or severity.
5	Unimportant

********	•

Table 2.	Identification of	constraints by	country ¹

Constraint	AN	мо	MW	TZ	WD	ZA	No. of countries	Mean for region	ZW ²
Lack of seed	1	1	1	4	1	1	6	1.5	1
Lack of inputs	2	1					2	2.3	
Soil infertility	4	1		4	1		4	3.3	
Anthracnose	1		1	3		2	4	2.8	2
Angular leaf									
spot (ALS)	4	3	1	3	3 1	3	6	2.8	2
Rust	4		3	3	1	4	5	3.3	3
White mould				3			1	4.7	
Ascochyta blight	4	1		4		4	4	4.5	
Insect pests	4	1					2	4.8	
Irregular rain-									
falí (drought)	2	2	3			3	4	3.0	1
Soil acidity	4		2		1	2	4	3.2	1
Pricing policy	3		1	5			3	4.0	
Lack of improved									
cultivars	1	1	1		1	2	5	1.8	1
Insecurity		1					1	4.3	
Lack of									
infrastructure		1					1	4.3	
Halo blight			3	4			2	4.5	2
Web blight			3	4			2	4.5	
Common bacterial									
blight (CBB)			2	3	3	3	4	3.5	1
· · · · · · · · · · · · · · · · · · ·				<u></u>					

Table 1. Scoring scale used in setting priorities among constraints to bean production.

Constraint	AN	MO	MW	ΤZ	WD	ZA	No. of countries	Mean for region	ZW ²
Bean beetle									
(Ootheca)			2	4	2	2	4	3.3	
Bruchids			1	3	2		3	3.5	1
Aphids			3			2	2	4.3	3
Phosphorus									
deficiency			1				1	4.3	1
Sulphur									
deficiency			2				1	4.5	
Land shortage			1		3		2	4.0	
Water-logging			4				1	4.8	
High/low temp.			4	4			2	4.7	
Shortage of labo	ur		2			2	2	4.0	
Poor consumer									
acceptability			1	4			2	4.2	
Bean common									
mosaic (BCMV)				4		1	2	4.2	1
Floury leaf spot				•		-	•		-
(FLS)				3			1	4.7	
Low purchasing							4	7. * *	
power				1	1		2	4.7	
Lack of skills				4	-		1	4.8	
Low market deman	h			4			1	4.8	
Pod borers				-1			-	**0	
(Heliothis,									
(Maruca)					2		1	4.5	3
Low producer					×.		- L	4.0	5
acceptability					1		1	1 3	
Low plant					1		*	4.3	
population					4		•	4.0	
					1	~	1	4.3	
Bean scab						3	1	4.7	
Ineffective extension	2							<u> </u>	
	2	~					1	4.5	
Seed storage		2					1	4.5	
Bean stem		-	~	~					_
maggot		3		2		1	4	3.0	1
Rats as pests		3					1	4.7	
Pod sucking		_		-					
bugs		3		3			2	4.3	
Low nodulation		4	1		1		3	3.5	1
No promotion									
of crop		1					1	4.3	
Red spider mite								-	3
Root knot									
nematodes									2

WD = Swaziland; ZA = Zambia; ZW = Zimbabwe.² Data from Zimbabwe omitted from analysis.

,

RANKING THE PROBLEMS

The top 20 factors ('problems') were identified by calculating a regional mean (excluding the Zimbabwean scores), and these are summarized in Table 3. Among these 20 constraints, three are insect pests, five are diseases, and two fall directly in the province of plant breeding; together, these were grouped as biotic constraints. Of the remainder, six are concerned with soils, cropping systems and drought; two relate to technology transfer and two are policy issues.

Identified problem	Mean Score ¹	Rank	Category
Lack of seed	1.5	1	Technol. trans.
Lack of improved cultivars	1.8	2	Biotic (1)
Anthracnose	2.8	3	Biotic (2)
Angular leaf spot (ALS)	2.8	4	Biotic (3)
Bean stem maggot (Ophiomyia)	3.0	5	Biotic (4)
Drought	3.0	6	Abiotic (1)
Soil acidity	3.2	7	Abiotic (2)
Soil infertility	3.3	8	Abiotic (3)
Rust	3.3	9	Biotic (5)
Bean beetle (Ootheca)	3.3	10	Biotic (6)
Low nodulation	3.5	11	Abiotic (4)
Bruchids	3.5	12	Biotic (7)
Common bacterial blight			
(CBB)	3.5	13	Biotic (8)
Low purchasing power	3.7	14	Policy
Lack of inputs	3.8	15	Technol. trans.
Pricing policy	4.0	16	Policy
Land shortage	4.0	17	Abiotic (5)
Poor crop management	4.0	18	Abiotic (6)
Poor consumer			
acceptability	4.2	19	Biotic (9)
Bean common mosaic (BCMV)	4.2	20	Biotic (10)

Table 3. Setting regional priorities among constraints

¹ See Table 2.

IDENTIFICATION OF CAUSES OF THE PROBLEMS IDENTIFIED AND RELATIONS BETWEEN FACTORS

Working groups were convened to analyze the major biotic and abiotic constraints now prioritized. It was found that neither policy nor constraints relating to technology transfer (Table 3) were amenable to such analysis, so that they were treated separately later during the workshop. The 'biotic working group' drafted diagrams (Figures 1-9) to show perceived relationships between factors that contribute to each constraint identified. The working group concerned with abiotic contraints quickly found that 'soil infertility' was so complex (Figure 10) that it was best broken down into its components that were found to embrace also other identified components, such as soil acidity, low nodulation and poor crop management. Other abiotic problems are analyzed in Figures 11-12.

IDENTIFICATION OF POTENTIAL SOLUTIONS AND THEIR EVALUATION

During the course of analyzing relationships between factors in the previous exercise, critical points of leverage which might be potential solutions to each problem were inevitably identified The next step was to evaluate the potential (Figures 13-18). solutions identified, in terms of their expected output, the likelihood of research being successful, the feasibility of conducting that research in terms of the necessary resources and time span, and its expected adoption by and impact upon farmers. Priorities were set by calculating the mean of scores assigned each 'potential solution' for each of the above five parameters, and an assessment of the number of years necessary to overcome the given constraint. These steps and the results are shown in Tables 4-17. At this point, the working groups had summarized their main conclusions so that they could then be harmonized into an integrated set of research priorities, with an appropriate balance being given to biotic and abiotic constraints, and obstacles to effective technology transfer. In a plenary session that followed the 'brain-storming' of the working groups, the rapporteur of the 'biotic group' drew attention to the 10 constraints that had been focused upon. Themes that were found in common among many of the constraints were access to improved germplasm, screening methodology, resistance breeding, investigation of pathogenic variation and species complexes, developing cultural control methods, and pilot seed schemes (Table 18).

RESEARCH IN PROGRESS WITHIN AND OUTSIDE THE SADC REGION, THE IDENTIFICATION OF GAPS, ASSIGNING RESPONSIBILITIES AND HUMAN RESOURCES

The `biotic group' summarized its findings (Table 19) and drafted recommendations for assignment of research responsibility

for the identified gaps either to National Programmes (NP) or the Regional Programme (RP), or a combination of the two. Estimates of human resources are given as a percentage of time by scientific discipline of national programme staff. It was pointed out in discussion in the plenary session that Table 19 had omitted mention of biotechnology which was likely to have growing significance to the network, to whom results would be available through CIAT.

The 'abiotic group' approached the task somewhat differently, by dividing high priority research topics into those of high feasibility, short-term research, those of expected medium duration, and those necessitating long-term commitment, to be tackled by national agricultural research systems (NARS), by the regional network, or by both (Table 20). It was noted that opportunities for developing ties with other networks, particularly in multiple cropping research, should be explored.

In examining the recommendations together, it was observed that there was a larger increase in new regional collaborative research sub-projects on abiotic constraints than on biotic ones. This was felt a fully justifiable shift, reflecting a growing knowledge, for instance in the identification of 'hot spots' for screening against specific edaphic stresses. It was not a shift away from plant breeding because various abiotic constraints also have potential solutions through breeding.

GERMPLASM ORGANIZATION

A working group was convened to consider the organizational aspects of Phaseolus germplasm. It was agreed that priorities for further local collection need to be set, noting the SADC/IBPGR Workshop held in Lusaka in September, 1986 on this subject. Support should be sought from IBPGR and from the SADC Regional Gene Bank (SRGB), and the Regional Programme's continued assistance in medium-term storage would the development of be required. Exchanges of national collections within the region may need assistance from the regional network, especially in funding seed The SRGB is likely to be able to facilitate multiplication. exchanges within the region in future, and regional collections should be shared also with CIAT, so as to facilitate crosses with African landraces when required. The Regional Bean Breeder was seen to have an important role in guiding introductions from outside the region, as well as in the compilation of a regional catalogue of collections held in the SADC region. The group ratified the tentative zonation of eastern and southern Africa as had emanated from the bean breeders workshop in Maseru in January 1989 (CIAT African Workshop Series, No. 4), noting that neither the nor Central African Zonal Bean Yield Nursery/Trial the SAZBYN/SAZBYT had yet been initiated. This was an urgent task of Malawi-based regional breeder. The AFBYAN was strongly the supported, but it was deemed appropriate that consideration be given to criteria for subdivision of entries in future sets,

perhaps on the bases of plant habit or seed size, at least until more was known about ecological adaptation of genotypes.

INSTITUTIONAL STRENGTHENING

The key issues that were identified by a working group on training were :

- Training emphasis should reflect current needs (i)
- (ii)Achieve a balance between training of technicians and graduate scientists
- (iii) balance between scientific Aim also at а disciplines
- (iv)
- The future of workshops The future of monitoring tours (V)
- (vi)Undergraduate (BSc) versus post-graduate (MSc and degree opportunities, within or outside the PhD) region.

The main points that emerged were the following : In view of current needs identified, training emphases should focus on research methods and production and extension, including bean production methods, extension-farmer-researcher linkages, and technology transfer. Various subjects are not commodity specific, so that collaboration with other centres in running training courses on the following should be explored : weed management, statistical packages for agricultural research (e.g. MSTAT), agroclimatology, soil science, economics and laboratory methods.

With respect to balance between technician and graduate courses, it was agreed that the current trend be continued, with graduate training continuing at least until 1995 (Figure 19).

Targeting of training at specific disciplines should be adjusted to initiate training of trainers, first to identify needs, then to formulate its organization, coordination and use of visual aids, directed at the emphases given above.

workshops, it was felt that With regard to future multidisciplinary workshops should include extensionists. Discipline-specific working group meetings should be convened more frequently. Monitoring tours should be redesigned as travelling workshops, each focused on regional sub-projects in progress, and each having a plan and budget, and a report with recommendations and an evaluation.

It was agreed that opportunities at the undergraduate level should be sought, especially for Angola, Lesotho, Mozambique, Namibia and Swaziland, using universities within the region. It was noted that lusophone trainees, in particular, were at a comparative disadvantage, so that not all scholarships should be tied to local universities. Opportunities for women should continue, and all recipients of academic scholarships should be bonded to return to national grain legume programmes, to curtail wastage.

In Phase II, postgraduate opportunities should emphasize MSc degrees. PhD opportunities should involve field research conducted in the region, and the topic of research should lie within the framework of the network's research agenda.

All academic scholarships should be administered by a Scholarship Committee.

TECHNOLOGY TRANSFER

The working group that considered technology transfer identified 22 key points in regard to a discussion of farmer participation; these were :

- (i) Cannot involve all farmers
- (ii) The concept of "contact farmers" might prove useful
- (iii) What farmer selection criteria should be used ?
- (iv) Farmer clubs (e.g. in Malawi) might have value as pressure groups
- (v) A system of continuous contact with farmers is needed
- (vi) Links with extension indispensable
- (vii) Need to embrace a wide range of specialists, in planning, extension and administration
- (viii) The earlier technology is taken to farmers the better
- (ix) Technology needs to be able to spread immediately among farmers : the concept of the "multiplier effect" is relevant
- But adoption depends on the appropriateness of technology
- (xi) Farmers need to be convinced personally of the benefit of adopting a given technology
- (xii) Researchers must review technology and
- (xiii) Researchers must discuss technology with extensionists who will then provide feedback,
- (xiv) But extensionists must also take the initiative,
- (xv) Noting that budgets limit collaborative activities.
- (xvi) Researchers need to understand the farming
- system and the constraints facing the farmer.
- (xvii) Too often plant breeders are concerned with the number of cultivars they release, not their rate of adoption.
- (xviii)Useful to explore opportunities for short-term
- solutions to problems, if shown to be economic
- (xix) But consider prices of produce, and
- (xx) The degree of commercialization of its production.

- (xxi) Strengthening of inter-institutional linkages is vital, including collaboration between a commodity team, the farming systems/adaptive research planning team, extension and non-government organizations.
- (xxii) Publications, including extension pamphlets, are important.

The Regional Programme was considered to be able to facilitate more effective technology transfer, firstly through training of both researchers and extensionists, preferably together. Secondly, the Steering Committee, and the regional network in general, was seen to play a key role in information exchange on adoption of technology, in developing methods for collaborative surveys, and in catalyzing pilot seed schemes.

Seed production

Seed production was addressed by the working group first by considering case studies with beans from various SADC countries.

The Malawi case. After 10 years, six bean cultivars were released and seed given to the private seed company to multiply. After a further two years, the company lost interest in beans. Extensionists then identified small-holder farmers who produced their own seed, to develop an "action scheme", first with groundnuts, now being extended to beans. Bean seed is inspected by the seed technology unit before it is sent to key bean producing areas, like the Mzuzu Agricultural Development Division.

Ę

The Mozambique case. The national seed company, SEMOC, which is supported by the Swedish Company Swalov and by government, produced bean seed for the first time in 1990, seen as an urgent objective of SEMOC.

The Swaziland case. The national seed multiplication company, initiated by CIDA in 1979 and now supported by FAO, focuses on maize. The company is awaiting the release of new bean cultivars, and short cuts to such releases are being sought.

The Tanzania case. In Tanzania, there are national committees for both seed release and seed production. The latter, in conjunction with the Tanzania Seed Company, identify demand and set production, but it is not an effective system, at least for beans. In 1989, it was agreed that bean farmers, and perhaps other agencies, should take responsibility for production, but it is unclear how to proceed, although pilot seed schemes recently initiated, notably in Lushoto, Tanga Region, show promise. Perhaps this is a role for the Regional Programme and Network.

The Zambia case. CIDA support to the Zambia Seed Company,

9

tied up with the predominant bean production system, meant that seed became too expensive. The system, which had been modelled on Malawi's, differed only in that the funding involved the seed company too. A dissociation from the seed company is now under consideration.

The Regional Programme's Role. There seem two possible ways:

- (i) Review case studies presented at a workshop, focusing on qualitative data, or
- (ii) To conduct a more detailed study to collect more quantitative, comparable data, using standardized methods of collecting samples for assessment, then running adoption studies afterwards. Points to be considered would include : the amount and sources of seed; opportunities for regional trade; opportunities for linking into training courses (e.g. on FAO seed schemes).

A question was raised as to how best to address emergency needs of several tons of seed in bulk, of appropriate cultivars, noting that it is usual that aid deliveries are of ill-adapted or unacceptable cultivars. It was recognized that the AFBYAN was potentially useful in guiding varietal choice, but no firm conclusion was reached on how to respond to such a situation, as currently prevails in Mozambique.

SUSTAINABILITY OF THE BEAN NETWORK

- This working group considered two fundamental questions :
- (i) What should be in place at the end of a seven year Phase II so as to ensure that the bean network can continue?
- (ii) What action needs to be taken during Phase II to plan for that?

The main points agreed upon to answer the first question were the following:

- (i) The minimum that should remain in place are : the Steering Committee, mechanisms for continued information exchange including workshops, regional exchanges of germplasm including regional nurseries and trials, and collaborative research sub-projects in selected topics.
- (ii) Sub-project leaders would be responsible for seeking small grants, coordinated by the Steering Committee, and should assume full responsibility for regional activities

on the topic.

(iii) A network coordinator should remain in place. Options include the recruitment of a NARS scientist on a part-time basis, with or without rotation; a full-time scientist funded through SACCAR; or a Pan African Coordinator, under a broader umbrella (e.g. PTA).

Action to be taken during the next seven years should include the following:

- (i) Plan to complete most training for most countries.
- (ii) Sensitize governments to the consequences of lost human resources (+ SACCAR)
- (iii) Assess all equipment needs now.
- (iv) Develop and document successful collaborative research sub-projects, including an economic evaluation of benefits to individual countries.
- (v) Develop the role of sub-project leaders, taking primary responsibility for collaboration around the research topic, including regional nurseries, training courses and travelling workshops.
- (vi) Plan for an operational review at mid-term during Phase II.
- (vii) Sensitize governments to the economic importance of beans through conducting joint studies (NARS/SACCAR/CIAT).
- (viii) Draw up national research action plans, to ensure that the limited funds available to NARS are used effectively, catalyzed by the Regional Programme if necessary.
 (ix) Ensure that such national plans include emphasis on
 - (ix) Ensure that such national plans include emphasis on research-extension liaison, and that governments increase commitment to support operation and maintenance.

CONCLUSION

Following presentations by each of the working groups, the consensus of opinion expressed by delegates was that the workshop had been an excellent exercise, and a truly participative one. It was important to set research priorities identify gaps, and it is important that the participants and started had to look at future without а donors. is a major concern, and it is fully appropriate Sustainability begin addressing Greater publicity of the to this now. regional network seems warranted so as to make policy makers more aware of the potential sustainability of a decentralized model such as a regional network, as well as its increased economic efficiency, through collaborative research. Above all, sustainability seems most likely to be assured if the network pays extra attention to making impact.

11

POTENTIAL SOLUTIONS	; EXPECTED OUTPUT		;	*		•	PRIORITY RANK ¹	TIMING
	4 4 6 6		RESOURCES		•	 (1+3) 	ą ą į	ę ę ł ł
Human Resource development	Stronger breeding programmes	; ; ; ; ;	2	3	;	; I ; I ;	1.4	: ; ; ;
Germplasm access	Accelerated development of improved cultivars	; 1 ;	2 4	3) } } }	; ; 1 ;	 1.4 	7
Strengthen extension : farmer : research linkages	Well targeted cultivars	; ; 2 ;	; ; 3 ;	; ; ; ; ;	; 1 ; 1	;	; 2.0	1 1
Improve seed availability	Better access to seed	; Z	· 2 .	;	; 1 ; 1	;	1.8	; 7 ; 7
Strengthen breeder-seed producer links	Improved seed quality	; 1 ; 1	2		 N/A	; ; ; ;	1.4	
• •	Availability of good quality seed	 2 	2	3	; ; ;	 1 	2.0	7
Bruchid Control	Decreased losses	; ; ; ;	; 2	3 	1	{ 1 1	1.8	7

Table 4. POTENTIAL SOLUTIONS TO THE LACK OF IMPROVED CULTIVARS (Constraint No. 2)

 ${\bf 1}$ Mean of scores of the five assessment criteria shown in preceding columns.

Table 5. POTENTIAL SOLUTION TO ANTHRACNOSE AND ANGULAR LEAF SPOT (Constraints No.3 and 4).

POTENTIAL SOLUTIONS	EXPECTED OUTPUT	<pre>{LIKELI-} FEASIBILITY { HOOD OF;</pre>			FARMER	•	•	TIMING
) J		RESOURCES			: !		((183) 4
			(1-3) ;		: (1-3)	;(1-3) !	1 1	! !
Access to germplasm	Develop resistant		2	2	: : 1	: :		
	cultivars	; [1] ;	(2)	(3)	; (1)	(1)	; (1.6)	; (7)
Improve research	Improved screening		2	1	: : N/A	; ; ; ;	: : : 1.2	1
resources	, militaan ortourud	\ (1) !	(2)	(1)	;	• –	; (1.2)	; (3)
	, , ,	e i E i	2	2	 N/A	1	: 1.2	1 5
Improve research methods	; improved screening	1 ; (1)	(2)	(3)	! (N/A)		(1.6)	; 3 (7)
	4		;		;=== * *******	;	;**** } ;	¥ *
Integrated disease Management	; Reduced losses ;	2 (2)	1 (1)	3 (3)	1 1	; 2 ; (2)	{ 1.8 ; {1.8}	; 7 (7)
		;;		******	;	;	;	;
	! Reduced losses !	2 : (2) ;	1 (1)	1 (1)	1 ; (1)	; 2 ; (2)	1.6 (1.4)	: 3 ; (3)
	1	· · · · · · · · · · · · · · · · · · ·		*****	;	;*********************************	;	: : : :
+	: Improved under ; standing leading to	; 1 ; ; (1) ;	3 (3)	3 (3)	: N/A : (N/A)	2 (3)	; 1.8 ; (2.0)	7 1 (7)
	! stabilized resistance	2 1	:	t	1) X	:	1

Table 6. POTENTIAL SOLUTIONS FOR BEAN STEM MAGGOT (Constraint No. 5).

POTENTIAL SOLUTIONS		LIKELI-			FARMER			
		-	RESOURCES			1	RANK	(YRS)
,		(1-3)	(1-3)	(1-3)	•	; ;(1-3)	ξ 4 2	1
	Understanding species complex	•	;	; 3 ; 3	 NA	; ; ; ; ; ;	; 2.0	; ; ; 7 ;
Germplasm evaluation		* 1	;	1 Z	1	{	; ; ; ; ; ;	1 7
	Improved evaluation	; 2	; ; ; ; ;	· · · · · ·	· · ·	; ; 1 ;	2.0	 7
Ameliorate environmental stress	1PM	:	1 1 1 1 1 1 1	• · · · · · · · · · · · · · · · · · · ·	1 1 1	1 1 1 1 1	; 2.0	1 7
Biological control	IPM	; ; ; ; ;	,	,	;]	;	; ; ; 2.6	1 7
Cultural control	1PM	: 	2	3	2	2	; 2.4	1 7
Chemical control (seed dressing)	IPM	i	2	, 1	; ; ; ;		1 1 1 1 1	: ; ; ;

Table 7. POTENTIAL SOLUTIONS FOR DROUGHT (Constraint No. 6).

POTENTIAL SOLUTIONS	•		FEASIE			-		-
	·							1
		• • •	(1-3)					Í 1
Tolerant cultivars (cvs)	t 4	• • 1	, , , , , , , , , , , , , , , , , , ,		;	1	 1.4	; 5
	; Recommendations	; 1	; 2 ;	1	; 3	1 1	1.6	; 4
dinimum tillage	Recommendations	2	; 2 ;	2	2	: 1	1.8	; 5
Folerant cultivars to	New cultivars for early planting	; ; ; 2	· · · · · · · · · · · · · · · · · · ·		1	* * 1	: : : 1.4	 4
Afforestation	Policy	N/A	N/A	N/A	N/A	N/A	N/A	1 N/A
	Agron. recommendations	; 2	; 2 ;	2	3	1 2	2.2	9
Organic manure	; FYM/Green manure, crop residues	I I		t T	1	1	: 1.8	; ; 6

15

Table 8. POTENTIAL SOLUTIONS FOR SOIL ACIDITY (Constraint No. 7).

POTENTIAL BOLUTIONS	EXPECTED OUTPUT	LIKELI-	LIKELI-: FEASIBILITY			IMPACT	PRIORITY	TIMING
	6 }	HOOD OF	;	********	ADOPTION		RANK	(YRS)
1		•	RESOURCES		•			¥
***			(1-3)					: !
		1			t i i i i i i i i i i i i i i i i i i i	+		i
Liming	Recommendations	2	; 2	1	; 3	2	2.0	4
\$\$1 \$11 \$11 \$11 \$25 \$16 \$1 \$10 \$10 \$10 \$10 \$10 \$10 \$10 \$10 \$10		: {========			i -+++	******		
Rock phosphate	Recommendations	2	1	1	÷ 2	2	1.6	5
Tolerant cultivars to	~~************************************				{	[**		!
	New cultivars	i	1	1	; ; 1	2	1.2	4
***	******	i				******		*****
Toxicities					8 6		•	 (
Tolerant cultivars to Fe	New cultivars		3	_		2	2.4	7
Tolerant cultivars to Mn	Tolerant cultivars	2	1 2	2	: 1	• •		
Tolerant cultivars to Al		•	•		,	, ,	1	

Table 9. POTENTIAL SOLUTIONS FOR SOIL INFERTILITY AND LOW NODULATION (NUTRIENT CONTENT) (Constraints No. 8 and 11).

.

POTENTIAL SOLUTIONS	EXPECTED OUTPUT	LIKELI-		BILITY	-		PRIORITY	
	h 3		~~			H.	RANK	(YRS)
	ê 2	,	RESOURCES		*		* 1	:
	* *	; (1-3)	(1-3)	{ { { { { } } - 3 } }	(1-3)	;{[-3]	•	i •
Fertilization	Non acidifying inorg			,	:	: :		,====== !
	fertilizer	. 1	1	: 1	: 2	: 1	1.2	. 4
	! Recommendations	-	_	• _	: -	: -	1	
******	, {,,,,,,,,,,,,,,,,,,,,,,,,,,,,,,,,,,,			= =	;====================================		}-~~www.	
Organic manuring	f FYM/green manure	• •	;	I I	;	¥ ¥	ł	ţ
	Recommendations	5	Z	2	; 2	1	1.8	6
**************************************	, , ,		 _ ~ ~ • • • • • • • • • • • • • • • • •	;	*****		*	;
Deep-rooted crops	Cropping systems	ŧ	}	, A	:	: :	:	:
+ trees	; Recommendations	2	2	2	: 2	1	2.0	10
****	***************************************	1			********			!
•	Cultivars + strains -	·	:	ŧ	;	1 3	:	i t
Fixation) inoculation methods	2	; 2	; 1	: 1	{ 2	1.6	5
*****	*	• • • • • • •	;	;	· ; * · · · · · · · · · · · · · · · · ·	· ; · · · · · · · · · · · · · · · · · ·		: 10
Agroforestry	; Cropping systems : Recommendations	; 2	2	; 2	1 2	; 1	; 2.0	1 10
	Recommendations		· · · · · · · · · · · · · · · · · · ·	• •	·	, ,	: !	۰ ۰ ـ ـ ـ ـ ـ ـ ـ ـ ـ ـ ـ
Land and crop husbandary	•))	•	,	,	4	}	•
andere germen met of a semicorderer a	: Recommendations for	1	: 2	: 2	2	: 1	1.6	! 5
	erosion	1 -		· —	· -	-	1	1 -
有象簧袋里在麻麻和鱼袋子与有辣麻和有个子子在个时间	,	•	, {	{	, , ,	;	;========	
Mulching	; Agronomic	1	2	2	2	1	1.6	5
	Recommendations	2 3	# 1	2 7	*	ţ	:	3 4
288. 284. am apa apa apa apa 286. 286. 286. 287. 297. 297. 298. 298. 207. am apa apa apa apa apa am am hail			1 	; 	, ;	• } • • • • • •	*	
Cultivars tolerant to	! New cultivars	1	í I	1	i I	ţ	I I	h H
low P	3	1 2	2	2	1	; 2	; 1.8	; 6

Table 10. POTENTIAL SOLUTIONS FOR RUST (Constraint No. 9).

POTENTIAL SOLUTIONS		LIKELI-: FEASIBILITY : (HOOD OF:;					PRIORITY RANK	•	
			RESOURCES (1-3)			(1	:	•	
			: (1-0) ; 				-	: ;	
	Develop resistant Cultivars	1		1	; 1 ;	, 2 	, 1.2 ,	; ; 3 ;	
	Improved screening	1		1	 ; N/A 	2	1.0	; ; ; ; ;	
Improve research methods	,	1	;	2	N/A	2	;======== ; ; ; ;	;	
Integrated disease management	Reduced losses	2		3	1 } 1	2	1.8	; ; ;	
Study pathogenic variation	Improved under- standing leading to stabilized resistance	1 1	3 3	3	 N/A 	3	2.0	; ******* ; ; ;	

POTENTIAL SOLUTION	Ĭ	EXPECTED OUTPUT			IBILITY				TIMING
	;	99 W M M M W W W W W W W W W W W W W W W	SUCCESS	; TIME ; (1-3)	RESOURCES		(1-3)	↓ }	YEARS
Breed for Resistance	, 1 1 1 1	Resistant CVs	(} } 3	, , ,	3	1		2.4	• #
Breed for Folerance	, ; ;	Tolerant CVs	: 2	; ; ; ; ;	2	1	2	1.8	
Plant product	8	Low cost control methods	2	; ; <u>2</u> ;	1	2	2	: 1.8	5
Cultural Control		Agronomy Recommendations	; 2		2	3	2	; 2.0	; ; ; ;

Table 11. POTENTIAL SOLUTIONS FOR BEAN BEETLE (Ootheca) (Constraint No. 10).

Same serve

1

Table 12. POTENTIAL SOLUTIONS FOR BRUCHIDS (Constraint No. 12).

POTENTIAL SOLUTIONS	EXPLCTED OUTPUT	LIKELI-	: FEASI	BILITY	¦ FARMER	IMPACT	CT \ PRIORITY TIMING		
		(SUCCESS	REBOURCES (1-3)	(1-3)	(1-3)	; ; ; (1-3)		(YRS)	
Develop resistant/ adaptable cultivars	Resistant cultivars	1	1	2	: ; 1 ;	1	: 1.2	17	
Develop appropriate storage facilities	: : Low cost storage : facilities	; 1	; ; ;	; ; 1 }	2	2	1.4	5	
Study species	; ; Understand species ; complex	1	;	; ; ;	: : N/A :	; 2 ;	1.4	;	

POTENTIAL SOLUTIONS	EXPECTED OUTPUT	LIKELI-	FEASI	BILITY	; FARMER	IMPACT	PRIORITY	TIMING
		(SUCCESS)	RESOURCES	: TIME (1-3)	(1-3)	; ; ;{1-3)		(YRS)
Breed for resistance	Resistant cultivars	; 2	: : :	3	, , , ,	1	: 1.8 	;
Develop pilot seed production schemes) (Ciean seed	; 2	; t 2	} 2	1	: 1	: : : : :	; ; ; ; ;
Study nature of pathogenic variation	Understand pathogeni variation		€ \$ ≷	2	N/A	1 1 1 1 1 3	; ; ; ;	1 2 5 6 6 7

Line Broke

7 *

ĵ

ţ

Table 13. POTENTIAL SOLUTIONS FOR COMMON BACTERIAL BLIGHT (Constraint No. 13).

Table 14. POTENTIAL SOLUTIONS FOR LAND SHORTAGE (Constraint No. 17).

OTENTIAL SOLUTIONS	: EXPECTED OUTPUT	LIKEL1-	FEASI	SILITY	FARMER	impact	PRIORITY	TIMING
	1	HOOD OF		. 	ADOPTION	1 7	RANK	(YRS)
	4	SUCCESS RESOURCES TIME		1 4	1 1		:	
	2 1		(1-3)				:	1
********	• • • • • • • • • • • • • • • • • • •							
ta bula t		:			1	:	1	;
• •• -	Agron. recommendations				, , ,	1	;	:
Coffee/Tea	; for estates	1	-	1	: 2	! 1	1.2	4
Bananas	: Estate/small		,					
Dananab	,	: 1	: 1	1	· : 1	1 2	1.2	: ! 3
*****	· · · · · · · · · · · · · · · · · · ·				:	•		•
Sugarcane	Esta:es	1	1	1	2	; 2	: 1.4	4
*						;		
Rice	Small farmers	; 2	2	1	1 2	; 2	1.8	4
黄黄亲爱爱 医尿管囊 费 解释 法 名 月 雪 难 深 法 名 三 月 十		· • · · · · · · · · · · · · · · · · · ·	: :		; ; ~ ~ ~ ~ ~ ~ ~ ~ ~ ~ ~ ~	*	*	}
Tobacco	Estates/small	1	1 9	ł	:	1	!	1 ŧ
	farmers	: 2	2	1	1 1	1 2	1.6	: 4
	·		1				*******	•• •• »- * •
	Smali farmers	•		1	1 1	•	1.2	{ 3
		•	•		1	1		
Cassava	; Small farmers	. –		1.	; 1	; 2	1.2	; • •
. Agroforestry			,		,	, 	,	1 -
(Taungya) system	Sma (farmara	1	2	2	: 2	: 2	1,8	! 7
(1999) SASSES			 	. . 	· · ·	: • !		: · ·
Valley bottoms			τ 1			1	:	1
("Dimba")	Small farmers	2	3	z	2	1	2.0	! 5
f an ar mean is		• -	, .	· -		• -		· ·

POTENTIAL SOLUTIONS	EXPECTED OUTPUT	LIKELI-	FEASIE	SILITY	FARMER	IMPACT	PRIORITY	TIMING
	1	HOOD OF			ADOPTION	:	RANK	(YRS)
	ł	SUCCESS RESOURCES TIME		· · · · · · · · · · · · · · · · · · ·			:	
	1		(1-3)					:
		·:-:-;	; 		 !		; ,	¦ '
Research focused on	Adoptable	1 1	2	2	¦ 1	¦ 1	1.4	' { 4
farmers' problems	recommendations	1 1	:		:	1	1	1
	:	·::-:-:			! !	; !	: :	: :
FR/farmer participation	Quicker	; 1 ;	z ;	2	¦ 1	1	1.4	; 3
	acceptability	: :			1	1		;
	:	:; ;			{ {	:	; 	; !
Extension - research	; Better and more	2	1	2	; 3	; 1	1.8	6
nd farmer linkages	; relevant techn.	: :	: 1		:	:	ł	:
	transference	:	: :		;	:	1	:

Table 15. POTENTIAL SOLUTIONS FOR POOR CROP MANAGEMENT (Constraint No. 18).

POTENTIAL SOLUTIONS	; EXPECTED OUTPUT	HOOD OF			; FARMER IMPACT PRIORITY 1 - ADOPTION] ; RANK !		-	
		; (1-3)	(1-3)	(1-3)	; (1-3)			: : :
Establish consumer preferences	<pre>Setter targeted cultivars</pre>	1	; 1) 2 		1	; ; 1.2 ;	 4
collect and combine ermplasm	: Widen diversity	1	:	τ τ τ	l	í k	1 1.7	; ;

Table 16. POTENTIAL SOLUTIONS FOR POOR CONSUMER ACCEPTABILITY (Constraint No. 19).

Table 17. POTENTIAL SOLUTIONS FOR BCMV (Constraint	No.	20).	
--	------------	-----	------	--

POTENTIAL SOLUTIONS	EXPECTED OUTPUT	-	FEAS11		=		PRIORITY	
		SUCCESS	RESOURCES	TIME {1-3}	ŧ	2 1	£ 1	r
Identify wild hoats	<pre>: Elimination of : wild hosts</pre>	; 3	3	3	1 2	: 3 : 3	t 2.8	1 7) 1 7) 1
Breed for resistance	; ; ; Resistant cultivars	• -	2	2	;	: : :	: 1.4	; 5
identify vector control methods		-; ; 3 ;	3	3	; 2		2.6	x
Study strain variation	<pre>Understand pathogenic variation.</pre>		f	2	 N/A 	{	 1.4 	**************************************

Table 18. BIOTIC CONSTRAINTS : IDENTIFICATION OF COMMON THEMES AMONG POTENTIAL SOLUTIONS TO INDIVIDUAL CONSTRAINTS!

CONSTRAINT	ACCESS TO	ANT	ALS	BSM	RUST	OOTHECA	BRUCHIDS	CBB	CONSUMER	; BCM
(RANK)	IMPROVED	(3)	(4)	(5)	(9)	(10)	; (12)	(13)	ACCEPT-	(20)
1	CULTIVARS	1	÷ \$	1	:	:	} L	i i	ABILITY	1
 	(2)	 		: 1	1 (t 1	*		; (18)	: :
2		i t	•	h I	:	1	*		á X	*
IMPROVED		}	1	1						:
G'PLASM : ACCESS :		; 1.4	; 1.6	; 2.0 ;	; 1.2 ;	; ; ;	i {	;	1 1.7	i i
SCREENING		1 1.2	1.2	2.0	 1.0	}	1	4 4 6	1	*
METHODOLOGY		1	1				1 > >	1 1 1 1		1
***************************************		[;	; ;	2 2 2	;		- - - - - - - - - - - - - -	} ;
RESISTANCE BREEDING		3		, , ,	;	; 2.4 ;	; 1.2	1.8	4	; 1.4
PILOT SEED ;	1.8	: 1.6	; 1.4	;	, 		;	1.6	, , , , ,	; ; ; ?
SCHEMES		1 6 1	1 1 1		•	i i i	λ } 7	4 ¢ II I	} }	1
₩ ₩ ₩ ₩ ₩ ₩ ₩ ₩ ₩ ₩ ₩ ₩ ₩ ₩			*******		;; ; !	;	; ; ; ;	; {	·	:
DEVELOPING; CULTURAL ;		1.8	; 1.8	: 2.4	1.8	: 2.0	1	2	;	2.7
CONTROL ;		e) 1	, ,	•	, ,	•	र •	ч х	, ,
METHODS		•	•	;	, , ,	•		9 5 5 1	x 2 2 3	:
And Ann Alfo ann ann bain ban bain bain bain ann ann	∰ پېښ څخه کې د کې	;		;						; ;
UNDERSTAN-		1.8	2.0	2.0	2.0		; 1.4	1.8	i I	; 1.4 {
PATHOGENIC		*	*	2	1	1		A É	1 1	4 4
VARIATION/;		1 1	r 1	2	*	3 4	8	ź	;	*
SPECIES		;	;	2 1	\$ 1	;	3	e e	;	} ;
COMPLEXES !		;	1	;	1	;	4	1 1	1	:
1		•	•	•	1	,	.). · · · · · · · · · · · · · · · · · ·	4	1	1

¹Priority rank scores (see Tables 4,5,6,10,11,12,13,16 and 17)

Table 19. BIOTIC CONSTRAINTS: IDENTIFICATION OF WORK IN PROGRESS WITHIN AND OUTSIDE THE SADC REGION, GAPS IN RESEARCH, RESPONSIBILITIES AND RESOURCES.

i	Regional	Extra-regional	National	Academic	Links	t 1	\$ \$	3
ł	collaborative	links (Africa)	programme	Scholar-	outside	Gaps	; Assigned Responsibilities	: Human Resources
;	research	£ \$	activities	;ships	Africa	ť	\$ 2	:{% time/discipline/National
;	sub-projects	;	t	:	R b	:	4 #	: Programme)
;		¢	*	* *	¥	*	٤ * ــــــــــــــــــــــــــــــــــــ	
;	- Estab. importance	East Africa	;Tz. res.	\$; IBAT;	*	•	4 *
ant ;	 distribution. 	; sub-project	;screen,	1	ANT. diff-	Pathogenic variation.	;- Pan African	10.1 Pathologist
;	 Race prevelance 	¥ \$	Za screen	; -	;erentials	Breeding for ANT res;	- NP/RP : NP - ZA, MA. TZ, A	N:0.05 Brmeder
* 1	- Resist. Screening	GLR sub-project	(poor	*	2 2	:	: RP> Nurseries	:
;	- Cult. Control	; [PADN]	imethod-	1 1	*	Pilot seed scheme:	- NP/RP	(0.5 × 10 × 5.0
;	(mixtures)	* *	(clogy)	e e	:	Screening methods	- Sub-project	(0.5 X 10 = 0.5 Breeder
i t		* *	\$ E	e e	2	1	•	(0.5 X 10 = 0.5 Agronomist
;		1	1	1	:	l l	E 1	(0.2 X 10 + 2.0 Seeds speciali
:		:	1	1	;	1	:	(0.1 X 2 = 0.2 Pathologist
1		Į.	1	:	:	1	:	1
,		1	1	:	:	1	1	1
<u> </u>		*			BALSIT	- / }	· · · · · · · · · · · · · · · · · · ·	**************************************
ALS :	- Screening	' ¦GLR sub-project	' 'Te rec		CRISP/	Pathogenic variation.	- NP/RP	0.2 x 10 = 2.0 Pathologists
1	Malawian		screen	· ·	Bunda	Pilot seed scheme	- NP/RP	(0.1 X 10 * 1.0 Breeder
	gern.		(TALSN)	•	•	Breeding for ALS Res.		(0.02 X 10 = 0.2 Agronomist
	3#181	-	Za screen		,	Improv. screening	- Sub-project	10.05 X 10 = 0.5 Pathologist
:		•	.La screen	•	, erenciata	: methods		i an a to - or rechargier
		;	i	÷	i.	,	¢	1
:		;	*	•	i .	Cultural control	1 NP	
i			i .	•	¥	methods		i .
;		1		·	· ·		· · · · · · · · · · · · · · · · · · ·	
1						· · · · · · · · · · · · · · · · · · ·	n F	
RUST;			Screening	-		Rece mapping	1- NP/RP	10.1 X 10 = 1.0 Training
:			-Tz		;[18RN]	Inadequate screening	I = NP/BP	; pathologist
\$ 7			-Za	_		Cultural contol	- NP/RP	(0.02 X 10 * 0.2
t 1		[East Africa	- MW	f 1	erentials	methods	1	Agronomist
) 1		Regional Rust	;Cultivar	a 5	1		1	:
ł		[Nurs.]	isixtures.	1	:	l I	1	:
*		¥ f	* -Hw	ŧ *	:	8	e 4	:
		* *	.*	.†			*	
:		1	;	:	;	1	:	1
свв :	~	East Africa	Screening	Ph.D	VIB	Breeding for CBB	- NP/RP	10.1 X 10 = 1.0 Breader
:		sub-project	1	thesis	ł	resistance	:	:
		(EARCEEN)	}	(Uganda)	:	Pilot seed scheme	- NP/RP	e e
÷								
i •		•	;	1	;	Pathogenic variation	- SADCC sub-project	2 2

	rol-teboraties	links (Africa) (program	_	1	outsides	* ** ·	* Resigned Responsibilities	************************************
	「ないたちますます」、		44		Africe			[【笔、飞篇曲续沪绿名单会名的灵浪就会为"然后合"的合"广"就自己在中国。 21
				4			аналаан алаан алаан алаан алаасын алаа ——————————————————————————————————	
NCM.		. screening		•	(DDA)	Insufficient 6		
	ir Straft ident. Ir Sphid Vector		Å .	(zimbabwe): [Iacmaan] :	[Inchern]	iinadequata screaning	sw/an -	A TEALESING
	北京の市政府に主義		,					
1244	- Resistance for	East Africa	Bereening	0.47	AVROC/CIAT	Biological control	- #\$/IC3PE/23TA	· Academic scholaria
	breading	tuda-project		thesis		Species distribution	1 1	
		A marketance		[[Ethiopia]			97	
		- identifica-	= =			Few resistant sources	- 10 F	
		tion of rem.	ł	thesis			4¥/4¥ -	
	**	· · · · · · · · · · · · · · · · · · ·	[culture]	(sbragu)		Low levels of resistar!		
	••	Sereenstry :	centrol			; new	ан/ан -	
		anthodology	- 7=			Safe and cheap		
	***	ANTRA 2				linsecticides.	- XP	
COTHECA	***************************************		1		•	Breeding for tolerance	- 87/AP	
	**	**				indigenous plant		
	**	* 8	••			i products	LX 7	
	<i>pr</i> 4	••	** -			Culturel control		
			** •	~~ .		Blaiogicel control	VIII/IAIDI/AN -	
						Blotogy of species.	- #b/W# -	A Readesta #Sholetter A readesta #Sholetter A readesta
ARVCH168	3\$** #rid 7# .	Stert Africe	- Traditi-			apacing complex	- WP/RP	
	bishogy, scelegy	「キロな…なな」またた	i enel			Breeding for replat-	- XX -	
	a conserve that was a	**	1 1 1 1		/HESNODSIN	ange.		
	***		trast-		CIAT			
		* -			_	terrentes mithode	1 NY / N	
			197 197			Storace facilities		,
	: ** 3 K		- resist-					
	**	•••	Act at					
	et det - se		. 203.					
ACCESS TO		AFILYAN	-Germplann;	3 Ph.bs	724	Humen resource develop.		
1 MPROVED		2.005#3	collecter; in	, ka		Geruplaan access	4,11	
CULTIVAR	•	itriala.	•••	breeding 1	I SYAR	Extantion resurch :		
	~•	••	Erecting	A.X.		linkagen		
			verself on		CIAT Crosses	j'fillet seed achemen		**
			-1-1-			Seed storage		
			(BSRtrabut-					
			faprored			,		****
			material					• **•
	•••							**************************************
COMSUMER		; # this is	GM 125-844		CIAT	farmer perticipatory	→ hP/AD (Tealning)	
ACCEPTA-		Greet Nates	ANT LALA, MA			VRRACT		* 34
ALTITE		· Farmer marting - Continu	t · cratine				12 10 11	
		Batory remarch time	t time			Brasking the linkson		
		. (FPR)					1	
	.	*						

Table 20. ABIOTIC CONSTRAINTS : IDENTIFICATION OF HIGH PRIORITY RESEARCH AND ASSIGNMENT OF RESPONSIBILITY TO UNDERTAKE IT.

1. High priority and high feasibility (short-term research)

Research topic	Assigned responsibility
Fertilization in existing systems, including nutrient budget.	NARS/Network (ZW)
Cultivars tolerant to low soil pH	Network
Multiple cropping with tea/coffee	NARS
Multiple cropping with banana	NARS
Multiple cropping with wheat/barley	Network
Multiple cropping with cassava	NARS
Multiple cropping with sugar cane	NARS
Workshop on information exchange : training course : surveys and implementation of regional	RP
case studies	NARS
Focus on farmer problems	
Farmer participative research	
: training and implementation	NARS
Cultivars tolerant to drought	Network - NARS (continued)
Cultivars resistant to insect pests and diseases, for drought avoidance	

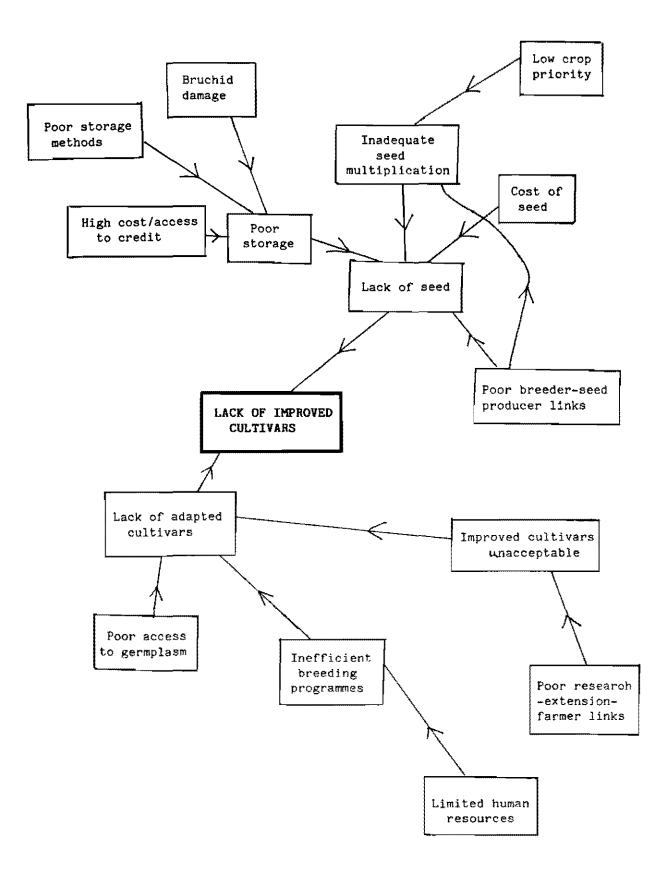
Table 20. (Continued).

2. High priority medium-term research

Research topic	Assigned responsibility
Organic manuring (nutrients, drought)	Network - NARS
Biological nitrogen fixation	Network - NARS (continued)
Land and crop husbandry	
Rock phosphate	Network - NARS (Tz)
Cultivars tolerant to low P	Network - NARS (Za, Tz)
Cultivars tolerant to high Mn	Network - NARS (Pan-African)
Cultivars tolerant to high Al	Network - NARS (Za)
Ridging techniques against drought	NARS
Minimum tillage (drought, soil erosion, labour)	
Multiple cropping with rice	NARS - Network (information exchange)
Multiple cropping with tobacco	
Agroforestry with Taungya system	NARS
Extension/Research/Farmer linkage	NARS - Network (case studies for workshop)

3. High priority long-term research

Research topic	Assigned responsibility
Deep-rooted crops and trees	Network/ICRAF
Exploiting valley bottoms ("dimbas")	Network/AVRDC



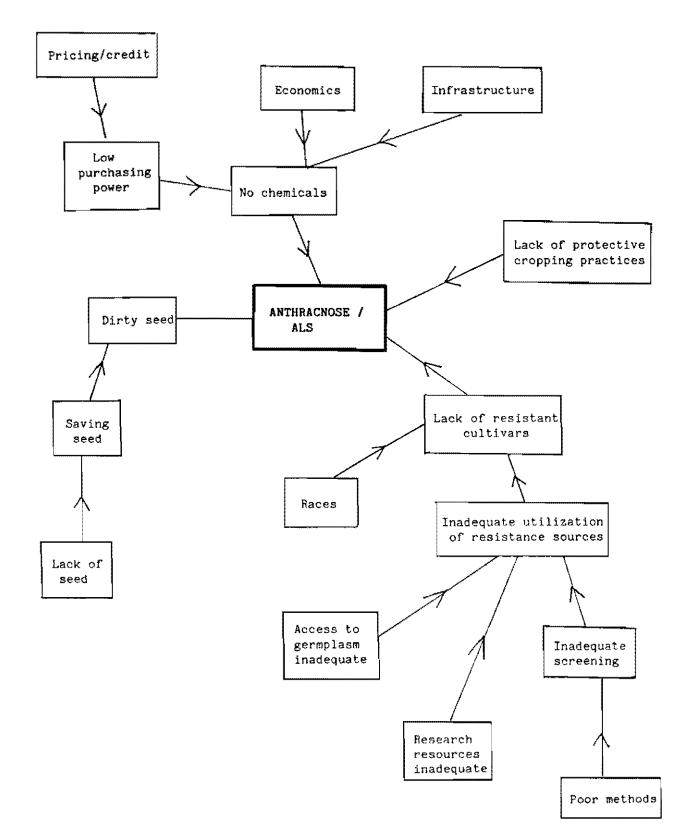
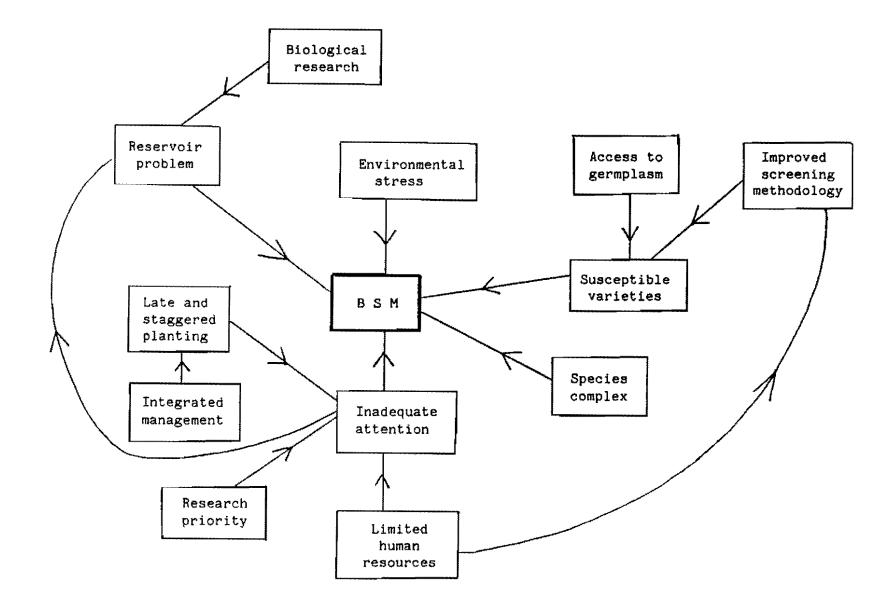


Fig. 2 Constraints Nos. 3 and 4 : ANTHRACNOSE AND ANGULAR LEAF SPOT



,

Fig. 3 Constraint No. 5 : BEAN STEM MAGGOT

ເມ ເມ

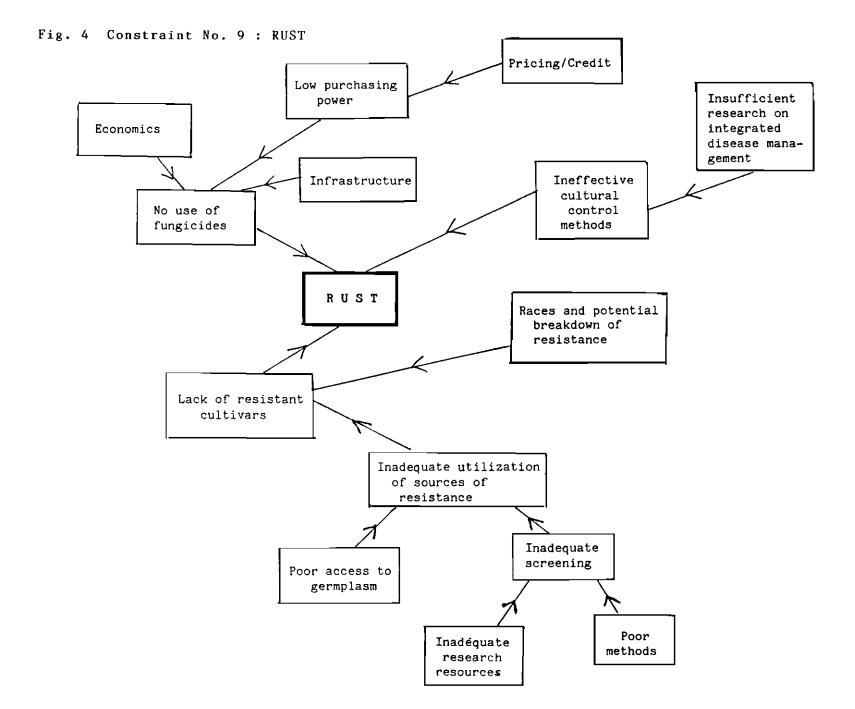
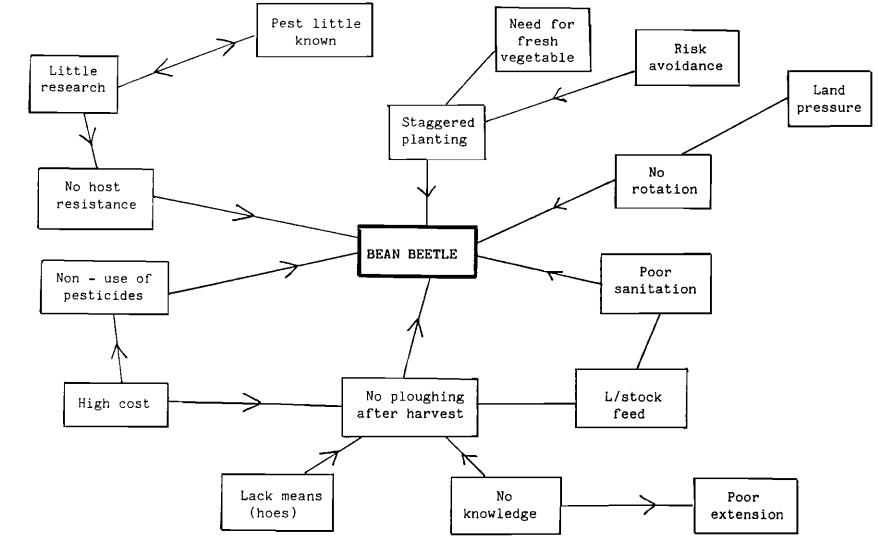
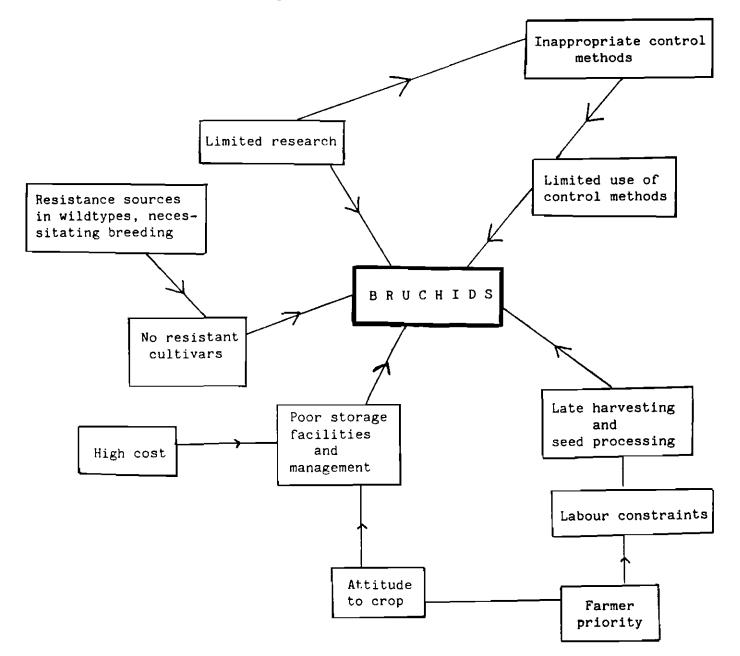
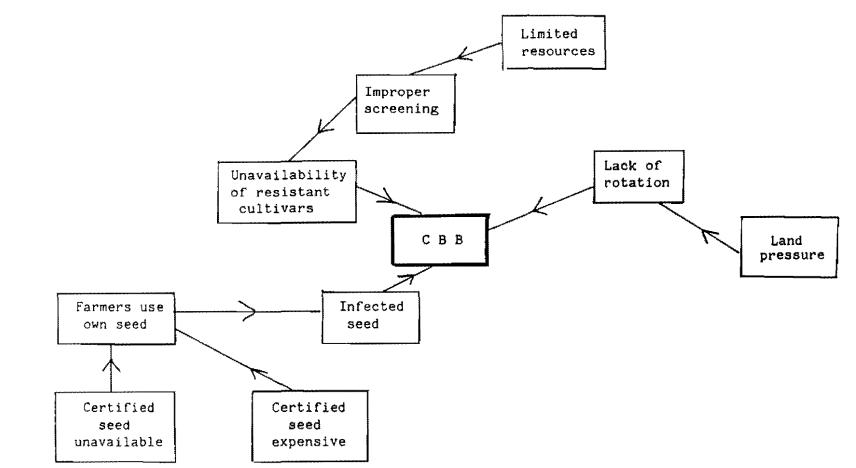


Fig. 5 Constraint No. 10 : BEAN BEETLE (Ootheca spp.)



ω σ Fig. 6 Constraint No. 12 : BRUCHIDS





14 1.004

3

-

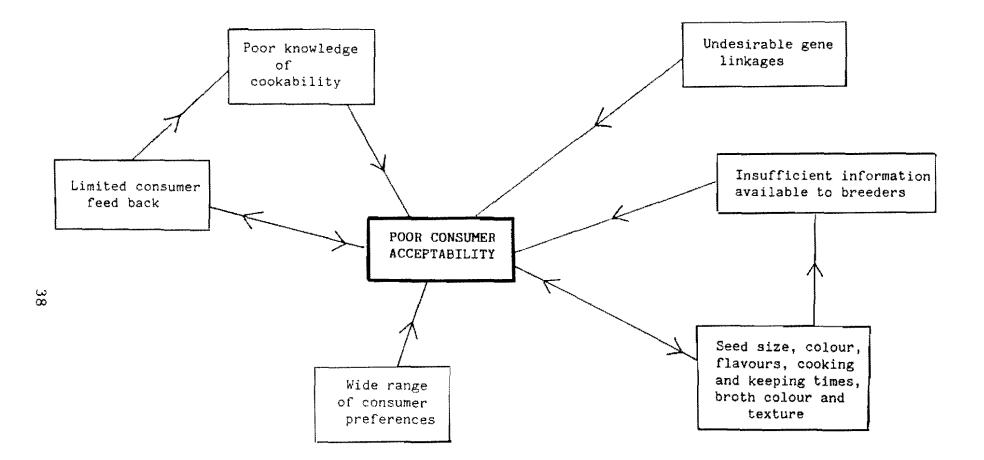
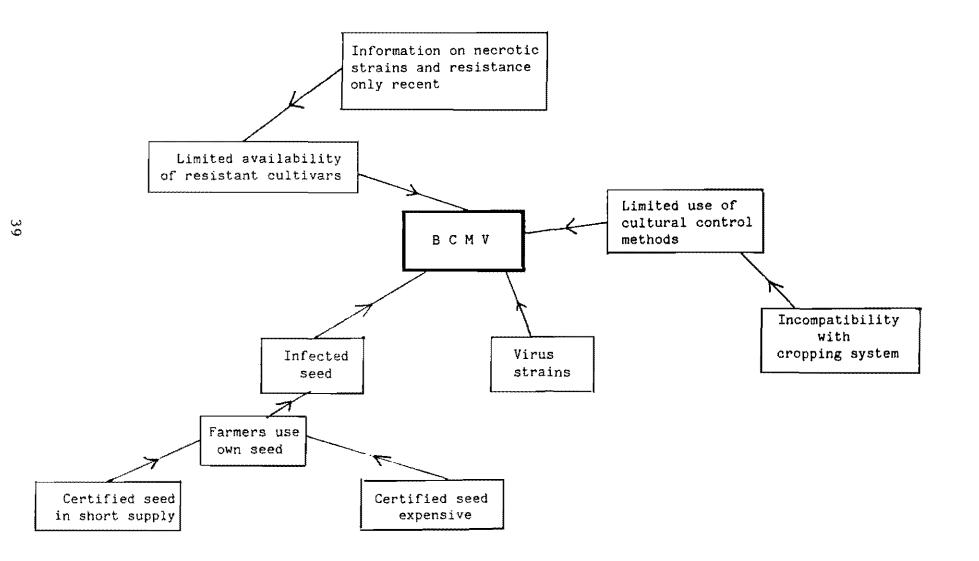


Fig. 8 Constraint No. 19 : POOR CONSUMER ACCEPTABILITY

Fig. 9 Constraint No.20 : B C M V



. . .

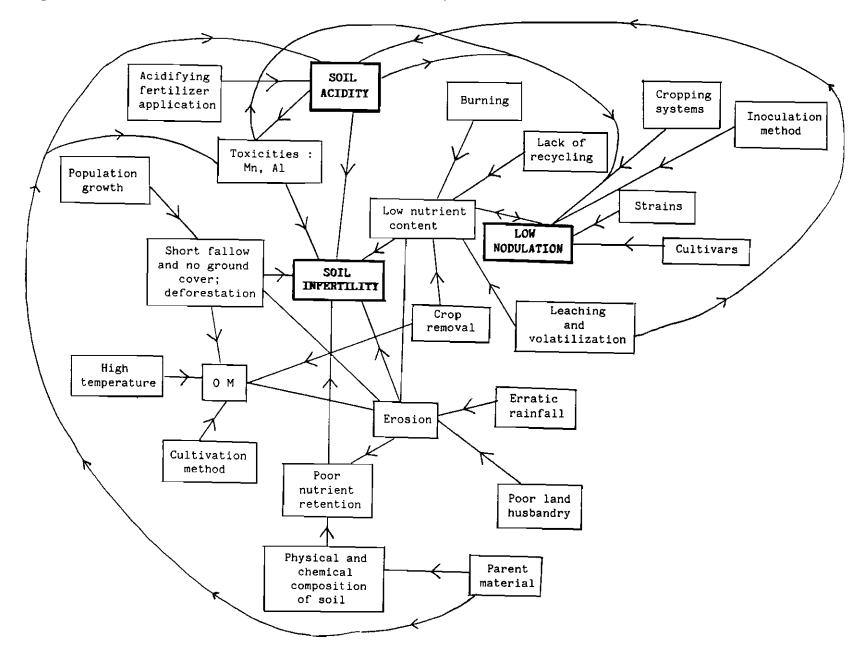


Fig. 10 Constraints Nos. 7, 8 and 11 : SOIL ACIDITY, SOIL INFERTILITY AND LOW NODULATION

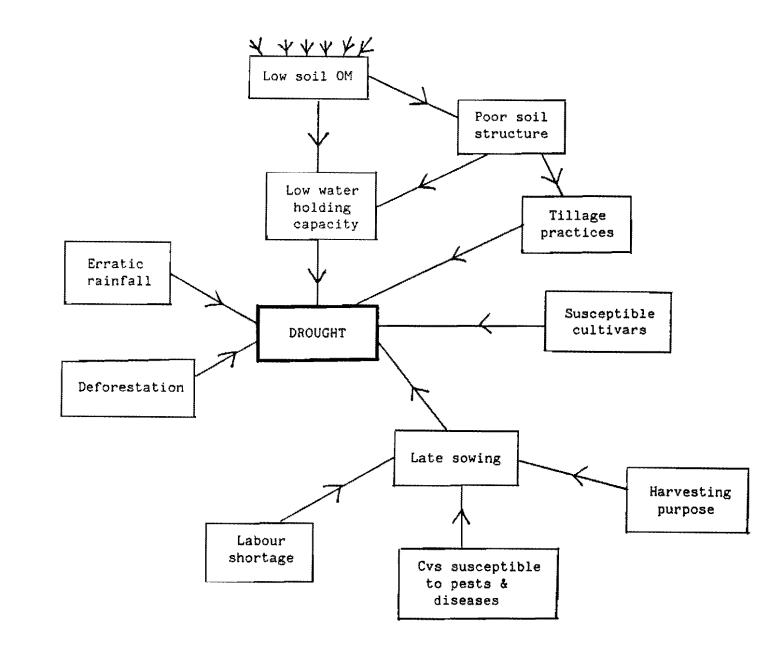


Fig. 11 Constraint No. 6 : DROUGHT

.....

متصفح وبالنقي با

.

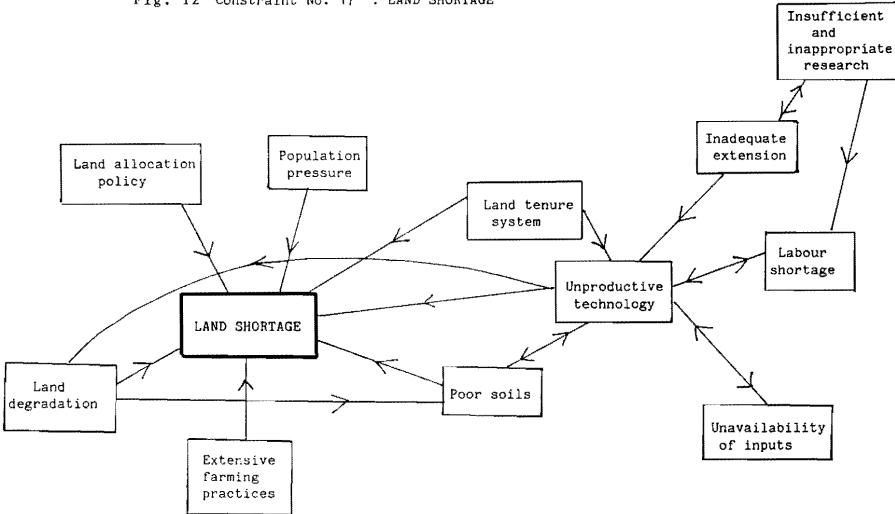


Fig. 12 Constraint No. 17 : LAND SHORTAGE

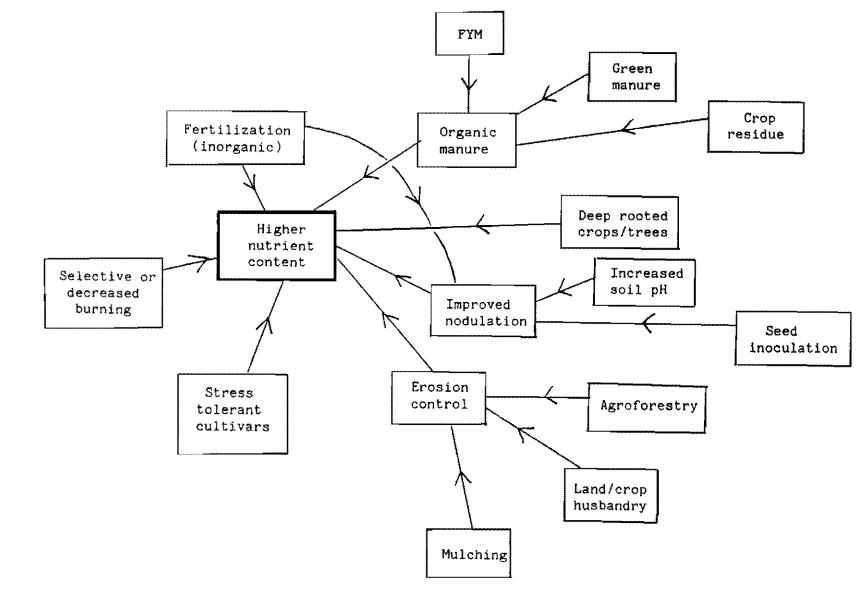


Fig. 13 POTENTIAL SOLUTIONS TO COMPONENTS OF SOIL INFERTILITY

1. LOW NUTRIENT CONTENT

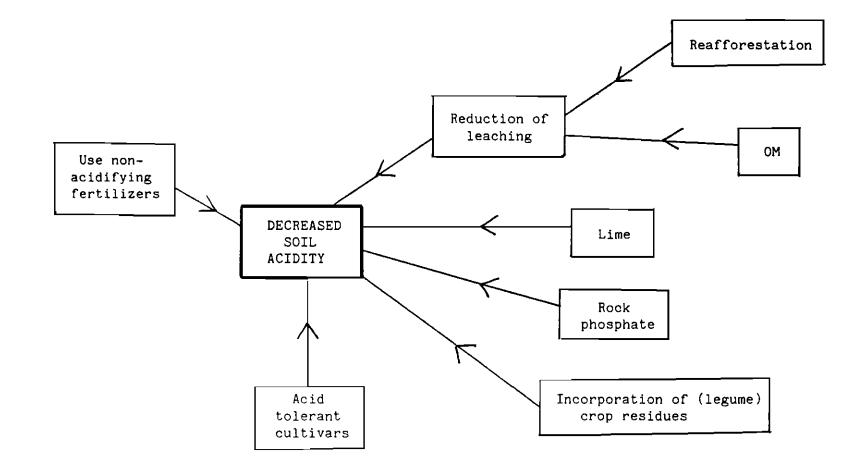
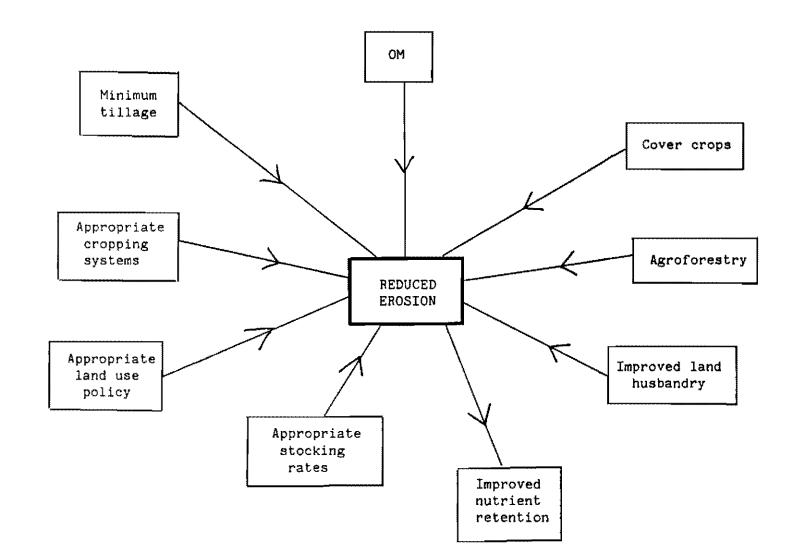


Fig. 14 POTENTIAL SOLUTIONS TO COMPONENTS OF SOIL INFERTILITY :

2. SOIL ACIDITY



× .

Fig. 15 POTENTIAL SOLUTIONS TO COMPONENTS OF SOIL INFERTILITY

3. SOIL EROSION AND NUTRIENT RETENTION

4 ··· .

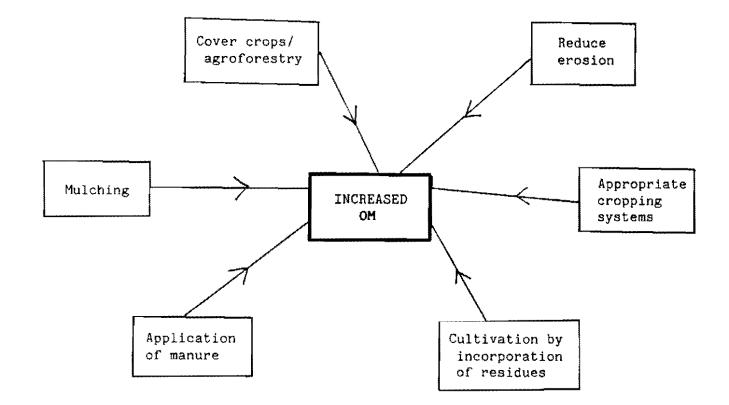
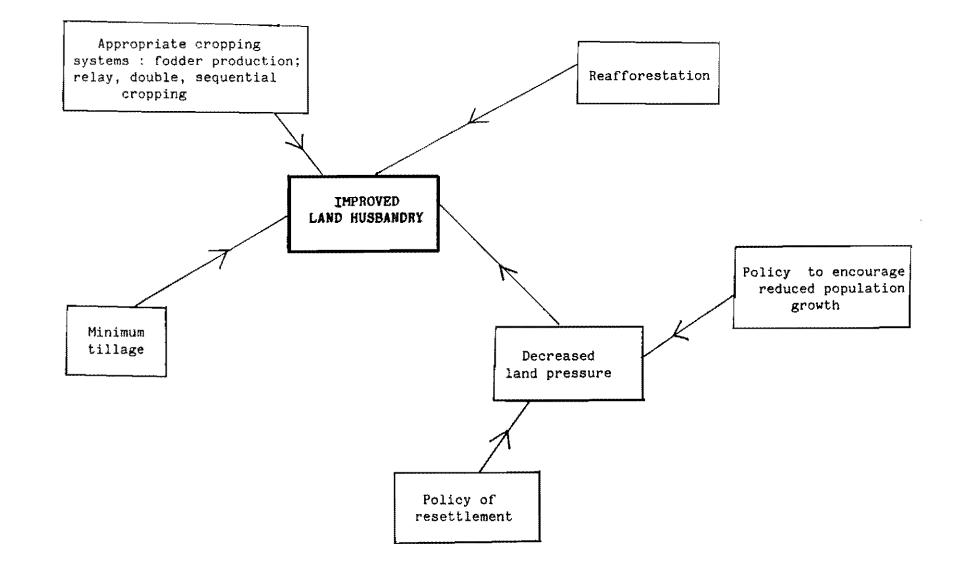


Fig. 16 POTENTIAL SOLUTIONS TO COMPONENTS OF SOIL INFERTILITY

4. LOW ORGANIC MATTER CONTENT

Fig. 17 POTENTIAL SOLUTIONS TO COMPONENTS OF SOIL INFERTILITY : 5. SHORT FALLOW, NO GROUND COVER/DEFORESTATION



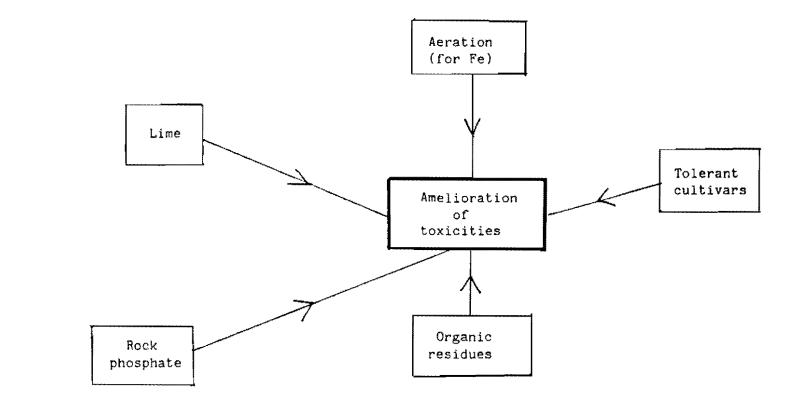


Fig. 18 POTENTIAL SOLUTIONS TO COMPONENTS OF SOIL INFERTILITY

6. ELEMENT TOXICITIES

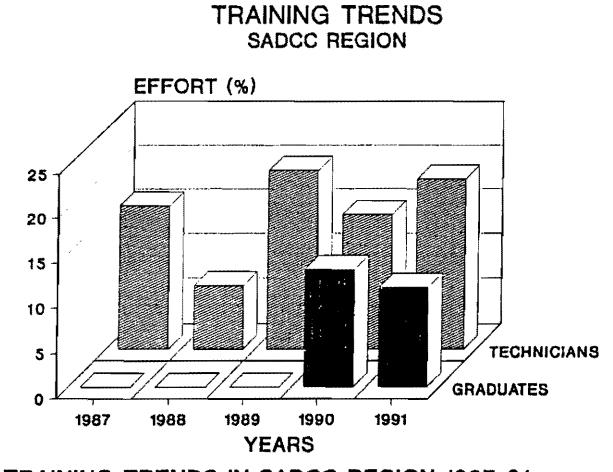


Fig. 19

TRAINING TRENDS IN SADCC REGION 1987-91

NAME	DISCIPLINE/POSITION	ADDRESS
		National Institute of Agronomic Research/FAO, P.O. Box 1928, Maputo, Mozambique. Tel. : 415944 Telex: 6-120 FAOR MO
Mr. Castro Camarada	Agronomist/National Coordinator of Bean Research	Faculty of Agricultural Science, University of Agostino Neto, Caixa Postal 236, Huambo, Angola. Telex: 3322 MINAGRI AN Att. Mr. Manuel Barata.
Dr. Coy Haciwa	Plant Pathologist/ National Coordinator of Bean Research	Msekera Regional Research Station, P.O. Box 510089, Chipata, Zambia, Tel. : 062-21153/21725 Telex: 63020 ZA
Mr. Candle Makato	Research-Extension Liaison Officer	Department of Agricultural Research, P.O. Box 30134, Lilongwe 3, Malawi, Tel. : 733300 Telex: 44648 MINAGRIC MI
Ms. Zodwa Mamba	Agronomist/National Coordinator of Legume Research	Malkerns Agricultural Station, Station, P.O. Box 4, Malkerns, Swaziland, Tel. : 83017 Telex: 2259 WD
Dr. Alex Mkandawire	Plant Physiologist/ National Coordinator of Bean Research	Bunda College of Agriculture, University of Malawi, P.O. Box 219, Lilongwe, Malawi. Tel. : 277-222 Telex: 43622 BUNDA MI. Fax : (265) 277-251.
Dr. Spider Mughogho	Soil Scientist	Bunda College of Agriculture, University of Malawi, P.O. Box 219, Lilongwe, Malawi. Tel. : 277-222 Telex: 43622 BUNDA MI. Fax : (265) 277-251.
Dr. Joyce Mulila-Mitti	Plant Breeder/Leader, Food Legume Research Team	Msekera Regional Research Station, P.O. Box 510089, Chipata, Zambia. Tel. : 062-21153/21725 Telex: 63020 ZA
Dr. Clemence Mushi	Plant Breeder/National Coordinator of Bean Research	Agricultural Research and Training Institute, Lyamungu, P.O. Box 3004, Moshi, Tanzania. Tel. : 51411 Telex: 43088 COBOT TZ.

Appendix 1. Participants¹ in a workshop to plan phase II of the SADCC/CIAT Regional Programme on Beans in Southern Africa. Club Makokola, Mangochi Malawi, 6-8 March, 1991

Mr. Robert Tuni	Extension Officer	Kilimanjaro Region, P.O. Box 3092, Moshi, Tanzania. Tel. : 4001/2
Dr. David Allen ²	Plant Pathologist/ Regional Coordinator	CIAT, Regional Programme on Beans in Southern Africa, Selian Research Centre, P.O. Box 2704, Arusha, Tanzania, Tel. : (057) 2268 Telex: 42106 CANWHT TZ ": 42119 LIONS TZ Fax : (057) 7864
Dr, Todo Edje ²	Agronomist	CIAT, Regional Programme on Beans in Southern Africa. Selian Research Centre, P.O. Box 2704, Arusha, Tanzania, Tel. : (057) 2268 Telex: 42106 CANWHT TZ ": 42119 LIONS TZ Fax : (057) 7864
Dr. Roger Kirkby ²	Agronomist/Regional Coordinator	CIAT, P.O. Box 67, Debre Zeit, Ethiopia. Tel. : 338611 Telex: 21207 ILCA ET Fax : 251-1-611892
Mr. Jeff Mutimba ²	Training Officer	CIAT. P.O. Box 67. Debre Zeit, Ethiopia. Tel. : 338611 Telex: 21207 ILCA ET Fax : 251-1-611892
Mr. Chris Nkwanyana ²	Programme Officer	SACCAR, P.B. 00108, Gaborone, Botswana. Tel. : 314075 Telex: 2752 SACAR BD Fax : 375204
Ms. Victoria Sutherland ²	First Secretary (Development)	CIDA/SADCC Programme, Canadian Intern. Dev. Agency (CIDA). P.O. Box 2619, Harare, Zimbabwe. Tel. : 735071 Telex: 26414 CIDA ZW Fax : 735669
Mr. Trevor Sykes ²	First Secretary (Development Agricultural Specialist)	CIDA/SADCC Programme, Canadian Intern. Dev. Agency (CIDA), P.O. Box 2619, Harare, Zimbabwe. Tel. : 735071 Telex: 26414 CIDA ZW Fax : 735669

The national coordinators of bean research from Botswana, Lesotho, Namibia and Zimbabwe were invited but unable to attend. Two outstanding bean scientists, one each from Uganda and Zaire, both CIAT bean prize laureates, were also invited but unable to participate.

² Facilitors and Resource Persons.

ŧ

*