

### **ANNUAL REPORT**

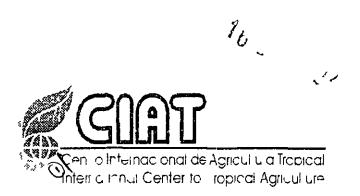
1997

۲ . ۲ ۱

t É

### PROJECT IP-2

### Meeting Demand for Beans in Sub-Saharan Africa in Sustainable Ways



### Table of Content

	Page no
Project Overview	١V
Project Work Breakdown Structure	v
Research Highlights in 1997	1
Progress report	6
IP 2 Meeting Demand for Beans in Sub-Saharan Africa in Sustainab Ways	<b>le</b> 6
Output 1 Stronger networks in Africa linking NARS IARCs NGOs and the private sector	6
Activity 1.1 Develop new partnerships within regional networks Innovations within the southern Africa network Innovations within ECABREN A stronger national program in Malawi	6 6 8 10
<ul> <li>Activity 1.2 PABRA members coordinate and take greater responsibility for managing regional networks</li> <li>Merger of regional bean networks for Eastern and Central Africa</li> <li>The Pan Africa Bean Research Alliance (PABRA)</li> </ul>	11 11 12
<ul> <li>Activity 1.3 Technical support and participation in network training information and planning</li> <li>PABRA multidisciplinary course</li> <li>Transfer of skills from CIAT to experienced African scientists gametic selection for bean breeders</li> <li>Field workshops for participatory research</li> </ul>	13 13 14 15
Activity 1.4 Efficient modes of managing networks	17
Activity 1.5 Refine characterization of bean growing environments using biophysical and socio economic data The bean database and atlas for Africa Analyses of gender issues in bean production Basline survey on bean consumption patterns Diagnostic studies on bean insect pests in Malawi	18 18 21 22 23

	11
Output 2 Germplasm with relevant traits developed and used widely in Africa	24
Activity 2 1 Targeting of bean germplasm	24
Water deficit stress in bean in eastern and southern Africa	24
Pathogen diversity in Phaeoisariopsis griseola in Africa	26
Activity 2.2 Germplasm to address African production constraints	28
Use of Andean and Mesoamerican race groups of <i>P</i> griseola in screening	
germplasm for angular leaf spot resistance	29
Development of bush bean lines with resistance to African strains of angular	
leaf spot (ALS)	31
Development of lines with resistance to bean common mosaic virus (BCMV)	
and bean common mosaic necrosis virus (BCMNV)	34
Development of bush bean lines with resistance to common bacterial blight (CB	,
Development of bush bean lines with multiple disease resistance	37
Identification of new sources of resistance to Pythium and Rhi octonia root rot	s 39
Identification of sources of resistance to anthracnose	40
Screening for resistance to BSM in Malawi	40
Screening beans for tolerance to low soil fertility in Malawi	42
Germplasm improvement in Malawi	44
On farm varietal testing in Malawi	47
Activity 2.3 Cost effective innovative methods for variety development	49
Activity 2.4 Distribution of improved germplasm to network participant	50
Formation of regional root rot nursery	50
Southern Africa regional trial and nursery	52
Activity 2 5 Enhanced NARS capacity to use new sources of germplasm	54
Output 3 Sustainable bean production systems	
Activity 3.1 Sustainable crop and soil management practices	55
Nutrient balances by land use type and at farm level in Uganda	55
Summary of other work	57
Activity 3.2 Development of IPM components	58
Management strategies for bean steam maggot	58
Biology and ecology of the leaf beetles Ootheca spp	60
Participatory IPM in northern Tanzania	64
Farmer management practices for bean root rots BSM and soil fertility in wester	rn
Kenya	64
Assessment of yield losses due to foliar fungal and bacterial diseases in Malawi	67

	111
Activity 3 3 Design efficient methods for systems improvement	68
Low P tolerance in bean as affected by root characteristics	68
Low nitrogen tolerance in common bean	69
Test and evaluate participatory research (PR) methods	70
Activity 3 4 Inter center and ecoregional linkages	71
Output 4 Technology adopted	72
Activity 4.1 Document local diffusion systems for technology and develop innovative	
seed systems	72
Farmer s seed sources in Malawi	72
Farmer seed producing groups in Uganda	73
Selling seed of new varieties through local stockists in Tanzania	74
Dissemination and promotion of seed through multiple channels in Malawi	74
Seeds of Freedom project to assist recovery of agriculture in Angola	76
Approaches to farmer led extension in Uganda	77
Activity 4.2 Promotion of crop and pest management options	77
Promotion of integrated management for bean root rots in Rwanda	79
Activity 4.4 Adoption and impact of bean research	80
Impact case studies of women farmers and group producing seed of new	
bean varieties in Uganda	<b>8</b> 0
Assessment of IPM awareness of farmers collaborating in PR in Tanzania	80
Training Events	83
Workshops and Conferences	83
Management Committee Meetings for Bean Networks	85
Support to higher degree studies	85
Refereed publications	86
Other publications	87
Project Staff List	91
Institutional abbreviations	92

#### PROJECT IP 2

#### Title Meeting Demand for Beans in Sub-Saharan Africa in Sustainable Ways

**Objectives** To improve bean productivity in Sub Saharan Africa by deploying gene pools that help solve major production constraints and by supporting networks of NARS for applied research

**Outputs** Enhanced productivity of farms on which beans are an important component Intermediate goods include improved classification of bean environments Gene pools with multiple stress resistance Ecologically sound crop soil and pest management practices Closer farmer participation Nonformal methods of seed production and distribution

**Gains** Varieties resistant to multiple stresses will occupy about 200 000 hectares (5% of the bean production area) in network countries Farmers growing the new varieties will see a 10% increase in their income from marketing of beans Five percent of farmers in the region will have adopted improved crop management practices Regional networks will be fully devolved to local management with CIAT participating as a research partner

#### Milestones

- 1998 Pan Africa network integrates bean research of subregional NARS associations Climbing beans widely adopted in Kenya and at least one other country
- 1999 Lines resistant to bean fly available multiple disease resistance developed
- 2000 Farmers starting to adopt new agronomic practices including erosion control measures and use of green manures

Users Small scale farmers (mainly women) in both marginal and favorable production areas in central eastern and southern Africa Small scale seed producers in countries that lack an effective formal seed sector for beans Consumers in African urban areas dependent upon beans as an inexpensive source of protein Multi institutional national programs in these regions as users of germplasm and improved research methods

**Collaborators** Reviewing priorities Steering committees of regional networks and of the Pan Africa Bean Research Alliance (PABRA) Development of improved germplasm NARS and farmers for FPR Improvement in soil pest and disease management ICRAF CIMMYT IITA, CIP TSBF and national partners in the African Highlands Initiative (AHI) Training in breeding and IPM Bean/Cowpea CRSP and ICIPE Diffusion of new technology NGOs churches relief and government agencies entrepreneurs universities in the Netherlands Switzerland UK and USA, and DFID (UK)

CG system linkages Breeding (50%) Crop Production Systems (20%) Protecting the Environment (10%) Training (10%) Networks (10%) Participates in the African Highlands Initiative

**CIAT Project linkages** Provision of germplasm and training for resistances to multiple constraints (IP 1) Genetic markers and characterization of African germplasm (SB 2) and gene bank materials and databases (SB 1) Collaboration in methods development and case studies (PE 1 PE 5 SN  $\rightarrow$  BP 1) Exchange of information on regional networks (SN 2)

### Project IP-2

Tıtle	Meeting Demand for B	leans in Sub Saharan	Africa in Sustainable Ways
-------	----------------------	----------------------	----------------------------

	Project Objecti		<u>«</u>
	and commercialization of commo		
	loped in close collaboration with n	ational research institutions a	
1 Stronger networks in Africa linking NARS IARCs NGOs and the private sector	2 Germplasm with relevant truts developed and used widely in Africa	3 More sustainable production systems with beans developed with small farmers	4 Higher rates of technology adoption achieved
1 1 Develop new partnerships within regional networks forging alliances with strong NARS and directly with small scale and female farmers to address strategic research needs in generating germplasm for Africa	2 1 Use information on bean growing environments to target more precisely germplasm that would help alleviate poverty especially among rural women	3 1 In collaboration with NARS farmers and other IARCs develop and test sustain ible crop and soil man igement practices	4 1 Document local technology diffusion systems and develop innovative seed systems to increase adoption of new varieties especially by women
<ul> <li>1 2 PABRA network members</li> <li>coordinate activities across regions and take greater responsibility for managing regional strategies and projects</li> <li>1 3 Provide technical support and participate in network training events information and germplasm exchange and planning meetings</li> </ul>	<ul> <li>2 2 Introduce and generate improved germpl ism to address principal African production constraints</li> <li>2 3 Design and evaluate cost effective innovative methods for variety development including participatory plant breeding</li> </ul>	<ul> <li>3 2 Develop IPM components and strategies to reduce crop losses from pests and diseases in major production systems</li> <li>3 3 Design more efficient methods for systems improvement including modelling and community based participation (that involves females)</li> </ul>	<ul> <li>4 2 Promote crop and pest management options in collaboration with local partners and farmers</li> <li>4 3 Develop improved methods for documenting social and environmental impacts</li> </ul>
1 4 Assist NARS and regional associations in designing more efficient modes of managing networks	2 4 Distribute improved germplasm to network participants	3 4 Strengthen inter center and ecoregional linkages in systems improvements including AHI	4 4 Measure adoption and social economic and environmental impact of bean research and technologies
1 5 Refine the characterization of bean growing environments by using biophysical and socio economic data	2 5 Enhance NARS capacity to effectively use new sources of germplasm in their variety development programs		<ul> <li>4 5 Propose policy reforms that facilitate technology adoption in collaboration with regional and international organizations</li> <li>4 6 Investigate and publicize new market opportunities and products</li> </ul>

#### **Research Highlights in 1997**

## Output 1 Stronger networks in Africa linking NARS, IARCs, NGOs and the private sector

#### Achievements

- South Africa's NARS provided more specialized support to other members of SABRN network
- The ECABREN network which was favorably reviewed by one of its donors is promoting reasearch to extend the introduction of high yielding climbing beans to two more countries
- An innovation in the networks use of experienced national scientists as resource persons was ECABREN s use of a Kenyan economist to lead an adoption study in Tanzania
- Partnerships in Malawi s bean improvement program were strengthened
- Networks merge in Eastern and Central Africa under auspices of the regional NARS association
- A first meeting of the Steering Committee of the Pan Africa Bean Research Alliance (PABRA) formalized coordination among regional bean networks in Africa CIAT and donors
- A second decentralized Multidisciplinary Course for scientists from 7 countries included the development of individual research proposals for submission to the networks
- Project IP 1 equipped two experienced bean breeders from Africa with specialized skills in gametic selection
- The project on Participatory Research for Improved Agro ecosystem Management (PRIAM) held workshops at six sites in four countries to reach agreement with farmers researchers and extension staff on research agenda
- Over 60 scientists from national programs and CIAT presented and discussed their results at ECABREN s first triennial Multidisciplinary Workshop
- A strategic planning workshop extended the priorities of the SABRN network from germplasm to systems improvement and technology transfer
- The African bean database including data on 57 variables for 96 bean production areas was revised and analyzed the database is ready for distribution to GIS practitioners and a draft of an atlas has been submitted to publication

- Information on the distribution of bean seed types has been analyzed and published with the expectation that it will better enable breeders to target new varieties
- Separate cultivation of beans by men and women farmers has implications for food security varietal choice and the intensity of production
- Among Ugandan farmers the consumption of beans fluctuates in accordance with its availability and that of other foods
- While bean stem maggot is recognized across Africa as the most important main season pest of bean surveys in Malawi have shown that aphids are more challenging to the winter crop and that farmers have less knowledge of potential control measures for these pre harvest pests than for bruchids in stored beans which are therefore better controlled

#### Output 2 Germplasm with relevant traits developed and used widely in Africa

- The DSSAT Drybean model was used to test bean ideotypes early maturing varieties gave most yield and stability in those rainfall zones more stressed by water deficits
- Characterization of pathogenic diversity in angular leaf spot (ALS) isolates identified in addition to the Andean and Mesoamerican groups an Andean sub group of 12 races that attack a few Mesoamerican varieties
- Mixed occurrence of the main ALS pathogen groups and detection of the Andean sub group are significant distinguishing features of pathogen diversity between Latin America and Africa diversity information is being used to develop race maps for Africa
- CIAT and national bean materials were identified with resistance to both Andean and Mesoamerican pathogen groups of angular leaf spot (ALS) the value of using characterized diversity selectively in germplasm evaluations was confirmed
- Four medium/large seeded Andean and 24 small seeded Mesoamerican lines exhibited good tolerance to both Andean and Mesoamerican local strains of ALS some of these lines are also resistant to BCMNV and outyielded released varieties
- One hundred and fourteen lines combined resistance to the virus diseases BCMV and BCMNV with good yield potential and several large seeded BCMV/BCMNV resistant lines with export potential entered pre release multiplication with Uganda Seeds Scheme

- Eight lines were identified as resistant to common bacterial blight (CBB) five of which outyielded MCM 5001 46 lines had good tolerance to CBB and some were also resistant to BCMNV
- Well adapted lines have been identified with resistance or good tolerance to two or three of the important biotic constraints BCMNV ALS and CBB
- A total of 748 entries from CIAT and national sources were evaluated for resistance to Pythium and Rhizoctonia root rots none was resistant but 122 gave an intermediate reaction Promising materials were re evaluated and 39 were distributed to partners
- Sixty four entries were confirmed as highly resistant sources against anthracnose and 24 climbing bean entries were selected for regional distribution
- Significant varietal differences in tolerance to BSM were observed in Malawi and three recently released varieties showed high levels of tolerance
- Two bean varieties consistently showed tolerance in Malawi to both low P and low N constraints
- A wide range of germplasm was evaluated on station and on farm in Malawi and several promising lines were identified
- The PRIAM project is supporting the breeding research of an expert farmer in one of its participating Ethiopian communities and his experiences are starting to change the outlook of the formal system
- A new collaborative research program on participatory bean breeding was designed with scientists from several ECABREN countries
- A first regional root rot nursery was constituted and distributed
- Two regional nurseries were distributed from Malawi to the national programs in the SADC region, and superior genotypes were identified
- Skills in gametic selection are being transferred to two selected bean breeders from national institutions
- Several national scientists prepared sub project proposals aimed at better targeting and use of germplasm

#### Output 3 Sustainable bean production systems

- Nutrient balances in the banana based land use type were near zero for N positive for P and negative for K while balances were negative for all nutrients in the annual crop land use type
- Better P nutrition improved bean productivity and increased the percent of N derived from biological nitrogen fixation from 20 to 38%
- Confirmation was obtained for Malawi that host plant resistance and soil amendments can provide reasonable control of stem maggot
- Using standardized neem products from GTZ IPM Horticulture we were able to demonstrate an additive interaction between plant resistance and neem treatments
- A better understanding was obtained of *Ootheca* leaf beetle biology and phenology this knowledge is already helping farmers in Tanzania to develop simple management strategies
- Farmer research groups were formed in two villages in northern Tanzania following several years informal PR on IPM strategies one group has chosen to focus on cultural management of BSM and the other on testing resistant varieties
- Farmers in western Kenya are well aware of the current epidemic of bean root rots which was diagnosed as being due to *Pythium* spp and *Fusarium solani* farm yard manure inorganic fertilizers and ridging were moderately effective in reducing plant mortality
- In a yield loss assessment in Malawi fungal diseases caused more damage and were easier to control than bacterial diseases and new resistant varieties provided good protection and higher yields
- A thesis on mechanisms of low P tolerance indicated that basal root growth was related to yield performance under low P conditions amongst small seed varieties and efficiency for uptake of scarce P from the soil was more important than metabolic use efficiency and P harvest index
- Promising BILFA II entries obtained approximately 38% of their N from the atmosphere and were much less responsive to N application than the non nodulating lines
- A research framework for the diagnostic stage of the PRIAM project has been developed tested and refined research on the Experimentation Monitoring and Evaluation and Dissemination stages of the project are in progress
- A study of methods for assessing farmers independent experimentation in Uganda produced information that was used in developing a decision guide to use of green manure /cover crops

- We participated in all three research themes of the African Highlands Initiative the ecoregional program for Eastern Africa aspects are described elsewhere in this report
- Our training activities were coordinated other IARCs through the IARCs/NARS Training Group for Africa (INTG)

#### Output 4 Technology adopted

- Markets constitute an important source of bean seed for nearly a third of farmers surveyed in Malawi
- Small scale Ugandan farmers can ably produce and market bean seed but without initial financial support their level of production remains low
- Tanzanian stockists are willing to sell and promote seed of new bean varieties
- More than 50 tonnes of seed of newly released varieties were multiplied in Malawi
- Informal seed dissemination through traders extension staff and NGOs proved successful following a promotional campaign
- Seed for 1500 on farm trials and 4 tonnes of bulk seed of improved varieties were supplied by Malawi to NGOs in Angola
- Facilitating farmer to farmer transfer of knowledge is increasing the adoption rate of climbing beans in Uganda but farmer led extension must find solutions to organizational and logistical problems
- Information including a decision guide on green manures and cover crops was disseminated through numerous partners
- Decentralized dissemination of root rot resistant bean varieties was facilitated in Rwanda while root rot management was promoted by a poster in Rwanda and a local TV documentary in Kenya
- Ugandan farmers benefit financially from growing new bean varieties
- Farmers having longer association with researchers were better informed about pests and were more aware of IPM strategies

#### IP 2 Meeting Demand for Beans in Sub-Saharan Africa in Sustainable Ways

### Output 1 Stronger networks in Africa linking NARS, IARCs, NGOs and the private sector

#### Activity 1.1 Develop new partnerships within regional networks

#### Achievements

- South Africa's NARS provided more specialized support to other members of SABRN network
- The ECABREN network which was favorably reviewed by one of its donors is promoting reasearch to extend the introduction of high yielding climbing beans to two more countries
- An innovation in the networks use of experienced national scientists as resource persons was ECABREN s use of a Kenyan economist to lead an adoption study in Tanzania
- Partnerships in Malawi s bean improvement program were strengthened

#### Innovations within the southern Africa network

# ContributorsR Kirkby Dr C Mushi (DRT/SABRN)CollaboratorsDr A Liebenberg and colleagues (ARC) national programs in SABRNSponsorSACCAR

South Africa's national bean program within the Agricultural Research Council (ARC) is particularly strong in advanced research techniques. Its participation in the Southern Africa Bean Research Network (SABRN) has developed steadily in the past three years and this has opened several new opportunities for strategic research and specialization for efficiency under conditions of resource constraints

The first three regional sub projects taken on by South Africa, and which are currently in progress aim to identify pathogen race distribution for improved resistance breeding against ALS CBB and rust by national programs throughout the SADC region. In the Eastern Africa region, this work is led mainly by CIAT Coordination among CIAT projects IP 1 and IP 2 and the work of South Africa is intended to ensure that laboratory results from the two regions are comparable. This year South Africa's involvement grew further with approval of a sub project to develop a mass rearing method for use by national programs and CIAT in screening bean lines resistant to stem maggot Although SABRN continues to be constrained by lack of a special project donor the Southern Africa Centre for the Coordination of Agricultural Research and Training (SACCAR) has funded a small core set of research sub projects (Table 1) Network coordination is the responsibility of Tanzania s national bean coordinator while Malawi s coordinator has network responsibility for germplasm exchange neither regional function is remunerated

Title	Country	Institution	Year approved
Breeding for tolerance to drought	Tanzania	SUA	1995
Breeding for bruchids resistance	Tanzania	SUA	1994
Dissemination of new varieties	Lesotho Malawı Mozambıque Tanzanıa	MOA Maseru DARTS Chitedze INIA DRT Selian	1995
Pathogenic variation of rust	South Africa	ARC Grain Crops Institute	1995
Bacterial diseases	South Africa	ARC Grain Crops Institute	1995
Physiological races of angular leaf spot	South Africa	ARC Grain Crops Institute	1995
Dissemination of new varieties	Zambia	MOA	1997
First and secondary multiplication of two varieties	Angola	MOA	1997
Evaluation of BSM resistant lines in Southern Highlands	Tanzania	DRT Uyole	1997
Ootheca management in Southern Highlands	Tanzania	DRT Uyole	1997
Farmer participation in selection and seed multiplication	Zambia	ΜΟΑ	1997
Mass rearing for resistance breeding against bean stem maggot	South Africa	ARC Grain Crops Institute	1997

 Table 1
 Regional research sub projects implemented by SABRN countries in 1997/98

## ContributorP Mukishi (CIAT/ECABREN)CollaboratorsMercy Kamau (KARI) national programs in ECABREN ASARECASponsorsUSAID SDC CIDA

With population pressure growing in most of the African highlands and increasing degradation of arable lands promoting the production of climbing beans accompanied by the introduction of agroforestry trees for staking is an excellent opportunity to combine rapid productivity increase with conservation. This year partners in the Eastern and Central Africa Bean Research Network (ECABREN) agreed to start testing the technology in new areas through four sub projects in Kilimanjaro and Kagera regions (Tanzania) and southern and eastern Ethiopia (Table 2). Initial results appear to confirm the adaptability of several materials selected in the Great Lakes Region.

The rapid adoption of climbing beans beyond their original area of impact in Rwanda during recent years when the bean program of Rwanda has been severely weakened has led to concern about ability to meet the demand for newer materials Fortunately some research on climbing beans has continued in Rwanda which has dedicated and trained technicians who are handling the selections Materials recently identified by them are judged to be worth immediate testing in other network countries and a new ECABREN nursery has been constituted and is expected to boost bean research in the network

Specially funded adoption and marketing studies of improved bean varieties in southern and in northern Tanzania were carried out by an agricultural economist from the Kenya Agricultural Research Institute (KARI) in collaboration with Tanzania s Department of Research and Training This kind of research use of a regional resource specialist by the Network represented an advance in regional collaboration over the now commonly practiced cross country sharing of manpower for training and advice Another varietal adoption study was carried out locally in Ethiopia under ECABREN auspices by experienced staff of Alemaya University

Planning Objective	Title	Country	Institution/ Station	Startup
Intensification of pi	oduction in high potential/export areas			
Integrated pest	Irrigated bean whitefly IPM	SDN	ARC Hudeiba	95
management	Snap + drv bean nematode resistance	KYA	KARI Thika	96
-	Acanthoscelides bruchid management	UGA	NARO Kawanda	97
Development	Decentralized seed production	ETH	IAR Nazreth	95
Dissemination &	Adoption of Lyamungu varieties	TZA	DRT Selian	93
adoption of high	Genetic improvement	MDG	FOFIFA Tana	97
yielding varieties	Seed channels non formal dissemination	KYA	KARI Katumanı/	97
-			Kakamega/Thika	97
Post harvest	Popularization & promotion of bean	ETH	IAR Nazreth	97
improvement	Regional recipes	MRU	MSIRI Reduit	96
•	Post harvest effects on cooking time/tast	RWA	ISAR Rubona	96

### Table 2 Regional research sub projects implemented by ECABREN countries in 1997

#### Enhancing productivity of low income farmers, predominantly women

Integrated crop/soil	FPR on Soil Productivity	ETH	IAR Nazreth	94
productivity	Acid Soils Management ITK	MDG	FOFIFA Tana	95
	Response Farming	KYA	KARI Katumani	95
	Soil Organic Matter	UGA	NARO Kawanda	95
	Impact of FPR	UGA	NARO Namulonge	96
	Biological Nitrogen Fixation	KYA	Univ of Nairobi	96
	Rhizobium Flora	RWA	ISAR Rubona ISAR	97
	Effect of lime and rock phosphate	RWA	Rubona	96

Table 2 continued

			Institution/	
Planning Objective	Title	Country	Station	Startup
Varietal tolerance to biotic/abiotic	Bean Improvement for Low Fertility Soils in Africa (BILFA)			95
constraints	low N	ETH	IAR Nazreth	
	low P	ETH	Alemaya Univ	
	low P	KYA	KARI Kakamega	
	low N + P	UGA	CIAT Kawanda	
	low $N + P$	TZA	DRT Selian	
	low P/low pH	MDG	FOFIFA Tana	
	low N + P	RWA	ISAR Rubona	
	low pH	DRC	INERA Mulungu	
	seed multiplication	MWI	CIAT Lilongwe	
	Disease resistance rust	ETH	IAR Nazareth	95
	Disease resistance anthracnose	MDG	FOFIFA Tana	95
	Selection for anthracnose resistance	RWA	ISAR Rubona	96
	Anthracnose pathology	BDI	UNIBU	95
	Bacterial blight use of resistance sources	DRC	PNL M vuazi	95
	Multiple resistance low elevation	DRC	PNL Gandajika	93
	ALS variability & screening	KYA	Univ of Nairobi	97
	Charcoal rot regional nurserv	KYA	KARI Katumani	96
	Adaptation climbing beans ecol zones	RWA	ISAR Rubona	97
	Apoderus effect on seed vield	MDG	FOFIFA Tana	97
	Anthracnose regional nurserv	ETH	IAR Ambo	97
	Germplasm conservation in Congo	DRC	PNL Mulungu/	97
			Gandajika/M vuazi	97
	BDI Germplasm conservation	RWA	ISAR Rubona	97

Table 2 (continued) Regional research sub projects implemented by ECABREN countries in 1997

Countries kev BDI = Burundi ETH = Ethiopia KYA = Kenya MDG = Madagascar MRU = Mauritius DRC = Congo (ex Zaire) RWA = Rwanda SDN = Sudan TZA = Tanzania UGA = Uganda

#### A stronger national program in Malawi

## ContributorsV Aggarwal Dr C Chirwa (DARTS)CollaboratorsDr A Mkandawire and colleagues (Univ of Malawi Bean/Cowpea CRSP)SponsorsDFID USAID GoM

The Malawi Bean Improvement Project a partnership between the Department of Agricultural Research and Technical Services (DARTS) CIAT and the Department for International Development of the UK (DFID) aims to develop research capacity address a serious decline in protein supply for the population and strengthen a key country member of the SADC Bean Research Network The program in which the national coordinator and a CIAT breeder share certain responsibilities uses semi annual meetings to bring together both DARTS and the University of Malawi in complementary areas of bean research to plan for support needs from the CIAT/PABRA team and to discuss progress reports Collaboration with PABRA and with SABRN includes evaluating nurseries non formal training in evaluating disease resistance and pathogen diversity and socio economic surveys

#### Activity 1.2 PABRA members coordinate and take greater responsibility for managing regional networks

#### Achievements

- Networks merge in Eastern and Central Africa under auspices of the regional NARS association
- A first meeting of the Steering Committee of the Pan Africa Bean Research Alliance (PABRA) formalized coordination among regional bean networks in Africa CIAT and donors

#### Merger of regional bean networks for Eastern and Central Africa

# ContributorP Mukishi (CIAT/ECABREN)CollaboratorsNational programs of Eastern and Central Africa ASARECASponsorsUSAID SDC CIDA

The merger of two regional bean networks namely the Eastern Africa bean Research Network (EABRN) and the Reseau pour 1 Amelioration du Haricot (Phaseolus) dans la Region de 1 Afrique Centrale (RESAPAC) was completed this year as requested by the Association for Strengthening Agricultural Research in Eastern and Central Africa (ASARECA) The Eastern and Central Africa Bean Research Network (ECABREN) is thus born under the auspices of g1 ASARECA, which now oversees policy for a small family of commodity and thematic networks ECABREN counts 10 members Burundi Congo (Democratic Republic formerly Zaire) Ethiopia, Kenya Madagascar Mauritius Rwanda Sudan Tanzania and Uganda Although DRT s Selian Agricultural Research Institute in Arusha Tanzania was selected by ASARECA as the Network s initial base for coordination Dr Pyndji Mukishi has operated this year from Kawanda, Uganda, pending Tanzania s final decision

For its first year of functioning ECABREN's Steering Committee approved and funded a mix of new sub projects addressing network priorities and objectives and some continuing topics from the superceded network (Table 2) Ten sub-projects were completed and two were suspended for lack of progress and/or reporting Due to troubles in the region some ECABREN members were unable to contribute fully to the implementation of Network activities. The participation of Burundi and Sudan have been limited and although Congo's main station facilities and scientists were seriously affected by the brief civil war and network sub projects could not be considered technical staff and a remaining researcher devotedly rescued sufficient germplasm to ensure immediate continuity of research activities ECABREN s Steering Committee reporting to ASARECA s Committee of [NARS] Directors applied governance procedures largely adopted from EABRN and RESAPAC This decision was reinforced by a favorable external review of EABRN published this year by USAID

#### The Pan Africa Bean Research Alliance (PABRA)

#### Collaborators ASARECA SACCAR C Mushi (DRT Tanzania and SABRN Coordinator) Sponsors CIDA SDC USAID

A Steering Committee was convened this year for the Pan Africa Bean Research Alliance (PABRA) Participants were the network coordinators for ECABREN and SABRN the Executive Secretary of ASARECA representatives of CIDA, SDC and USAID as the three current donors to PABRA and CIAT s Africa coordinator (Project Manager for IP 2) Uganda s Bean Program coordinator also participated as host institution

## Activity 1.3 Technical support and participation in network training, information and planning

#### Achievements

- A second decentralized Multidisciplinary Course for scientists from 7 countries included the development of individual research proposals for submission to the networks
- Project IP 1 equipped two experienced bean breeders from Africa with specialized skills in gametic selection
- The project on Participatory Research for Improved Agro ecosystem Management (PRIAM) held workshops at six sites in four countries to reach agreement with farmers researchers and extension staff on research agenda

#### PABRA multidisciplinary course

#### Contributors P Mukishi H Gridley R. Kirkby Sponsors CIDA SDC USAID DFID

A 7 week multi disciplinary training course for scientists from both regional networks was funded through PABRA and organized by CIAT and ECABREN The first one month session held in Kenya at the Crop Management Research Training Course (CMRT/Egerton University) and organized by their staff covered a core set of basic research methods and techniques Each participant spent the second month on a more specialized attachment to an individual CIAT scientist according to individual needs entomologists at Arusha Tanzania and Kawanda, Uganda in the case of other disciplines Participants were 13 scientists (breeders agronomists and entomologists) from four ECABREN and three SABRN countries Experienced scientists leading network sub projects in Ethiopia Kenya and Tanzania as well as the ECABREN Coordinator CIAT/PABRA staff and CMRT staff served as the resource persons During the second period each participant also developed a research proposal potentially for network funding

Other training and information activities held by ECABREN are shown in Table 3

Event	Purpose	Venue
First Multi disciplinary Workshop	To review research during the past 3 4 years review network priorities assist integration within ECABREN	Embu Kenya
Breeding Working Group	To review priorities in the area of bean breeding	Embu Kenya
Sugarcane/Bean Monitoring Tour	To observe intercropping of sugarcane with bean and evaluate the potential of the system	Kısumu Kenya
Seed Systems Monitoring Tour	To expose a regional group to formal and informal seed production and review opportunities and constraints	-
Multı dıscıplınary Traınıng Course	To provide a general introduction to a range of research disciplines and to expose each participant to more specialized training with CIAT staff	(Kenya)

Table 3Principal information exchange and training events of ECABREN in 1997

Transfer of skills from CIAT to experienced African scientists gametic selection for bean breeders

Contributor	R Kirkby
Collaborators	Dr P Kimani (University of Nairobi) Dr R. Chirwa (DARTS)
	S Singh (IP 1) V Aggarwal H Gridley
Sponsors	CIDA DFID SDC

Most national programs in Africa have advanced greatly in scientific capabilities and achievements over the past 10 years even though many scientists struggle under difficult economic and infrastructural conditions. The form and content of CIAT s scientific collaboration with our partners in Africa continues to evolve. The example of the Kenyan agricultural economist assisting her Tanzanian neighbors in carrying out adoption and marketing studies (see Section 1.1 above) would have been unthinkable from several points of view a few years ago

Part of our strategy for absorbing the effects of last year s budget cuts upon expected germplasm outputs for Africa from CIAT Cali is to encourage the stronger NARS in Africa to take a still more active role in developing technologies for their region Bringing into regional service South Africa s excellent laboratory facilities and skilled scientists (also Section 1 1 above) is one facet

Another is supporting national programs to establish key competence in the strategic generation of germplasm on behalf of the region

A start is being made at the end of this year by equipping two experienced bean breeders from Africa with specialized skills in gametic selection a technique used in CIAT Project IP 1 in Cali The national breeders were selected from network participants on the basis both of their individual comparative advantage and their institutions commitment to undertaking this function for the next few years. It is expected that the task of addressing bean breeding priorities that receive regional attention (see Section 2.2 below) will be shared among these scientists and CIAT staff and that if successful the approach will be extended to more programs

#### Field workshops for participatory research

#### Contributor C Farley Collaborators NARS ARC AUA FOFIFA IAR KARI NARO NGOS CARE Madagascar CARE Uganda EAT FAFIALA FARM Africa Ministries of Agriculture Ethiopia Kenya Madagascar Kenya IARCs ICRAF/AHI IITA Sponsor Rockefeller Foundation

The project on Participatory Research for Improved Agro ecosystem Management (PRIAM) held workshops this year at five more sub project sites in three countries with the dual aims of providing practical training in participatory approaches and techniques and of starting implementation though reaching agreement with farmers on a research agenda Workshop participants included NARI researchers NGO staff members extension agents and farmers

Each 9 day workshop started with a two day introduction to participatory research concepts and methods for researchers and for NGO and extension staff Subsequently four days were devoted to characterization and diagnostic activities undertaken with farmers in the sub project community For the following two days researchers reviewed the information and developed a preliminary research program which was presented to farmers on the last day for refinement with them so as to reflect their interests

The resulting research programs that are now in progress cover a diversity of topics These include trials or demonstrations on crop varieties (e.g. maize beans rice wheat vegetables) agricultural implements (e.g. row planters) and soil fertility management trials (e.g. compost making improved FYM management A farmer research committee and a core team of five to six researchers were selected to facilitate implementation of the sub project at each PRIAM site

Locations were as follows

- Ethiopia Awassa Research Center July 1996 (Participants 6 researchers 2 extension agents 1 NGO staff)
- Uganda Kabale January 1997 (Participants 2 researchers 1 extension agent)
- Kenya Kitale National Agricultural Research Institute February 1997 (Participants 9 NARI researchers 5 extension agents 3 NGO staff)
- Kenya Kısıı Regional Research Center July 1997 (Participants 21 RRC researchers 5 extension agents)
- Madagascar FOFIFA Sub Station Antsirabe March 1997 (Participants 68 researchers 1 extension agent 3 NGO staff)
- Uganda CIAT/IITA Kabale August 1997 (Participants 8 NARI researchers)

#### Activity 1.4 Efficient modes of managing networks

#### Achievements

- Over 60 scientists from national programs and CIAT presented and discussed their results at ECABREN s first triennial Multidisciplinary Workshop
- A strategic planning workshop extended the priorities of the SABRN network from germplasm to systems improvement and technology transfer

# ContributorsP Mukishi (CIAT/ECABREN) C Mushi (DRT/SABRN)CollaboratorsR Kirkby and CIAT IP2 staffSponsorsUSAID SDC CIDA SACCAR

ECABREN s first multi disciplinary workshop drawing together most Francophone and Anglophone bean scientists from the new Network region was an important occasion to disclose the research quality and the potentialities that different NARS have to offer in terms of human resources and performance Moreover this was an opportunity to identify possible resource persons that the Network may use in some of its activities such as research advice and teaching This workshop benefited greatly from simultaneous French English translation

SABRN's steering committee decided to expand its membership in the interests of enhanced collaboration in research so as to include the Africa chairman of the Bean/Cowpea CRSP Mauritius which has recently joined the SADC grouping is to decide whether they wish to switch membership to SABRN from ECABREN SABRN's procedures for approving new sub projects were reviewed and the following criteria were agreed priority of the topic for the region extent to which region collaboration is to involved urgency soundness/quality cost expected impact or benefit and format of the proposal

SABRN held a strategic planning workshop to review network priorities which was hosted by the Malawi program Participatory planning techniques were used moderated by CIAT s PABRA coordinator The network s revised priorities now extend the sphere of action from germplasm improvement to systems improvement and technology transfer The revised set of priorities are

Breeding	CBB ALS HB BSM aphids bruchids Low N and P and drought the regional nurseries coordinated by the Malawi program will continue
Agronomy	Low soil N and P BSM ALS low soil moisture storage and CBB
Technology transfer	Lack of seed low N and P lack of impact assessments lack of inputs bruchids BSM rust and poor crop management

## Activity 1.5 Refine characterization of bean growing environments using biophysical and socio economic data

#### Achievements

- The African bean database including data on 57 variables for 96 bean production areas was revised and analyzed the database is ready for distribution to GIS practitioners and a draft of an atlas has been submitted to publication
- Information on the distribution of bean seed types has been analyzed and published with the expectation that it will better enable breeders to target new varieties
- Separate cultivation of beans by men and women farmers has implications for food security varietal choice and the intensity of production
- Among Ugandan farmers the consumption of beans fluctuates in accordance with its availability and that of other foods
- While bean stem maggot is recognized across Africa as the most important main season pest of bean surveys in Malawi have shown that aphids are more challenging to the winter crop and that farmers have less knowledge of potential control measures for these pre harvest pests than for bruchids in stored beans which are therefore better controlled

The bean database and atlas for Africa

Contributors	CA Eledu C Wortmann
Sponsors	CIDA SDC

The bean database for Africa was updated and information for 57 variables and 96 bean production for sub Saharan Africa was further analyzed The major cropping systems for bean production are the maize bean intercrop and sole crop Calima and red seed types of varying sizes are the main seed types produced (Table 4) but other types are widespread at lower intensity or are very important locally. The importance of women in bean production is apparent (Map 1) The main constraints to bean production were determined to be low soil N and P angular leaf spot anthracnose and bean stem maggot (Table 5) water deficits are also of major importance. The importance of root rots continues to increase and variation in their importance can be largely explained by variations in population density (PD) and intensity of bean production (IBP).

Root rot importance =  $1.62 + 0.000944 * PD + 0.090 * IBP R^2 = 0.53$ 

Alternative production research strategies are proposed for areas considered to be of high versus low potential for bean production. For high potential areas emphasis should be on improved management and efficiency of use of soil N and P and IPM or resistance to major diseases (e g angular leaf spot anthracnose and root rots) and bean stem maggot. For low potential areas severely constrained by water deficits or the low pH complex emphasis should be on improved management of and tolerance to water deficits or the low pH complex IPM or genetic improvement for management of bean stem maggot angular leaf spot and locally important insect pests and diseases.

Seed category	Eastern Africa	Southern Africa	
Calima	650	90	
Red Small and medium	510	160	
Red large and kidney	230	120	
Yellow and tan	290	90	
Cream	240	120	
Navy	190	120	
White large and medium	150	90	
Purple	150	120	
Black	100	30	

Table 4 Estimated area (000 ha) sown annually to nine categories of bean seed types

Constraint	Sub Saharan	Eastern	Southern
	Africa	Africa	Africa
N deficiency	389 9	26, 6	125 2
Angular leaf spot	384 2	281 3	93 5
P deficiency	355 9	234 2	120 4
Anthracnose	328 0	247 4	69 8
Bean stem maggot	297 1	194 4	96 4
Bruchid	245 6	163 0	77 6
Root rot	221 1	179 8	310
Common bacterial blight	220 4	145 9	69 8
Exchangeable bases	220 0	152 7	65 8
Aphids	196 9	136 3	58 9
Rust	191 4	118 7	72 4
Bean common mosaic	184 2	144 6	29 9
Halo blight	1813	1219	56 4
Ascochyta blight	169 2	129 4	34 2
Al/Mn toxicity	163 9	97 5	60 3
Water deficit mid season	158 0	1198	34 7
Water deficit late	144 3	100 4	42 3
Helicoverpa	135 5	90 6	41 6
Ootheca	116 4	76 0	35 8
Floury leaf spot	113 7	89 7	14 5
Maruca	1126	74 9	35 3
Clavıgralla	102 7	64 9	36 0
Water deficit early	93 7	71 0	176
Thrips	<b>87</b> 0	55 2	29 4
Fusarium wilt	74 2	56 9	13 7
Web blight	59 5	27 4	34 1
White mold	54 4	39 2	117
Charcoal rot	53 2	38 6	10 1
Scab	52 9	38 6	76

Table 5Constraints to bean production in sub Saharan Africa ranked in descending order of<br/>importance ( 000 t yr 1)

Estimates assume that most commercial varieties have a yield potential of 3000 kg / ha that losses associated with high moderate and low ratings are 200 100 and 25 kg/ha and that yield potential with intercropping is reduced by 60%

Contributors	S David and S Kasozi
Sponsors	CIDA and SDC

Surveys conducted between 1995 1997 in 4 villages in Nabongo Parish Mbale District Uganda among female and male bean farmers and selected households show an emerging trend in the commercializing bean growing environments of Eastern Africa While most farm families surveyed cultivate beans on household plots personal plots belonging to either the wife or husband or both were found in 28 35% of cases

The motive for women's personal plots is to provide income (95%) and food for the family (70%) whereas men mainly grow beans as a cash crop Wives plots contributed the bulk of beans consumed by the household in a significant number of cases 65% in one study and 18% in a second survey where the sample consisted equally of women in monogamous and polygynous marriages. Men's personal plots were the principal source of beans in only 5% of households interviewed in two surveys. The majority of men who grew beans in 1994a used less than 20% of their harvest (55%) or none (9%) to feed their households whereas half of the women who harvested beans from personal plots sold none.

While the size of men s and women s personal plots are nearly equal in season B men on average plant a greater number of plots of a larger size in the main growing season due to their better access to labor land and time (Table 6) Men also plant fewer varieties than women and concentrate on commercial seed types (*K20* and *Kanyebwa*) while women sow varieties both for home consumption and sale (*K20 Kanyebwa* and *White Haricot*) While on average men make more money from independent bean production women's smaller earnings appear to contribute more to daily household subsistence food and household necessities (40%) medical expenses (30%) clothes school related expenses and personal items (20% each) Future questions that need to be investigated in Uganda and elsewhere include what are the implications of introducing high yielding bean cultivars for women's autonomous bean production? In a situation where beans are grown on both household and personal plots who benefits from the yield advantage of independent female producers?

	Season	Women (N=20)	Men (N=11)
Mean number of plots	А	15	26
·	В	10	10
Mean number of varieties sown	А	18	12
	В	18	11
Mean quantities planted (kg)	А	157	21 0
	В	150	15 0
Mean area planted (acres)	А	05	07
• • •	В	0 5	05
Mean income	А	\$15	0د\$
	В	\$12	\$11

### Table 6Characteristics of independent bean production by women and men farmers in MbaleDistrict Uganda

#### Basline survey on bean consumption patterns

Contributors	S David and S	Kasozi
Sponsors	CIDA and SDC	

A second baseline survey on food intake in sentinel impact sites in Mbale (Nabongo Parish) and Mukono (Lugala Parish) Districts of Uganda provided data on consumption patterns during a mid season period (September 1996) The first round of the food intake survey conducted in June 1995 provided data on consumption during the immediate post harvest period Most Ugandan farmers experience severe food shortages before harvest 1 e between April and June and November December

As Table 7 shows beans constitute an important relish in both study sites although they play a more dominant role in the Nabongo diet. The availability of fish in Lugala means less dependency on beans as a source of protein. Low bean consumption in Nabongo in September reflects a shortage among some households and in others the availability of substitutes such as groundnuts and vegetables. The strategy among the latter households is to store beans at that time in anticipation of the period of food shortage starting in November when other relishes are scarce. Impact assessment studies will determine whether the frequency and amount of beans consumed especially during periods of food shortage increases with the introduction of higher yielding cultivars.

	Nal	oongo	Lugala		
	June (N=80)	September (N=40)	June (N=78)	September (N=48)	
Beans Meat/Chicken	76 13	2 9 1 5	3 s 0 5	3 1 0 6	
Fısh	08	06	41	36	
Vegetables	38	7 5	13	36	
Groundnuts	08	44	58	32	

### Table 7 Relishes consumed by households in Nabongo and Lugala Parishes Uganda (mean number of meals per week)

#### Diagnostic studies on bean insect pests in Malawi

### ContributorSally Ross (DFID/DARTS)SponsorsDFID and GoM

Progress continued to be made with respect to improving the knowledge of bean pests in Malawi in southern Africa to complement field information learned earlier in Eastern African countries that has proven useful in setting reserch priorities there. The key pests and their population dynamics were established for the winter (dry season) crop grown on residual moisture. Aphids (*Aphis fabae*) leafhoppers (*Empoasca* spp) and whiteflies (*Bemisia tabaci*) were most prevalent with aphid and whitefly attack varying according to planting date. In a survey of their perceptions in four ecologically distinct production areas farmers identified bean stem maggot (BSM) (*Ophiomyia* spp) bean foliage beetle (*Ootheca* spp) and aphids as their primary pre harvest pests. While BSM is the most significant pest of summer season rain grown production aphids present a heavy challenge to winter beans produced on residual moisture. These pre harvest pests remain largely uncontrolled due to lack of knowledge of potential control measures and financial constraints. The majority of farmers reported that bean bruchids which caused serious damage in their stores were better controlled as knowledge of post harvest cultural control practices is greater.

#### Output 2 Germplasm with relevant traits developed and used widely in Africa

#### Activity 2.1 Targeting of bean germplasm

#### Achievements

- The DSSAT Drybean model was used to test bean ideotypes early maturing varieties gave most yield and stability in those rainfall zones more stressed by water deficits
- Characterization of pathogenic diversity in angular leaf spot (ALS) isolates identified in addition to the Andean and Mesoamerican groups an Andean sub group of 12 races that attack a few Mesoamerican varieties
- Mixed occurrence of the main ALS pathogen groups and detection of the Andean sub group are significant distinguishing features of pathogen diversity between Latin America and Africa diversity information is being used to develop race maps for Africa

#### Water deficit stress in bean in eastern and southern Africa

Contributor Dr Belay Simane (AUA) Collaborator C Wortmann Sponsors CIDA SDC

Bean productivity is much constrained by water deficits in many production areas in eastern and southern Africa The DSSAT 3 Drybean model was used to analyze the effects of water deficits on bean using genetic coefficients of four cultivars including an early determinate type an early intermediate and late maturity indeterminate bush types. More than 2300 simulations were run using meteorological data from 19 locations. The late maturing ideotype (*Carioca*) gave highest yield in less stressful environments but its yield was the least stable (Table 8). In environments with more frequent and severe water deficits early maturing ideotypes had highest mean yield and their yield was most stable in all environments. Stress was most severe and frequent in the later stages of growth stress had the greatest effect on yield during podfill > early reproductive > vegetative stage.

Ideotype	Yield kg ha <sup>1</sup>	S D for vield	/ vield reduction	S D for reduction
Moderately low stre	ss_low_latitude n = 5	<u>80</u>		
Seafarer	2753	680	14 2	21 2
Rabia de Gato	2650	709	16 6	22 5
Kılvmukwe	3020	956	18 2	25 4
Carioca	ء359	1059	20 6	24 7
Moderate stress low	latitude, $n = 744$			
Seafarer	2259	894	29 9	27 6
Rabia de Gato	2307	875	27 3	27 5
Kılymukwe	2235	1185	35 9	33 7
Carioca	2450	1534	8 7 د	33 6
Severe and frequent	stress, low latitude r	n = 408		
Seafarer	1899	1079	42 6	32 7
Rabia de Gato	1925	1115	41 6	33 8
Kilymukwe	1778	1196	517	32 4
Carioca	1743	1323	58 0	318
Moderate stress, mic	<u>1 latitude, n = 520</u>			
Seafarer	2494	967	28 2	27 5
Rabia de Gato	2469	1001	30 6	27 1
Kılymukwe	2594	1142	30 4	29 5
Carioca	2704	1292	35 0	29 7
Severe and frequent	stress, mid latitude, r	n = 64		
Seafarer	1949	1153	2 د4	33 6
Rabia de Gato	1828	1047	47 2	30 3
Kılymukwe	1921	1281	52 2	32 0
Carioca	1999	1385	53 0	32 6

Table 8Mean yields and yield reductions (and SEs) due to water deficits for four bean<br/>ideotypes in five agroecological zones of eastern and southern Africa

# CollaboratorsR Buruchara and Bua BoscoLucia Afanador and Carlos Jara (IP 1)Dr Fina Opio (NARO)Ms Kijana Ruhebuza (INERA)Dr Charles Kisyombe (DARTS)SponsorsCIDA SDC USAID and national programs

Recent studies on a small number of isolates have shown that pathogen diversity of P griseola (ALS) in Africa closely corresponds to that of Latin America two pathogen groups corresponding to the Andean and Mesoamerican genepools of common bean that are in turn associated with the crop s two distinctive centers of diversity. In Africa the Andean bean genepool has been the more preferred but the two are commonly grown together. The current studies support national and regional breeding strategies for resistance against ALS through determining the extent of pathogen diversity in Africa its distribution how it relates to common bean genotypes and its likely evolution within Africa.

A total of 168 isolates from 6 countries were characterized this year using Random Amplified Polymorphic DNAs (RAPDs) analysis while 90 were characterized using virulence on the set of 12 ALS differential cultivars In RAPDs analysis 12 primers (OPA 01 OPA 02 OPA 03 OPA 04 OPA 10 OPA 11 OPA 18 OPC 01 OPC 02 OPE 03 OPF 01 OPH 08) which gave good degrees of polymorphism were used Not only were more isolates characterized this year but isolates from Ethiopia Kenya and Zambia were characterized for the fist time

Isolates could be categorized with either method in the two groups corresponding to the Andean and Mesoamerican pathogen genepools. On the basis of virulence on differential cultivars 37 races were identified from 90 isolates indicating wide pathogen diversity. Each race however was restricted to a few areas 7.5% of races were identified in only one country 18 9% in two and no race occurred more than 4 countries (Table 9). Comparison of virulence and RAPDs in characterizing *P* griseola was made on 45 isolates using data matrixes for the presence or absence of bands (in RAPDs) and compatible or incompatible reactions. Dendrograms were created using the TREE program of NTSYS pc (version 1.80). The 45 isolates could be grouped into Andean (27) and Mesoamerican (18) groups in exactly the same way (in identity and in number) using either method.

However when using virulence a novel sub group of Andean isolates was identified with isolates capable of producing compatible reactions on one but not more than three Mesoamerican differential cultivars This confirms preliminary results obtained last year. Nineteen isolates out of 90 characterized by virulence belonged to this class and came from Ethiopia, Rwanda and Uganda (Table 9) Occurrences of this class seem unique to Africa indicating a major difference in pathogen diversity of P griseola with Latin America Equally important is the large number of races (12) represented and their occurrence in 3 countries. It is suggested that this class represents a divergent form of co evolution with the bean host from that observed in Latin America Being primarily Andean (by virulence and RAPDs) the pathogenicity of the isolates to Mesoamerican genotypes may have evolved in Africa probably due to growing together of the two bean genepools Both Andean and Mesoamerican groups of isolates have been found (combining data from the last two years) from all countries and in some cases at the same site All isolates characterized this year from Malawi and Kenya belonged to the Mesoamerican pathogen group probably because these isolates were obtained only from small seeded cultivars This again emphasizes the relationship between the host and pathogen genepools rather than a mere reflection of existing diversity

Pathogen genepool	Race		Number	of isolates c	orrespondi	ng to a spo	ecific race	
		Uganda	Rwanda	Ethiopia	Malawı	Kenya	Zambia	Total
Andean	14-0	2	3				1	6
	30-0		1				5	6
	31-0						1	1
	47-0	1						1
	62 0			1				1
	63-0	2						2
Sub total	6							17
Andean sub-class (Novel)	63 1	2					_	2
• •	63 17	I						1
	<b>&gt;</b> 6 32			1				1
	57 32			1				1
	59 32			2				2
	63 32			4				4
	62 33		1					1
	63 53		1	1				2
	31.56	1						1
	<b>5</b> 9 56	ł						1
	63 36			1				1
	63 37	l		1				2
Sub total	12							19
Mesoamerican	37							1
	77		1					1
	21 7		1					I
	23 7		1					1
	317	2	1				1	4
	3 39					1		1
	31 39	5	1		4	6		16
	21 39				3			3
	61 39	1			2			3
	63 39	1			4			5
	31-47	1						1
	31 23				1			I
	63-47				1		1	2
	59 47	1						1
	31-63	1						1
	<b>5</b> 9 <b>5</b> 5	1						1
	31 55					5		5
	63 55	2		1				
	63-63	3						3 3
Sub total	19							54
Total	37							90

 Table 9
 Pathogen diversity of 90 Phaeoisariopis griseola isolates from 6 African countries characterized by virulence on the set of 12 ALS differentials

Categories of genepool determined on the basis of virulence on the set of 12 Andean (6) and Mesoamerican (6) differential cultivars Novel class are Andean isolates which attack one or up to 3 Mesoamerican differentials Race denomination is obtained by adding the binary values of susceptible Andean and Mesoamerican differentials the two values are combined but distinguished by a hyphen

#### Activity 2.2 Germplasm to address African production constraints

#### Achievements

- CIAT and national bean materials were identified with resistance to both Andean and Mesoamerican pathogen groups of angular leaf spot (ALS) the value of using characterized diversity selectively in germplasm evaluations was confirmed
- Four medium/large seeded Andean and 24 small seeded Mesoamerican lines exhibited good tolerance to both Andean and Mesoamerican local strains of ALS some of these lines are also resistant to BCMNV and outyielded released varieties
- One hundred and fourteen lines combined resistance to the virus diseases BCMV and BCMNV with good yield potential and several large seeded BCMV/BCMNV resistant lines with export potential entered pre release multiplication with Uganda Seeds Scheme
- Eight lines were identified as resistant to common bacterial blight (CBB) five of which outyielded MCM 5001 46 lines had good tolerance to CBB and some were also resistant to BCMNV
- Well adapted lines have been identified with resistance or good tolerance to two or three of the important biotic constraints BCMNV ALS and CBB
- A total of 748 entries from CIAT and national sources were evaluated for resistance to Pythium and Rhizoctonia root rots none was resistant but 122 gave an intermediate reaction Promising materials were re evaluated and 39 were distributed to partners
- Sixty four entries were confirmed as highly resistant sources against anthracnose and 24 climbing bean entries were selected for regional distribution
- Significant varietal differences in tolerance to BSM were observed in Malawi and three recently released varieties showed high levels of tolerance
- Two bean varieties consistently showed tolerance in Malawi to both low P and low N constraints
- A wide range of germplasm was evaluated on station and on farm in Malawi and several promising lines were identified

Notable improvements in yield *per se* over local cultivars/landraces have been recorded by many of the large number of CIAT derived lines introduced and released by NARS in Africa over the last ten years Recent introductions particularly to Eastern Africa, have not maintained the same momentum in yield improvement. We are now emphasizing the development of well adapted lines with single and in particular multiple resistance against the principal biotic and abiotic constraints that can be used by NARS to improve the yield stability of new cultivars released to farmers. In this section we report on the identification of sources of resistance to important disease insect and soil fertility constraints and on the improvement of breeding materials for single and multiple resistances along with yield

Use of Andean and Mesoamerican race groups of P griseola in screening germplasm for angular leaf spot resistance

#### Contributors R Buruchara B Bosco Sponsors CIDA SDC

Based on results obtained in pathogen diversity studies of P griseola in Uganda isolates representing the Andean and Mesoamerican genepool were selected and used to evaluate germplasm and breeders materials against ALS under screenhouse conditions. Three Andean and 4 Mesoamerican isolates were selected for their complementarity in pathogenicity on the 12 ALS differentials if mixed together the Andean isolates attack the 6 Andean differentials while the Mesoamerican isolates attack all 6 Mesoamerican differentials. Some entries gave susceptible reactions to Mesoamerican isolates while being resistant to Andean and vice versa (Table 10) Clear examples emerged where entries susceptible to Mesoamerican isolates were small seeded genotypes but those resistant to the same (Mesoamerican isolates) were large seeded genotypes and vice versa.

Entries previously evaluated under field conditions and identified to be resistant to ALS were re evaluated in the screenhouse against the two pathogen diversity groups inoculated separately Of the 33 IBN 94 and 27 SOH Rwanda entries previously screened and rated as resistant only 13 IBN 94 and 20 SOH Rwanda were resistant to both isolates In the VIFURE nursery (ex CIAT) of 147 potential sources of resistance to different constraints 13 entries had a resistant reaction ( $\leq$ 3) to both isolates 36 were resistant to Andean isolates 25 were resistant to the Mesoamerican isolates while most were susceptible to both pathogen groups These results demonstrate the importance and need to use selectively the known pathogen diversity of *P griseola* in evaluating germplasm or breeding materials The challenge however is how to ensure that appropriate diversity is used

			Disea	ise severity
Entry	Seed Size	Nursery	Andean Isolates	Mesoamerican Isolates <sup>y</sup>
AB 136	S	VIFURE	3	9
BAT 304	S	VIFURE	4	9
Beldakmı RR 6	S	VIFURE	4	9
Berly	S	VIFURE	3	9
Carioca	S	VIFURE	د د	9
Catrachita	S	VIFURE	4	9
DOR 309	Š	VIFURE	4	8
Bola 60 Dias	L	VIFURE	9	3
PVA 800A	L	VIFURE	9	3
G 16140	L	VIFURE	7	3
UBR(83)4/20	L	Advanced Lines	9	3 5
UBR(93)4/30	L	Advanced Lines	75	4
DB86/16	L	Advanced Lines	9	4
UBR(93)4/25	L	Advanced Lines	75	4 5
AFR 706	L	Advanced Lines	9	3
MCM 5001 (Check)	S	Released variety	9	9
Kanyebwa (Check)	L	Released variety	8	9

Table 10Reaction of selected large and small seeded lines to inoculation with a mixture of<br/>Andean (3) and Mesoamerican (4) isolates of Phaeoisariopsis griseola under<br/>screenhouse conditions Kawanda 1997

Based on a CIAT scale of 1 to 9

Entries Some of IBN and VIFURE entries screened

Mixture of 3 Andean isolates each represented in the inoculum at concentration of  $2 \times 10^4$  conidia per ml

<sup>y</sup> Mixture of 4 Mesoamerican isolates each represented in the inoculum at a concentration of  $2 \times 10^4$  conidia per ml

Development of bush bean lines with resistance to African strains of angular leaf spot (ALS)

Contributor	H Gridley
Collaborator	R. Buruchara
Sponsors	CIDA SDC

Prior to 1996b we had conducted field screening for ALS resistance amongst lines introduced from CIAT Cali in the core collection and IBN 94 and in BCMNV resistant lines bred in Uganda However as both Andean and Mesoamerican ALS strains are endemic in the field (see section 2 I above) the lines selected previously were inoculated in the screenhouse with known strains of ALS (derived from single spore isolates) using a randomized block design with two replicates to determine the exact nature of the recorded field resistance or tolerance

In a first such screening 32 selected medium/large seeded lines were markedly more susceptible to the mixture of Andean strains (Table 11) No resistance was detected to either mixture of strains but 11 and 21 lines were tolerant to the Andean and Mesoamerican strains respectively (Table 11) Four lines were notably superior to both strains viz UBR(93)1/12 UBR(93)4/22 UBR(92)4/29 and AFR 707 (Table 12) all except the second line outyielded CAL 96 although not significantly ( $\leq P \ 0 \ 05$ ) and the lines coded UBR are resistant to BCMNV

In a second such screening 43 small seeded Mesoamerican lines which had shown resistance in the field were notably more resistant than the 32 Andean lines to the both sets of strains and were marginally more susceptible to the Mesoamerican strains. This trend was emphasized with a greater frequency of lines resistant to the Andean strain (39) compared to 26 for the Mesoamerican strains. We identified 24 exceptional lines with combined resistance to both sets of strains 21 of these lines outyielded MCM 5001 five significantly and the 17 coded UBR are resistant to BCMNV (Table 12)

We have successfully identified resistance to the Mesoamerican strains in Mesoamerican lines but so far found tolerance to Andean strains only amongst Andean lines (Table 11) Failure to identify the latter may necessitate transferring the Andean resistance in Mesoamerican lines to Andean lines via intergene pool crosses this has been initiated

Line code <sup>1</sup> UBR(93)1/2 4/17 20	And 40 90 85	Meso 3 5 4 5	Yıeld <sup>3</sup>	Line code <sup>1</sup> DB 215/21614	And 4 0	Meso	Yıeld <sup>3</sup>
4/17	90			DB 215/21614	10		
		4 5	142		ŦV	5 5	43
20	8 o		1 7 44	15	90	50	43
-		35	92	UBR(95)6	80	4 5	84
22	4 5	4 5	84	7	90	55	69
26	90	5 0	113	)	90	4 5	102
30	)0	4 0	156*	DB 201/76/7	80	45	76
33	<b>S</b> 0	4 5	156	1	70	40	90
1/4	70	4 0	101	86/16	7 5	40	76
4/4	22	<b>5</b> 0	137	17	5 5	40	81
5	60	4 5	102	DB 202/ 5	2 2	40	nt
6	)0	40	115	200/ 1	60	5 5	nt
9	90	45	119	11	70	5 5	nt
31	70	50	111	UBR(92)4/29	40	35	127
1/15	55	20	82	AFR 707	45	40	102
4/18	75	5 5	83				
25	)0	4 5	74	Mean	74	46	
34	90	6 5	156				
36	90	50	45	SED	0 72	1 05	

Table 11 ALS ratings from artificial inoculation in the screenhouse and yield (% CAL 96<sup>3</sup>) at one site in 96b of 32 medium or large seeded bush lines ( $\geq 30g/100$  seeds) in Uganda

<sup>1</sup> Lines with UBR code resistant to Bean Common Mosaic Necrosis Virus

<sup>2</sup> ALS ratings on a scale of 1 9 where 1 3 = resistant 4 6 = tolerant 7 9 = susceptible Meso/And ratings from reaction to local Mesoamerican and Andean strains respectively

<sup>3</sup> Yield data as a percentage of CAL 96 taken as 100 in trials evaluating lines selected for ALS tolerance
 \* line with a significant (P≤0 05) vield increase over CAL 96
 No yield data for these lines

	ALS 1	atings			ALS	S raungs	
Line code <sup>1</sup>	And	Meso	Yield <sup>3</sup>	Line code <sup>1</sup>	And	Meso	Yield <sup>3</sup>
G 12800	3 0	30	110	UBR(92)13/4	3 0	10	142
G 4830	2 5	15	145	11	20	15	162*
G 3474	40	30	151	13	20	10	102
FEB 181	25	20	110	18	15	10	110
184	2 0	2 5	172	22	2 5	10	122
199	2.0	2 5	147	23	2 5	10	175*
SEA 7	" >	30	192	0د	2 0	2 0	147
DOR 725	40	22	105	32	25	2 5	145
849	<b>5</b> 0	5 S	165*	33	2 5	15	165*
629	40	30	120	40	2 5	2 5	175*
640	4.0	30	127	25/3	20	2 5	102
644	د د	30	172*	4	20	2 5	127
660	4 5	3 5	127	11	10	2 0	87
664	40	3 5	135	13	30	2 5	117
682	50	60	137	FEB 181	2 5	2 0	110
SEA 13	<b>5</b> 0	20	147	199	20	2 5	147
FEB 184	20	15	122	DOR 745	4 5	30	193*
DOR 633	4 5	3 5	176*	640	40	30	127
747	5 0	30	[84*	644	3 5	40	172*
UBR(93)43/1	55	15	102				
8	55	65	112				
12	15	20	80	Mean	د 3	28	
UBR(92)9	35	25	110				
UBR(92)11	2 0	2 5	82	SED	1 07	1 13	

Table 12ALS ratings from artificial inoculation in the screenhouse and yield (% of MCM5001 ) at one site in 96b of 43 small seeded bush lines (<29g/100 seeds) in Uganda</td>

<sup>1</sup> Lines with UBR code resistant to Bean Common Mosaic Necrosis Virus

<sup>2</sup> ALS ratings on a scale of 1 9 where 1 3 = resistant 4 6 = tolerant 7 9 = susceptible

Meso/Ad ratings from reaction to local Mesoamerican and Andean strains respectively

Yield data as a percentage of MCM 5001 taken as 100 in trials evaluating lines selected for ALS tolerance

\* line with a significant (P≤0 05) yield increase over MCM 5001

3

Development of lines with resistance to bean common mosaic virus (BCMV) and bean common mosaic necrosis virus (BCMNV)

Contributor	H Gridley
Collaborator	Dr Theresa Sengooba (NARO)
Sponsors	CIDA SDC NARO

Recently the necrotic strains (NL3 NL5 and NL8) of BCMV that cause black root or systemic necrosis in plants carrying the dominant I gene have been recognized as a new virus termed bean common mosaic necrosis virus (BCMNV) The others or soft strains that only induce mosaic symptoms in non I gene plants retain the original name of bean common mosaic virus (BCMV) As we have been incorporating recessive resistance genes into lines that confer resistance to both viruses reference here to BCMNV resistance denotes resistance to both

This year we yield tested 161 BCMNV resistant bush lines selected from segregating populations with a range of seed types but with increased attention to those with desirable market and export potential i.e. large and medium seeded calima sugar and red types. Although 114 (71%) lines had yields equivalent to the controls significant ( $P \le 0.05$ ) increases were limited to three lines (Table 13) Two of these were large seeded lines in the PBR 97a significantly outyielding CAL 96 by 67% and 98% in this one environment test

Eleven BCMNV resistant large seeded bush lines comprising four Calima two Canadian Wonder and five Sugar types were identified with a consistently superior yield to CAL 96 These have been passed simultaneously to the Ugandan National Bean Programme for yield evaluation in advanced yield trials and the Ugandan Seeds Scheme for pre release multiplication. The five sugar lines were compounded into a multiline which is to be recommended for release in 1998

Tnal <sup>1</sup>	Number ot lines	Seed size <sup>2</sup>	No environ ments	Yield performance <sup>3</sup>				
			Yield (1	(g/ha)	Nu	mber of lines		
			<u> </u>	Range lines	Control	= control	>s control	
ABR 96B	37	Medium/ Large	3	599 955 SED {	<b>888</b> 37 4	28	0	
PBR 96bB/ IBR 97a	18	Medium/ Large	4	578 1280 SED 9	950 96 5	11	0	
PBR 96b	31	Small	l	475 1755 SFD 1	1350 د 08	12	1 (167)	
IBR 97a	16	Small	1	777 1577 SED 1	1155 92 0	15	0	
PBR 97a	47	Large	1	95 1507	761	46	2 (67/ 98/\)	
	12	Small	1	322 1431 SED 22	1586	2	0	
Total	161					114	3	

# Table 13Mean yield over one or more environments of bush lines with resistance to Bean<br/>Common Mosaic Virus (BCMNV) from 96b to 97a in Uganda

<sup>1</sup> PBR/IBR/ABR preliminary intermediate and advanced yield trials respectively c aluating BCMNV resistant lines

<sup>2</sup> Seed size small  $\leq 29_{\odot}/100$  seeds medium/large  $\geq 30g/100$  seeds <sup>3</sup> Output CAL 0( for and we could get  $\lambda$  (CAL 500) for a

Controls CAL 96 for medium/large seeded and MCM 5001 for small seeded lines

= >s respectively number of lines with yields not differing significantly ( $P \le 0.05$ ) from the control and with significant ( $P \le 0.05$ ) yield increase over the control

SED standard error of a difference

#### Development of bush bean lines with resistance to common bacterial blight (CBB)

### Contributor H Gridley Sponsors CIDA SDC NARO

The identification of good sources of CBB resistance has proved elusive Accordingly prior to 1996b we conducted field screening for CBB resistance amongst lines introduced from CIAT Cali in the core collection and the IBN 94 and noted lines amongst those bred for BCMNV resistance in Uganda with below average ratings for CBB tolerance in the field Sixty four lines with superior CBB ratings from these sources were selected for artificial inoculation (using a randomized block design with two replicates) in the screenhouse

Only 11% of the lines were susceptible (Table 14) proving that the field screening had been effective in identifying resistant and tolerant lines Three lines UBR(92)13/4 UBR(92)24/14 and DB 190/73 in the more tolerant group II are also resistant to BCMNV Of the eight resistant lines two yielded less than MCM 5001 six outyielded this cultivar one (FEB 197) doing so significantly ( $P \le 0.05$ ) (Table 14)

Table 14CBB ratings from artificial inoculation of 64 bush lines grouped into four resistance<br/>classes and line codes CBB ratings yield (% MCM 5001²) at one site in 96b and seed<br/>characters of eight resistant lines in Uganda

Summarv o	Summary of CBB ratings <sup>1</sup> for all 64 lines			Eight Resistant Lines					
Resistance Class	Rating range	Frequency of lines (/)	Line code	CBB rating	Yıeld <sup>2</sup>	Seed	characters		
						Weight <sup>3</sup>	Colour/type		
Susceptible	(≥7 0 9 0)	7 (11/)	AND 1070	2 5		21	Cream		
Tolerant I	(≥51 ≤6))	11(1//)	FEB 185	30	121	21	Carioca		
Tolerant II	(≥3 1 ≤> 0)	J8 (J9/)	DOR 745	s 0 c	112	22	Red		
Resistant	(10 ≤30)	8 (13/)	DOR 848	30	122	20	Red		
			DOR 682	22	132	20	Blacl		
			FEB 176	30	84	23	Cream		
			SEA )	15	104	22	Cream		
			FEB 107	30	141	27	Black		
			<u>Control</u> Kanyebwa SED	90 186	nt				

<sup>1</sup> CBB ratings on a scale of 1 9 where 1 3 = resistant 4 6 = tolerant 7 9 = susceptible

Yield data from trials evaluating lines selected for CBB tolerance and expressed as a percentage of MCM 5001 taken as 100

line with a significant (P≤0.05) yield increase over MCM 5001

nt Control cultivar not tested in vield trial

<sup>3</sup> Weight of 100 seeds

Contributor H Gridley Sponsors CIDA SDC NARO

From compilation of the above data on screening for BCMNV ALS and CBB we have identified the following 28 lines as having resistance or good tolerance to two or three of these biotic constraints with none yielding significantly less than their appropriate control

#### ALS+CBB+BCMNV

UBR(92)13/4 a small brown seeded combined resistance to BCMNV with resistance to both ALS strains and good tolerance to CBB

#### ALS+CBB

five small seeded lines combined resistance to CBB with resistance and/or good tolerance to both ALS strains

#### ALS+BCMNV

- one medium seeded and two large seeded lines combined resistance or good tolerance to both ALS strains with BCMNV resistance
- 17 small seeded brown Carioca or white lines combined resistance to both strains of ALS with resistance to BCMNV

#### CBB+BCMNV

two lines combined good tolerance to CBB with resistance to BCMNV

All lines had yields not differing significantly from their appropriate small or large seeded control and a number showed significant yield increases over these controls in one or two seasons (Table 15) In much of the region large seeded beans are preferred therefore the multiple resistance so far identified in predominantly in smaller seeded lines needs to be incorporated into larger seeded beans with consumer acceptable seed characteristics

We have received seventy four lines with resistance to more than one disease from NARS in Ethiopia, Kenya and Rwanda These lines together with multiple resistant lines from the CIAT breeding program are being multiplied for distribution to interested NARS in early 1998

Disease							
Combinations <sup>1</sup>	Line code	CBB	e ratings <sup>3</sup> ALS M/A	96a	s / control 96b	Weight	ed characters Colour/ type
ALS(A+M)/ CBB/BCMNV	UBR(92)13/4	40	3 0/1 0	159*	142		Brown
ALS(A+M)/	FEB 181	2 5	2 5/2 0	79	110	24	Carioca
CBB	FEB 199	3 5	2 0/2 5	16?*	147	20	Сапоса
	DOR /45	30	4 5/3 0	211	193*	22	Dark red
	DOR 640	3 5	4 0/s 0	176	127	<b>?</b> 0	Black
	DOR 644	د د	3 5/4 0	159	177	20	Black
ALS(A+M)/	UBR(93) 1/42	5	4 0/3 5		197*	31	Calıma
BCMNV	UBR(95) 4/12		4 5/4 5		84	39	Calıma
	UBR()2) 4/29		4 0/3 5		122	42	Calıma
	17 UBR small seeded lines <sup>6</sup>				(see table 4 <sup>6</sup> )		Brown/Carioca/ White
CBB/BCMNV	DB 190/73	40			103	20	White
	UBR(92)24/14	4 0			109	16	Brown

Table 15CBB and ALS ratings from inoculation in the screenhouse and yield (% control<sup>4</sup>) of<br/>bush lines with varying seed sizes and resistance or superior tolerance to two or<br/>more biotic constraints in Uganda

<sup>1</sup> ALS(A+M)/CBB/BCMNV angular leaf spot (Andean + Mesoamerican strains) common bacterial blight and bean common mosaic necrosis virus respectively

<sup>2</sup> Lines with UBR code resistant to Bean Common Mosaic Necrosis Virus

- ALS and CBB ratings on a scale of 1 9 where 1 3 = resistant 4 6 = tolerant 7 9 = susceptible ALS M/A ratings from a inoculation with local Mesoamerican and Andean strains respectively Yield data from trials evaluating lines selected for ALS or CBB tolerance at one site (Kawanda) in one or two seasons expressed as a percentage of a control (taken as 100) if small seeded (≤29g/100 seeds) / of MCM 5001 if large seeded (>30g/100 seeds) / of CAL 96
  - \* line with a significant (P≤0 05) yield increase over the appropriate control
- <sup>5</sup> Line not screened for the disease or not yield tested
- <sup>6</sup> Lines with a seed weight of  $\leq 29g/100$  seeds ALS ratings and yield in 96b given in table 4 the lines with seed types/colours of brown or Carioca or wh te
- 7 Weight of 100 seeds

## Contributor R Buruchara B Bosco Sponsors CIDA SDC USAID NARO

A total of 748 entries from the Core Collection (367) IBN 94 (3) VIFURE nursery (147) SOH Rwanda collection (145) and components of mixtures from south west Uganda (86) were evaluated for their reaction to Pythium and Rhizoctonia root rots Pythium is the most important root rot disease in the eastern Africa highlands Screening was based on artificial inoculations in wooden trays separately for *Pythium* spp and *Rhi octonia solani* pathogens

Despite the two soilborne pathogens often occurring together in nature evaluating against them separately gave better results None of the 748 entries gave a resistant reaction ( $\leq 3$ ) About 12% 10% and >3% of the Core Collection VIFURE and SOH Rwanda germplasm respectively gave intermediate reactions (>16 9) (Table 16) and some of these have performed well under field conditions Most entries were susceptible About 75% of entries rated as intermediate were small or medium seed types — consistent with previous observations that very few large seed types have good levels of resistance That one third of SOH Rwanda materials so far evaluated gave an intermediate reaction may be related to the importance of root rots in Rwanda and the likelihood that selection for tolerance is occurring in local mixtures grown. As few entries have good levels of resistance the increasing frequency and severity of root rots is likely in the long run to influence genetic composition and reduce its diversity.

		Disease severity classes					
Nursery	Entries	Resistant (≤ 3)	Intermediate (3 1 6 9)	Susceptible (7 9)			
Core Collection	367	0	43	324			
IBN	3	0	3	0			
VIFURE	147	0	14	133			
SOH	145	0	49	96			
Local Mixtures (Uganda)	86 (components)	0	8	78			
Total	748	0	117	631			

Table 16	Response of entries drawn from various nurseries to artificial inoculation with Pythium
	spp and Rhi octomic solani under screenhouse conditions Kawanda 1997

Contributor	R Buruchara
Collaborators	Leontine Uwamariya Domitile Mukankubana and Augustine Musoni
	(ISAR) Tesfaye Beshir (LAR)
Sponsors	CIDA SDC USAID

Sixty four of the 100 entries considered to be potential sources of resistance to anthracnose in Latin America were evaluated for three seasons at the high altitude station of Rwerere Rwanda in collaboration with the national bean program. At Rwerere two of the previously resistant local varieties Ngwinurare (climber) and Urigeri (bush) have in the last three years become very susceptible to anthracnose Only G 21212 gave a susceptible reaction (rating of 7) G 22494 G 1451 and G 22132 had an intermediate reaction, while G 13613 G19182 and G 5150 gave a resistant reaction all others were highly resistant. The levels of anthracnose in two seasons was good (rating of 8 5 on susceptible checks) but slightly lower in the third season (rating of 6 5). Twenty four climbing bean entries were proposed and contributed to form part of the Regional Anthracnose Nursery under the coordination of an ECABREN sub project led by Ethiopia G 877 (bush) and G 13627 (climber) were used in crosses to improve resistance of Urige i and Ngwinurare respectively in Rwanda

Screening for Resistance to BSM in Malawi

Contributor	Sailv Ross (DFID/DARTS)
Sponsors	DFID GoM

A trial at Chitedze containing 17 varieties was evaluated entries included lines showing resistance over the last two years as well as the six varieties released by the BIP two local checks and a control treated with Gaucho (Imidacloprid) insecticidal seed dressing. Resistance was evaluated largely with reference to per cent mortality due to BSM insect numbers per healthy plant and yield

Levels of infestation were higher where there was an average of 7 2% and a maximum of 35% mortality due to BSM Varieties showed significantly different mortalities (Table 17) Performance was generally good with four of the released varieties (A 197 CAL 113 CAL 143 and DRK 57) and three of the lines previously showing promise (G 22258 Mlama 127 and PAD 3) being subject to significantly lower levels of mortality due to BSM than the untreated Nasaka control Furthermore A 197 CAL 113 and Mlama 127 showed significantly lower levels than the seed dressed control

Yield was very strongly negatively correlated with per cent mortality attributable to BSM (r = 0.767 p = 0.001) confirming that BSM attack significantly reduces yields. However, both DRK 57 and Mlama 127 produced similar yields to the control despite their low mortalities. Mlama 127 appeared poorly adapted in all Chitedze trials despite performing adequately or above average in other areas of the country (see multi-locational PBYT).

Variety	% total mortality	% mortality due to BSM	BSM /healthy plant	Yield (kg ha <sup>1</sup> )
A 197	0 7 <sup>d</sup>	0 7 <sup>d</sup>	1 7 <sup>bc</sup>	860 <sup>b</sup>
CAL 113	0 7 <sup>d</sup>	0 7 <sup>d</sup>	2 3 <sup>bc</sup>	881 <sup>b</sup>
CAL 143	4 0 <sup>d</sup>	18 <sup>d</sup>	1 5 <sup>bed</sup>	862 <sup>b</sup>
DRK 57	3 4 <sup>d</sup>	3 0 <sup>d</sup>	2 5 <sup>bc</sup>	600 <sup>d</sup>
G 22258	39 <sup>d</sup>	2 4 <sup>d</sup>	18 <sup>bc</sup>	725 <sup>bed</sup>
ZPV 292	8 7 <sup>bc</sup>	7 6 <sup>b</sup>	28	814 <sup>bc</sup>
Mlama 127	03	0 0	2 1 <sup>bc</sup>	553 <sup>d</sup>
PAD 3	38 <sup>d</sup>	2 3 <sup>d</sup>	2 5 <sup>bc</sup>	971
Canadian Wonder	47 3	34 7	29	209
Nasaka	14 2 <sup>b</sup>	9 9 <sup>6</sup>	2 5 <sup>bc</sup>	487 <sup>d</sup>
Nasaka + seed dressing	7 0 <sup>bcd</sup>	6 3 <sup>bc</sup>	0 8 <sup>d</sup>	522 <sup>d</sup>
Trial Mean	10 0	72	21	675
SE (±)	0 42	0 36	0 38	75 01
CV (%)	30 <sup>q1</sup>	29 <sup>sq1</sup>	18 <sup>sq</sup>	22
Significance (P)	≤ 0 001	≤ 0 001	≤ 0 01	≤ 0 001

Performance of 17 varieties screened for BSM resistance under field conditions at Table 17 Chitedze Malawi summer 1997

1 Variable means followed by the same letter(s) are not significantly different from each other at  $p \le 0.05$  (Duncan's Multiple Range Test) 2 <sup>sq1</sup> and <sup>sq</sup> indicate that the data has been sqrt+1 and sqrt transformed respectively

untransformed data is presented here

# ContributorsV AggarwalRowland Chirwa (DARTS)SponsorsDFIDGoM

Low soil fertility a widespread constraint that is especially important in bean production in Malawi is being addressing by identifying varieties tolerant to low levels of P and N by understanding and improving nitrogen fixation (BNF) and by developing suitable cultural practices to improve plant nutrition. Work in previous seasons established suitable field based screening techniques for low P and low N tolerance appropriate fertility treatments allow consistent screening without affecting overall fertility of the experimental site. This season two trials one each to screen for low P and low N followed on from the BILFA low P and BILFA low N trials of 1995/96

In the low P trial most of the 30 varieties had been selected from the previous years trial across countries. The trial a randomized complete block with three replications and four row plots was planted at Bembeke and Chitedze stations and with a farmer near Bembeke. No fertilizer was added at Chitedze or at the farmer's plot but at Bembeke a basal dose designed for low P screening was added (see above). Yields at Bembeke were much higher this year, while lower yields than last year at the farmer's plot could have been due to fertility depletion after two successive plantings without fertilizer. The highest vields were again produced by varieties known for their tolerance. XAN 76 RWR 221 ARA 4 and RWK 5. One new entry which also showed exceptionally good yields at all the three sites was G 2858 first introduced two years ago in the CIAT core collection (Table 18).

The low N trial comprised 20 entries 15 that performed best in last years trial and five local checks including a non-nodulating variety Ex Rico 23 The trial was planted at Bembeke research station and a farmer's field nearby At Bembeke a basal dose consisting of  $_{30}$  kg ha<sup>1</sup> of P 5 kg ha<sup>1</sup> of zinc sulfate and 30 kg ha<sup>1</sup> of K was applied no fertilizer was added to the farmer's plot. Crop growth and yields were very low at both sites (Table 19) possibly due to low nodulation similar results were obtained last year and application of starter N appears to be important for early crop establishment and nodulation. Varieties known from past work in Malawi and other countries such as RWR 221 produced the best yield at both sites.

	Ber	mbeke	Chitedze	Mean
Variety	Station	Farmer	-	
AFR 609	877	767	830	825
ARA 4	1221	732	929	961
RAO 55	1068	629	1100	932
RWR 221	1012	1223	784	1006
XAN 76	1252	741	1240	1078
RWK 5	1059	1024	793	959
Controls				
CAL 143	777	498	960	745
A 286	1281	964	779	1008
Phalombe	665	245	598	502
Mean	857	571	683	704
CV (%)				44
SE ± Location				13 5
Variety				103 2
Loc x Var				178 7
Significance Location				<0 05
Variety				<0 01
Loc x Var				<0 01

Table 18Yields (kh/ha) of selected bean varieties in the BILFA Low P trial at Bembekeand ChitedzeMalawi in the 1996 97 season

Table 19Yields (kg/ha) of selected bean lines in the BILFA Low N trial on station and in a<br/>farmer s field at Bembeke Malawi in the 1996 97 season

Variety	Station	Farmer	Mean	
ARA 4	321	212	267	
DRK 57	312	361	336	
RWR 221	466	306	386	
Ex Rico 23	95	80	88	
CAL 143	289	191	240	
A 286	367	163	265	
Phalombe	186	76	131	
Nanyatı	195	69	132	
Means	250	165	207	
CV (%)			35	
SE± Location			33 9	
Variety			29 9	
Loc x Var			42 2	
Significance Location			ns	
Variety			<0 01	
Loc x Var			<0 05	

Germplasm Improvement in Malawi

# Contributors V Aggarwal Rowland Chirwa (DARTS) Sponsors DFID GoM

A CIAT breeder is posted in Malawi to work with DARTS scientists under a bilateral project supported by DFID and the Government of Malawi Germplasm improvement in field nurseries included evaluation of segregating populations ranging from  $F_2$  to  $F_{10}$  generations germplasm lines and elite cultivars with resistance to diseases good seed quality (size and color) and high yield. The main sites were Chitedze (1100 masl) and Bembeke (1660 m) in central Malawi yield trials were also planted at Bvumbwe (1190 m) in the south and Meru (1279 m) in the north representing the other important bean growing ecologies.

Segregating materials ranging from  $F_2$  to  $F_{10}$  developed in Malawi from CIAT (IP 1) were screened in unreplicated plots under natural disease infestations. Selections were made for single plants or progeny rows depending upon stage of development of the material A total of 2491 breeding lines was evaluated 670 single plants or progenies were selected at Chitedze and 885 at Bembeke

A national Preliminary Bean Yield Thal (PBYT) of 55 materials was grown in the four ecological zones Yields were highest at Chitedze (1474 kg ha<sup>1</sup>) and lowest at Meru (550 kg ha<sup>1</sup>) these site differences being attributable to soil fertility and thal management (Table 20) Yields at Bembeke and Byumbwe were moderate with Bembeke being particularly affected by ascochyta blight and anthracnose Most high yielding entries were from the Mesoamerican gene pool FEB 192 DOR 815 and DOR 715 but FEB 192 produced a higher yield than the best check variety A 344 (*Mkhalira*) Among Andean types the released variety CAL 143 (*Napilira*) yielded the highest and LRK 34 was reasonably good A total of 27 varieties were selected for evaluation next year

A national Advanced Bean Yield Trial (ABYT) of 20 materials was grown at the same four sites Again, strong variation was evident in the performance of materials at different sites (Table 21) The Mesoamerican check variety A 286 (*Kambidzi*) yielded higher than the Andean check, *Napilira* and among test materials higher mean yields were also obtained from those belonging to the Mesoamerican gene pool Six Mesoamerican materials (notably SEA 4 FEB 196 and DOR 808) outyielded the Mesoamerican check, whereas only one (AFR 699) out of seven Andean types produced a higher yield than the Andean check Nine materials were selected for further tests. The higher yield potential of Mesoamerican types suggests that farmers should be encouraged to grow more of this type even though they are not large seeded.

		Seed	yield (k	g/ha)		AI	S diseas	e scores	(19)
Variety	BBK	BVM	CTZ	MRU	Mean	BBK	BVM	CTZ	MRU
FEB 192	1573	1505	2089	844	1503	9	8	8	1
A 344	1365	1807	1927	802	1475	6	7	2	1
AFR 706	984	1276	2492	1005	1439	9	9	8	1
DOR 815	1094	1578	2187	750	1402	9	8	8	1
DOR 715	708	1896	2073	813	1372	9	8	7	1
A 286	849	1281	1736	9 <b>64</b>	1207	8	8	9	1
SUG 131	1104	1021	1652	916	1173	6	7	3	2
DOR 802	615	1177	2158	62 <b>0</b>	1142	8	9	7	I
DOR 814	797	1652	1568	549	1142	9	9	8	1
BRB 170	844	1099	2147	454	1136	9	8	8	1
G 13856	198	219	431	297	286	7	9	6	1
Means	904	973	1474	550	975	7	8	6	2
CV (%)	23	40	24	34	31				
SE (±) Location					92 1				
Variety	149 5	277	249 2	153	106 0				
Loc x Var					210 9				
Signif Location					**				
Variety	**	**	**	**	**				
Loc x Var					**				

Table 20Performance of selected materials in Malawi s Preliminary Bean Tield Trial at four sites in<br/>the 1996 97 season

Key to sites BBK = Bembeke BVM = Bvumbwe CTZ = Chitedze MRU = Meru

Note **\*\*** Significant at P <0 01 ns = not significant

			Seed	ł yield (	(kg/ha)		AL	S disease	scores (	19)
Variety	r	BBK	BVM	CTZ	MRU	Mean	BBK	BVM	CTZ	MRU
DOR 7	02	913	1028	1437	990	1092	9	8	8	1
FEB 19	FEB 196		1513	1892	854	1294	8	8	7	1
DOR 7	05	715	1118	1287	1156	1069	9	9	7	1
SEA 12	2	899	1094	1697	809	1125	8	9	8	1
DOR 8	08	569	1167	1674	1170	1145	8	9	8	1
Patrys		847	889	586	931	813	6	4	2	1
SEA 4		1017	979	2254	1236	1372	7	9	8	1
BRB 1	77	760	819	1556	524	915	8	9	9	1
BRB17	2	910	931	1649	451	985	9	9	8	3
BRB 8	0	837	د99	1676	660	1042	8	9	8	1
36/6/1		1031	809	1335	566	5د9	7	8	6	6
RAA 1		778	551	1506	545	795	9	9	7	4
<b>EST</b> 10	)	549	02د	1244	882	744	8	9	9	1
Mlama	49	38	38	309	340	189	6	8	6	1
SUG 1	37	941	524	1274	580	<b>8</b> 30	8	9	7	2
SUG 1	38	629	337	1277	524	<b>6</b> 92	7	8	6	2
FOT 32	2	646	406	572	354	495	7	8	5	1
AFR 69	99	951	677	1504	757	972	7	8	4	1
Control	ls									
CAL 14		906	739	1203	712	<b>8</b> 90	5	7	3	1
A 286		684	1024	1283	1233	1056	9	8	8	1
Means		787	777	1362	764	<b>92</b> 2	8	8	7	2
CV (%)	)	28	2د	22	30	27				
SE ±	Loc					<b>4</b> 2 4				
	Variety	126	143 8	176 6	134 1	73 2				
	Loc x Var					146 4				
Signif	Loc					**				
~	Variety	**	**	* *	* *	**				
	Loc x Var					**				

Table 21Performance of selected materials in Malawi s Advanced Bean Yield Trial (ABYT)<br/>at four sites in the 1996 97 season

Key to sites BBK = Bembeke BVM = Bvumbwe CTZ = Chitedze MRU = Meru Note \*\* Significant at P <0.01 ns = not significant

# ContributorsV Aggarwal Dr R. Chirwa (DARTS)CollaboratorsMr J Scott (DFID/DARTS) Ms Martha Maideni (DARTS)SponsorsDFID GoM

On farm variety trials were repeated this year in Malawi two distinctly different bean seasons the summer rainfed crop and a winter crop grown on residual moisture in valleys. The on farm trials were grown under residual moisture by 45 farmers in the three extension areas of Kalira, Bembeke and Zidyana and in the summer by 120 farmers in 8 areas. In each area five trials were researcher designed and farmer managed (RDFM) and ten were farmer designed and farmer managed (FDFM). Since the RDFM trials had a fixed plot size yields were expressed in kg ha<sup>-1</sup> plot size and plant density of FDFM trials were unregulated and plot harvests from 100gm of seed per variety are reported.

Results from the winter series showed varieties differing in yields within each area with these differences being maintained across the areas unlike last year the three areas produced similar mean yields in the RDFM trials *Kambid\_i* and *Nasaka* produced the highest overall average yields with the latter being the better in FDFM trials (Table 22) Last year *Kambidzi* gave much the highest grain yield because its small size resulted in higher plant populations lower yields of this variety and *Mkhalira* another small seeded type were surprising Difficulty in interpreting results of FDFM trials raises questions as to whether there is value in reporting numerical data Farmers rated the two small seeded varieties *Kambid\_i* and *Mkhalira* highly for grain yield and *Nagaga* for leaf taste. In all areas farmers principal criterion for choosing a variety was yield and their lowest rating was on disease.

In the summer on farm trials yields were generally lower than last year all trials in one area were destroyed by bean beetle and two other areas were so severely affected by the generally high rainfall that data are not included here. The range in mean yields across varieties was especially high in the FDFM series (from 353 to 1236 kg ha<sup>1</sup>) *Kambid\_i* performed best in both FDFM and RDRM trials (Table 23) Farmers rated all varieties except Nagaga and Nasaka highly for yields their most important character. Nagaga was preferred also for its seed size and color. Farmers liking for Nasaka suggests that a bean variety of medium or large seed size with khaki color can be preferred despite low yields. All varieties were rated low for leaf taste this indicates either that this is not an important criterion or that farmers were unable to taste cooked leaves of a single variety due to the small quantities.

Variety		RDFM (kg/ha <sup>1</sup> )	FDFM (kg/100g sown)
Kambıdzı		1081	0 6
Nagaga		865	04
Nasaka		1008	0 7
Maluwa		620	0 5
Napılıra		800	0 5
Local		874	0 5
Sapatsika		539	04
Mkhalıra		809	0 5
Means		824	0 5
SE (±)	Location	36 8	0 1
	Farmer	88 9	
	Variety	71 5	0 1

Table 22Mean yields from researcher designed farmer managed (RDFM) and farmer designed<br/>farmer managed (FDFM) trials in Kalira and Bembeke areas<br/>Malawi in Winter 1996

Table 23Mean yields from researcher designed farmer managed (RDFM) and farmer<br/>designed farmer managed (FDFM) trials across localities in Malawi in Summer<br/>1996/97

Variety	RDFM (kg/ha <sup>1</sup> )	FDFM (kg/ha <sup>1</sup> )
Kambıdzı	843	1236
Nagaga	499	353
Nasaka	491	367
Maluwa	524	493
Napılıra	727	801
Local	454	354
Sapatsika	448	565
Mkhalıra	699	893
Means	586	633
SE (±)Variety	86	246

48

# Activity 2.3 Cost effective innovative methods for variety development

# Achievements

- The PRIAM project is supporting the breeding research of an expert farmer in one of its participating Ethiopian communities and his experiences are starting to change the outlook of the formal system
- A new collaborative research program on participatory bean breeding was designed with scientists from several ECABREN countries

Contributor	C Farley
Collaborators	Wubishet Adugna (MOA/Ethiopia) Ato Sisay (expert farmer) IAR
	L Sperling (SWI/PRGA)
Sponsor	Rockefeller Foundation IAR, MoA/Ethiopia

With the assistance of PRIAM team members (see Section 1.3 above) at IAR Nazreth Ethiopia, particularly an extension agent from MOA, work has been undertaken to support the breeding research of Ato Sisay an expert farmer in the community of Wolenchiti Over the last ten years Ato Sisay has developed three varieties of teff (*Eragrostis tef*) that perform near to or better than researchers varieties and more recently he has begun selecting sorghum materials from around Ethiopia in search of better varieties

With the advent of the PRIAM sub project he has received technical and methodological support from team members as well as from numerous other researchers who often leave impressed and even bewildered that he has demonstrated such insight skill and innovativeness without any formal schooling Ato Sisay s independent research experiences have been used to sensitize IAR researchers to the research potential and the abilities of farmers in general and his success has recently been highlighted in the national media including journals radio and television

In an additional activity bean breeders from Congo Ethiopia and Tanzania including individuals involved in the PRIAM met for two days to plan work in participatory plant breeding (PPB) A collaborative proposal was developed with assistance from the System Wide Initiative in PRGA

# Activity 2.4 Distribution of improved germplasm to network participants

# Achievements

- A first regional root rot nursery was constituted and distributed
- Two regional nurseries were distributed from Malawi to the national programs in the SADC region, and superior genotypes were identified

Formation of regional root rot nursery

# Contributor R Buruchara B Bosco Sponsors CIDA SDC

Following several evaluations of promising root rot resistant lines 39 entries were selected to constitute the Regional Bean Root Rot Nursery (Table 24) Some of these entries (DOR 633 FEB 181 DOR 755 RWSel 1) are also resistant to both Mesoamerican and Andean isolates of P griseola used in screening for ALS resistance. The nursery was distributed to collaborators in Kenya Rwanda and Uganda the three countries most affected so far by this relatively new problem. These entries can be used directly or as a source of resistance to improve preferred commercial but susceptible genotypes.

				Disease seve	nty (scale of 1 9)
_		Growth	• ×	<b>—</b> ·	
Entry	Seed Size	Habit	Origin <sup>y</sup>	Pythium root rot	Rhizoctonia root rot
EED 191	C	I	CIAT	4 2	43
FEB 181	S S S	1	CIAT	27	26
FEB 189	5	1		2 7	37
FEB 195		1	CIAT	38	33
DOR 622	S	1	CIAT	40	
DOR 633	S	1	CIAT		37
DOR 708	S	1	CIAT	32	31
DOR 710	S	1	CIAT	36	65
DOR 711	S	1	CIAT	31	29
DOR 755	S	1	CIAT	48	59
DOR 765	S	1	CIAT	36	27
DOR 766	S	1	CIAT	28	24
DOR 771	S	1	CIAT	36	37
DOR 781	S	1	CIAT	28	36
SEA 10	S	1	CIAT	26	27
AND 1064	L	1	CIAT	31	24
MLB 17 89A	L	1	DRC	3 5	23
MLB 22 89A	M	1	DRC	33	23
MLB 36 89A	S	l	DRC	37	32
MLB 39 89A	S	l	DRC	48	47
MLB-40 89A	S	l	DRC	48	49
MLB-48 89A	S	1	DRC	54	3 5
MLB 69 89A	Μ	1	DRC	3 5	26
MCD 221	S	1	CIAT	36	32
RWR 221	S	2	Rwanda	32	50
RWR 719	S	1	Rwanda	4 2	65
RWR 868	Μ	I	Rwanda	30	36
RWR 1059	Μ	1	Rwanda	4 5	30
RWR 1091	Μ	1	Rwanda	38	50
RWR 1092	Μ	1	Rwanda	2 5	23
RWSEL 1	S	1	Rwanda	3 5	3 5
RWV 167	Μ	4	Rwanda	4 0	33
RWV 295	Μ	4	Rwanda	41	67
G 11352	Μ	4	Mexico	5 5	50
G 21153	L	3	Mexico	58	48
G 5712	S	3	Guatemala	59	48
G 2858	Μ	3	Mexico	39	4 9
G 2774	Μ	3	Mexico	51	49
Ihumure	S	2	Rwanda	55	47
SCAM 80CM/5	Μ	1	Burundı	37	21

Table 24 Some characteristics of entries selected to form a Regional Bean Root Rot Nursery

Based on artificial inoculation of *Pythium* spp and *Rhizoctonia solani* evaluated on scale of 1 - 9 (1 = no visible symptoms 9 where >75 / of hypocotyl and root tissues have lesion and root system suffers advanced decay and considerable reduction

<sup>y</sup> Entries from CIAT D R Congo and Rwanda consisted of advanced lines

٦

)

# Contributors V Aggarwal Rowland Chirwa (DARTS) Sponsors SACCAR SABRN and national programs of the SADC region

Malawi coordinates regional bean trials for SABRN the SADC regional network Parrticipants include both the private sector and national programs who share germplasm beneficiaries include the weaker countries unable to run a full scale breeding program. These trials also provide a mechanism to monitor and correct for the occurrence of diseases and pests. Since their initiation five years ago Zambia benefited by releasing two introduced varieties. Angola plans to release one or two varieties. Malawi s releases were based on their performance in both Malawi and the region and resistance in CAL 145 to ALS was confirmed in various countries.

The Southern African regional bean evaluation nursery (SARBEN) consisted this year of 100 entries including one local check with unreplicated single row plots. The majority (97) were contributed by Malawi and the remaining two by Zambia contributions by other countries were lower than in previous years due to their low generation of new breeding materials. Fifteen sets were sent to 7 countries. Lesotho (1) Malawi (4) Mozambique (2) Tanzania (3) Zambia (2) Zimbabwe (1) and South Africa (2). At the time of writing data was available from Malawi. South Africa Zambia and Zimbabwe

Yields were much higher in South African sites than elsewhere Some of the top yielding entries in all countries were common among them the following CIAT bred Mesoamerican types selected for their tolerance to low soil fertility in Malawi XAN 76 (1879 kg ha<sup>-1</sup>) UBR(92)13 (1551 kg ha<sup>-1</sup>) RAO 55 (148<sub>3</sub> kg ha<sup>-1</sup>) and RWK 5 (1598 kg ha<sup>-1</sup>) Several germplasm lines selected earlier in Malawi also did relatively well notably G 2858 (1576 kg ha<sup>-1</sup>) and G 7038 (1561 kg ha<sup>-1</sup>) AND 871 an Andean type was another promising line with very high yields in South Africa (3357 and 5148 kg ha<sup>-1</sup> at Delmas and Greytown respectively) Other promising lines were the Mesoamerican lines DOR 849 (1793 kg ha<sup>-1</sup>) and DOR 761 (1902 kg ha<sup>-1</sup>) and the Andean material DOR 842 (1604 kg ha<sup>-1</sup>) and POA 8 (1597 kg ha<sup>-1</sup>) A total of 34 lines have been selected for further testing

The Southern African regional bean yield trial (SARBYT) comprised 14 entries contributed by Malawi (6) Zimbabwe (2) and South Africa (5) plus a local check replicated and with a basal dressing of N and P Sixteen sets were distributed to 7 countries Lesotho (1) Malawi (4) Mozambique (2) Tanzania (3) Zambia (2) Zimbabwe (2) and South Africa (2) So far data is available from Malawi South Africa Zambia and Zimbabwe

The differences among varieties within and across locations were highly significant except at Delmas in South Africa (Table 25) This site produced the highest mean site yield yields in Malawi were low for the reasons already given As expected Mesoamerican types produced higher yields (1518 kg ha<sup>1</sup>) than Andean types (1368 kg ha<sup>1</sup>) the yield difference between the overall highest yielding Mesoamerican 37/6/6 from Zimbabwe and the highest yielding Andean,

f

LSA 191from Malawi was 14 1% The other promising varieties were AFR 619 an Andean type and PAN 150 a Mesoamerican type Both AFR 619 and LSA 191 have been selected in Malawi for the next series of on farm trials

Variety		BBK	BVM	CTZ	MRU	DLM	GTN	MSK	HRE	MSF	Means
AFR 619		688	773	1936	641	2573	1796	2442	2265	880	1555
LSA 191		688	1065	2217	550	2619	2236	2302	1975	418	1563
CAL 143		573	708	1965	675	2282	1523	2437	1727	809	1410
Fleetwood		609	898	1546	91 <b>7</b>	2907	273	2317	1537	874	1320
MCM 101:	5	430	667	1834	1055	2812	1681	1942	2336	780	1504
AFR 637		617	537	934	885	2356	1403	2520	1375	634	1251
Sabie		646	503	1268	797	2706	1375	1562	1497	52	1207
37/6/6		655	1409	1754	1487	2559	2889	2026	2315	969	1783
Kranskop		802	425	1372	753	2513	1481	1635	1297	742	1224
PAN 150		625	857	1997	1146	2533	3315	2604	294	874	1793
PAN 159		625	372	1099	617	3226	1116	1812	1793	679	1260
Nandı		474	789	1679	875	3120	2671	2109	2291	929	1659
Helderberg	5	344	591	1029	65 <b>8</b>	2478	2315	2598	1052	695	1304
Local contr	rol	378	193	1183	633	3017	1282	1703	1606	712	1189
Means		581	699	1558	833	2693	1811	2143	1804	751	1430
CV (%)		25	30	25	33	19	14	15	18	28	22
SE (±)	Location										59 8
	Variety	72 8	104	194 <b>8</b>	137	251	123	164	158	105	510
	Loc x Var										154 0
Significanc	e Location										**
-	Variety	**	**	**	**	ns	**	**	* *	*	**
	Loc x Var										**

Table 25	Seed yield (kg/ha) of varieties in the Southern Regional Bean Yield Trial (SARBYT)
	at eight sites in four various countries in 1996 97

Sites keyBBK = Bembeke BVM = Bvumbwe CTZ = Chitedze MRU = Meru (Malawi)<br/>DLM = Delmas GTN = Greytown (S Africa)<br/>MSK = Msekera MSF = Misamfu (Zambia) HRE = Harare (Zimbabwe)Notes\*\* Significant as P ≤0 01 ns = not significant

# Activity 2.5 Enhanced NARS capacity to use new sources of germplasm

# Achievements

- Skills in gametic selection are being transferred to two selected bean breeders from national institutions
- Several national scientists prepared sub project proposals aimed at better targeting and use of germplasm

The transfer of gametic selection techniques to two selected bean breeders from key national institutions is currently in progress at year s end in Cali with the assistance of Project IP 1 staff. This activity is described in more detail in Section 1 3 above

The PABRA Multidisciplinary Course (also see Section 1 3) included a period of attachment of some other national scientists to CIAT staff in Africa During this individualized part of the course each participant received assistance and feedback in developing a proposal appropriate to his/her country and potentially of interest to one of the regional networks Several of the resulting research topics are expected to improve the design user orientation impact of national breeding programs Research titles included the followign

Participatory Plant Breeding in Rwanda Musoni A

Participatory Selection Participative pour la Mise au point d un Melange Varetal a base de Varieties Ameliores (en Burundi) Dismas N

Production et Diffusion Rapide des Semences de Haricot Commun par les Associations Paysannes (M vuazi Congo) Lodi Lama

Eliciting Food Bean Preferences of Farmers in the Areka Region of Southern Ethiopia Feaven Workeye

Seed Dissemination of Released Food Bean Varieties Gofta (G2816) and Ayenew (GLPx92)} in Eastern Ethiopia Bulti Tesso

Participatory Study to Determine Farmers Selection Criteria for Beans (Nazreth Ethiopia) Abraham Tesfaye

On farm Verification Trials of New Improved Varieties in Southern Mozambique Osorio A

# **Output 3** Sustainable bean production systems

# Activity 3.1 Sustainable crop and soil management practices

# Achievements

- Nutrient balances in the banana based land use type were near zero for N positive for P and negative for K while balances were negative for all nutrients in the annual crop land use type
- Better P nutrition improved bean productivity and increased the percent of N derived from biological nitrogen fixation from 20 to 38%

## Nutrient balances by land use type and at farm level in Uganda

## Contributors CK Kanzi (NARO) and C Wortmann

In recognition of farmers efforts to manage multiple components of their farming system in an integrated and dynamic manner we emphasize the need to understand and manage systems in a holistic manner Thus our emphasis is on Improved Agroecosystem Management within systems and locations where bean is important

Nutrient balances and fluxes were estimated by land use type (LUT) and at the farm level for small scale farms in Eastern and Central Uganda Nutrient balances for the banana based LUT benefited from the transfer of nutrients from other LUTs in the forms of crop residues manure and household waste – nitrogen and potassium balances were generally slightly negative while the phosphosus balance was positive (Table 26) – The annual crops LUT occupied more land than other LUTs at all locations and accounted for more nutrient loss than the other LUTs combined Losses due to erosion were important. Nitrogen and potassium balances were positive and negative respectively for the fallow and pasture LUTs. The household LUT occupied relatively little land but was important to nutrient management. Harvests and livestock dung and urine were brought to the household LUT where losses appeared to be high due to burning volatilization and erosion. Marketing and purchasing of commodities had little effect on balances at other locations. Sustainability of the farming systems requires great improvement of the nutrient balances for the annual crop LUT through reduced losses improved nutrient cycling enhanced N<sub>2</sub> fixation and increased fertilizer use.

Landuse type		EROS	HARV	CRBA	CRHH	LEAC	VOL	MULC	BNF	ATMO	FYM	ASH	HHW	BAL	LANDP
Banana base	N	38	23 1	0	0	13 6	14	4 7	15	76	12.0	0	10	15 1	2)8
	Р	0.4	14	0	0	0	0	0.8	0	0	52	01	0 1	44	
	К	23	57 1	0	0	0	0	7)	0	0	14 8	03	10	35 4	
Annual crop	N	40	-47 3	-4 0	10 1	15 2	15	0	41	)1	0	0	0	68)	44 8
-	Р	12	-4 6	07	15	0	0	0	0	0	0	0	0	8.0	
	к	33	36 3	-67	218	0	0	0	0	0	0	0	0	68 1	
Fallow	N	04	83	0	0	3)	11	0	146	58	41	0	0	28	172
	Ρ	-0 2	-08	0	0	0	0	0	0	0	04	0	0	-06	
	К	-0 8	83	0	0	0	0	0	0	0	41	0	0	54	
Pasture	N	-0 0	13	0	0	0	01	0	0)	0.2	07	0	0	02	0.8
	Р	0.0	-01	0	0	0	0	0	0	0	0	0	0	-01	
	К	0 0	13	0	0	0	0	0	0	0	0	0	0	13	
Napier grass	N	0 0	-47	0	0	0	01	0	0	04	0	0	0	44	Ð
•••	Р	-0 0	-0 8	0	0	0	0	0	0	0	0	0	0	-0 8	
	К	-0 1	8.0		0	0	0	0	0	0	U	0	0	81	
Household <sup>2</sup>	N	36	0	0	0	24	12 4	0	0	10	0	0	0	174	44
	Р	13	0		0	0	0	0	Ő	0	Ő	Ő	Ő	13	
	К	54	0		Ő	0	Ō	0	ŏ	0	Ű	Ő	0	54	

Table 26 Fluxes and balances for N P and K (kg farm<sup>1</sup> yr<sup>1</sup> 2 2 ha farm<sup>1</sup>) for land use types averaged across the Kamuli Iganga and Mpigi locations Uganda

EROS HARV CRBA CRHH LEAC VOL MULC BNF ATMO FYM ASH HHW were nutrient movements due to crosion harvest of the main product crop residues carried to banana crop residue carried to the household leaching volatilization and dinitrification mulching or application of crop residues biological nitrogen fixation farm yard manure applied to fields ash applied to fields and household waste applied to fields respectively BAL was the balance of nutrients by land use type

<sup>2</sup> EROS and VOL at the household nutrients lost from dung and urine due to erosion and volatilization N loss from dung/urine was 50 / to volitilization and 25 / of N P and K was lost due to leaching/erosion (EROS) if eventually applied to fields if not applied to fields but left in kraal than 50 / of N P and K was eventually lost to erosion/leaching

# Contributors C Wortmann and C Farley N Matheson and K. Giller (Wye College University of London)

In studies aimed at imporving the effectiveness of biological nitrogen fixation, better P nutrition improved bean productivity and increased the percent of N derived from the atmosphere from 20 to 38% while  $N_2$  fixation was negligible when N fertilizer was applied There was no response to dressing seed with Mo

The levels of naturally occurring  $N_{15}$  in the soil varies considerably across locations but the natural abundance technique appears to give reliable results when the reference plant and the fixing plant are in close proximity A MSc thesis has been completed on this topic under Wye College University of London

In participatory research (see Sections 1 3 and 3 3) than focus on any commodity topical or thematic interest of the participating researchers farmers themselves both identify and prioritize the problems to be addressed within the research program. The only constraint to addressing a given problem is the availability of expertise that can be drawn in to address that specific problem. Across all eight PRIAM sub projects farmers are continually testing and evaluating crop varieties (e.g. beans rice wheat) management practices (e.g. row planting mulching) and new technologies (e.g. row planter modified mulboard plow).

# Activity 3.2 Development of IPM components

# Achievements

- Confirmation was obtained for Malawi that host plant resistance and soil amendments can provide reasonable control of stem maggot
- Using standardized neem products from GTZ IPM Horticulture we were able to demonstrate an additive interaction between plant resistance and neem treatments
- A better understanding was obtained of *Ootheca* leaf beetle biology and phenology this knowledge is already helping farmers in Tanzania to develop simple management strategies
- Farmer research groups were formed in two villages in northern Tanzania following several years informal PR on IPM strategies one group has chosen to focus on cultural management of BSM and the other on testing resistant varieties
- Farmers in western Kenya are well aware of the current epidemic of bean root rots which was diagnosed as being due to *Pythium* spp and *Fusarium solani* farm yard manure inorganic fertilizers and ridging were moderately effective in reducing plant mortality
- In a yield loss assessment in Malawi fungal diseases caused more damage and were easier to control than bacterial diseases and new resistant varieties provided good protection and higher yields

Management strategies for bean stem maggot

# ContributorsK Ampofo S Ross (DFID/DARTS)CollaboratorsDr Ana Varela (GTZ-IPM Horticulture Nairobi) FSIPM MalawiSponsorsCIDA SDC DFID

In Malawi three potential management strategies were investigated against bean stem maggot (BSM) host plant resistance cultural practices and the use of locally available natural pesticides In a resistance reconfirmatory nursery at Chitedze in the wet season four released varieties (A 197 CAL 113 CAL 143 and DRK 57) and three promising lines selected in previous seasons (G 22258 Mlama 127 and PAD 3) performed well showing low levels of mortality due to BSM Cultural practices tested with farmers in Ntchisi district were mulch manure fertilizer increased planting density a BSM tolerant variety (Mlama 127) and various combinations. Under severe disease and BSM pressures Mlama 127 performed outstandingly in relation to the older variety *Nasaka* under all treatments while a combination of high density planting manure and mulch significantly reduced BSM induced mortality of *Nasaka* However three locally available plant materials (dema neem and *Tephrosia vogellu*) used by farmers against other pests failed to reduce mortality due to BSM when applied as seed dressings In Tanzania we evaluated in collaboration with the GTZ IPM Horticulture Project in Nairobi in Olasiti near Arusha various neem (A adirachta indica) products against BSM in farmers fields The neem products were neem seed oil (0 08% a 1) neem cake powder (0 05% a 1) and neem cake powder with wanin as a sticker These were formulated to release the same concentration of the active ingredient and were superimposed on two main treatments seed dressing and foliar sprays For seed dressing seeds were soaked in the neem formulation for 6 or 12 hours before sowing for the foliar sprays the neem preparations were infused in water for 12 hrs strained and sprayed over the plants until dripping The control had only water treatment

The neem treatments had mixed results Foliar application of aqueous extracts of the neem products had no more effect on adult BSM settling and feeding than an application of water alone (Table 27) However soaking bean seed in the neem preparations for 12 hours reduced plant emergence A study on the interaction between foliar sprays of the neem preparations and resistant varieties (Mlama 49 and G 22501) showed an additive effect of the two strategies on BSM infestation and damage (Table 28)

	spraying at	3 DAE	spraying at 7 DAE		
	before	1 hour after	before	l hour after	
Neem cake powder	1 25	0 0	1 25	00	
Neem cake powder + wanin	2 25	0 25	15	0 0	
Neem seed oil	10	10	1 75	05	
Water	30	0 25	20	05	

Table 27 Effect of foliar sprays on numbers of adult BSM per four meter row

Treatment	BSM activity	BSM induced mortality	BSM per infested plant	
Neem applied		······		
Mlama 49	34 0	63	17	
G 22501	36 5	2 3	0 0	
Canadian Wonder	42 8	93	2 1	
Mean	37 7	6	1 3	
No Neem applied				
Mlama 49	38 4	5 0	3 1	
G 22501	<b>36 6</b>	11 0	4 4	
Canadian Wonder	49 5	170	4 5	
Mean	41 5	11	4	

Table 28Interaction between plant resistance and neem sprays on BSM infestation and damage<br/>(adult BSM per four meter row)

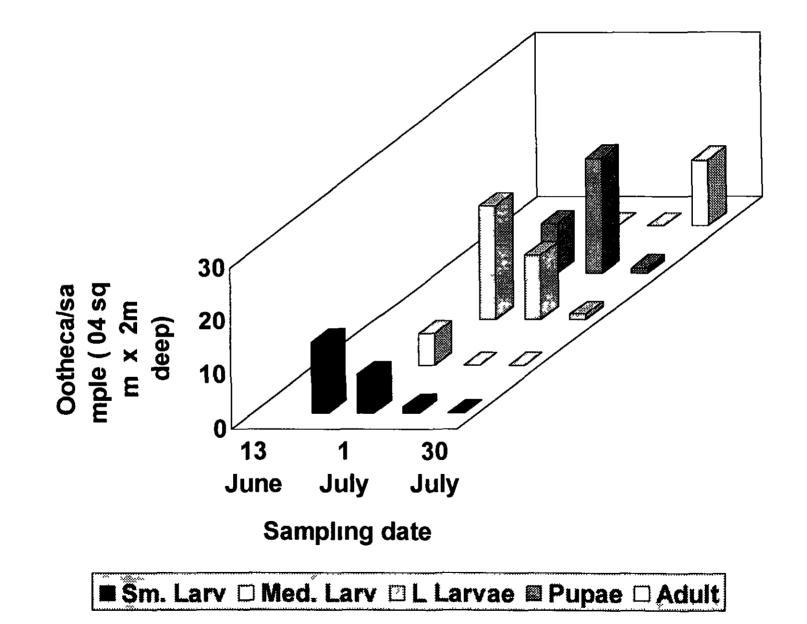
### Biology and ecology of the leaf beetles Ootheca spp

# Cotributor K Ampofo Collaborators Mr Simon Slumpa (DRT) and MoA Sponsors CIDA SDC USAID

Leaf beetles *Ootheca* spp are widely distributed in eastern Africa where it attacks beans and other leguminous crops An evaluation of CIAT s core collection of bean germplasm suggested that resistance might not be a control option as no resistant lines were identified An identification of collections of *Ootheca* spp from Tanzania by taxonomists at the Plant Protection Research Institute South Africa suggests that *O bennigseni* is the predominant species in the country

In collaboration with the national program extension officers and farmers in Hai and Lushoto Districts northern Tanzania farmers fields were surveyed this year to understand the pest s biology and ecology and to develop IPM strategies Pupation starts in June/July and adults begin to form in July/August (Figure 1) The teneral adults remain in the soil until March April the following year when they emerge with the rains and attack emerging bean crops and restart the cycle (Table 29)

# Figure 1 Ootheca population development, Hai, 1997



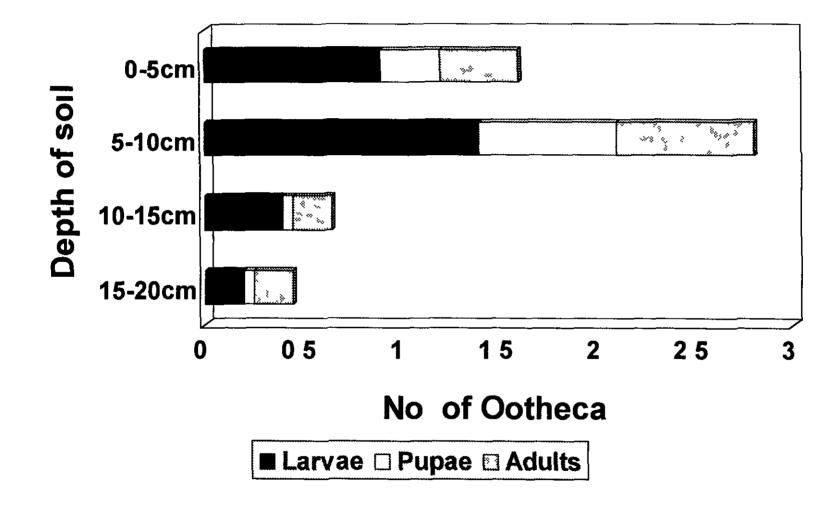
Period	Developmental activity	
March / April	Adult emergence in synchrony with rains and planting of beans Defoliation of bean seedlings Adults mate and oviposit in soil near bean plants Emerging larvae feed on bean roots removing secondary roots damaging the primary roots and poaching nodules	
May / June	Larval damage to rooting system disturbs nutrient flow from the soil causes plants to senesce prematurely and bear few pods each with few seeds	
July	Beans are harvested but <i>Ootheca</i> immatures are left in the soil Populations may exceed 100/m <sup>2</sup> Land is left to fallow and <i>Ootheca</i> population development continues	
August	Pupation starts in the soil	
September	Adult are formed but remain in soil and undergo diapause	
October to March/April	Adults remain in diapause until the begining of the rains when they emerge to attack newly emerged beans	

Table 29A summary of Ootheca life cycle in relation to bean planting cycle at Hai northern<br/>Tanzania

An analysis of the vertical distribution of the insects within the soil indicated that 75% were within the top 10 cm of the soil (Figure 2) These results suggest that cultural strategies such as early ploughing in July August will expose the pupae new adults and remaining larvae to the heat of the sun and cause mortality Participating farmers have selected strategies such as post harvest ploughing and flooding for evaluation in the control of *Ootheca* 

In Lushoto District the effect of tillage systems on *Ootheca* population development was investigated The treatments were no till beans plough early for bean monocrop plough and harrow early for bean monocrop and plough harrow and plant with a maize bean intercrop The early tillage treatments were established two months before sowing Soil type at the trial site was clayey and harrowing broke up the clogs left after ploughing *Ootheca* adult emergence pattern and population development was monitored in the different treatments through trapping above ground and soil sampling There was more adult emergence at the start of the season from the ploughed plots and the least in the no till plots Soil samples taken to monitor the immature and diapausing adult populations after harvest show that under the clayey soil conditions no tillage and intercropping favoured *Ootheca* population development no tillage also reduced adult emergence (Table 30)

# Figure 2. Ootheca distribution in soil (Hai, 1997)



Treatment	Mean Ootheca per sample unit
Ploughed (beans) Ploughed and harrowed (beans)	2 2 2 9
Ploughed and harrowed (maize/bean intercrop)	49
No till	4 6

Table 30 Effect of tillage and cropping pattern on Ootheca population development

## Participatory IPM in northern Tanzania

### Contributor K Ampofo MoA Sponsors CIDA SDC

Work was initiated three years ago with small farmers in Valesca village Arumeru District northern Tanzania to refine IPM strategies for BSM management. In 1995 this farmer group invited farmers from Patanumbe village to collaborate and last year the two villages were encouraged to form farmer research groups. In Valesca the focus was on cultural strategies (mulch manure and seed dressing) and BSM resistant varieties while at Patanumbe the focus was on resistant varieties as a management option. Earlier trials were researcher designed and farmer managed this year all trials were farmer designed and farmer managed.

Patanumbe farmers held their own field day and invited extension staff from three districts and farmers from six other villages to help evaluate results Valesca farmers also multiplied BSM tolerant lines and disseminated them to 29 other farmers. As one of the major constraints to productivity in the area is low soil fertility two farmers were sent to Kakamega in Kenya to train in soil fertility improvement and management under the Organic Matter Management Network.

### Farmer management practices for bean root rots BSM and soil fertility in western Kenya

Contributor	J Nderitu
Collaborators	R Otsyula (KARI) R. Buruchara and K Ampofo
Sponsors	AHI/ICRAF

Bean production in western Kenya has become dominated in the last five years by root rots and bean stem maggot In view of the association of this problem with declining soil fertility on very small farms the complex was adopted by the Africa Highlands Initiative (AHI) as one of its initial prioities A survey was conducted in Vihiga District western Kenya, to determine the prevalent pathogens and BSM species evaluate farmers current management practices and document their perceptions Questionnaires were used to interview 102 individual randomly selected farmers and plant samples were taken Ninety percent of interviewees plant beans in the same plot every season intercropped with maize Farm yard manure (FYM) was the main form of fertility improvement although a few combine FYM with inorganic fertilizers mainly DAP in maize fields and CAN and urea are used to topdress maize Availability and transport were mentioned as constrining use of fertilizers. The main bean varieties grown are five released long ago GLP 2 GLP 585 GLP X 92 GLP 288 and Mexican 142. Most farmers (75 7%) grew two varieties in their farms either separately or in mixtures varieties are grown pure when for sale GLP 2 [=K20] a Calima type is preferred for its good yield in good soils and its cooking quality. Although a substantial number of farmers have continued to grow GLP 2 despite losses caused by root rots many have shifted to growing more GLP 585 (Red Haricot) which is moderately tolerant to root rots and has good cooking qualities. There are very few landraces grown (by less than 1%) indicating a narrow diversity of bean genotypes. GLP 2 may have replaced them but the diversity may have been further narrowed recently by root rots.

BSM infestation was low (only 8% of farms had more than 5 per bean plant) and caused only minor damage while root rots were confirmed as causing much mortality of plants. The root rot pathogens isolated from plant samples were *Pythium* spp *Fusarium solani* f sp *phaseoli Rhi octonia solani Sclerotium rolfsii* and *Macrophomina phaseolina Pythium* spp and *Fusarium solani* were the most prevalent pathogens *Pythium* spp caused high plant mortality and those that survived had *Fusarium solani* 

Farmers estimates of relative yield losses due to insect diseases and low soil fertility in their bean fields is shown on Table 31 Farmers felt that diseases caused the highest reduction of bean yields and perceived low soil fertility to be less important Aphids were the main insect pest noted by farmers (they are occasional serious pests) and BSM was rarely mentioned probably because it is an internal feeder with symtoms similar to those of root rots. The main symptoms they recognized to be due to root rot diseases described as yellowing had been observed for more than four seasons during high rainfall conditions at the first trifoliate stage. Although farmers have responded by shifting to plant more tolerant cultivars such as GLP 585 and GLP X 92 most had not thought of any other measures. The management options they most preferred to evaluate were tolerant varieties and farmyard manure separately and in combination.

On farm researcher and farmer managed trials with bush and climbing beans were conducted over three seasons to evaluate effects of ridging furrow and organic/inorganic amendments in the management bean root rots and BSM A split plot arrangement was used with main plots being sowing on ridges and furrows and subplots being application of 10 tons/ha of farmyard manure 10 tons/ha of *Tithonia* and *Calliandra* as green manures and 150 Kg/ha of diammonium phosphate (DAP)

Yield loss	Per cent of farmers ( $N = 102$ )		
	Insects	Diseases	Low soil fertility
None	48 6	2 4	57
About 25%	15 2	16 5	514
About 50%	25 2	22 4	314
Over 75%	54	58 8	114

 Table 31
 Frequency distribution of farmers estimates of per cent bean yield reduction by insect pests diseases and low soil fertility

On bush beans organic amendments had no statistically significant effects on the number of dead plants and root rot damage scores. However, trends observed were that there were more BSM (and more adventitious root formation) and less root rots on ridges than on furrow planted beans more dead plants from the crop grown on furrows than on ridges and organic/inorganic amendments slightly reduced the severity of root rots and plant mortality but slightly increased the number of BSM. Although there was less root rot and plant mortality in ridged beans, this did not translate into significantly higher yield per plant. Similarly, there was no significant residual effect of organic/inorganic fertilizers on bean root rot severity plant mortality BSM plant vigor or yield. Generally, more plants survived, were more vigorous and yielded more in residue farmyard manure plots. DAP treated plots had more BSM, adventitious roots and lower root rot scores.

In farmer managed climbing bean plots root rot seventy was average A similar tendency of more vigorous growth on organic/inorganic amended plots and higher yields were obtained Growth was more vigorous with DAP rock phosphate and farmyard manures than with green manures Although plant mortality was higher in DAP treated plots yield per plant was also higher Climbing beans yielded eight times more than bush beans

#### Contributor Dr C Kisyombe (DARTS) Sponsor DFID

As an aid to reviewing research priorities in the Malawi national program, a trial to assess grain yield losses caused by diseases was repeated at Chitedze and Bembeke Benomyl and copper oxychloride were used for controling fungal and bacterial diseases respectively using manufacturers recommended rates at seven day intervals throughout the growing season. A split plot arrangement was used with chemical treatments as main plots varietal sub plots were of four rows of 4m. Diseases were scored at R8 stage.

Benomyl gave excellent control of angular leaf spot (ALS) at both sites At Chitedze sevenity of ALS was low but high for common bacterial blight (CBB) on untreated plots of a susceptible older variety *Nasaka* CBB levels were moderate on newly released varieties *Napilira Mkhalira Kambid\_i* and *Nagaga* Grain yields from untreated plots of susceptible varieties *Sapelekedwa* and *Nasaka* were increased by application of benomyl by 129 and 77% respectively with corresponding reduction in disease severity (Table 32) Corresponding increases in yield of these varieties with the application of copper oxychloride were 104 and 29% respectively showing that control of diseases (mainly ALS and CBB at this site) by chemicals resulted in the increase in grain yield. Some of the released varieties (*Kambidzi* and *Nagaga*) appear to have low levels of resistance while *Napilira* and *Mkhalira* are highly resistant to ALS

Seventy of CBB was intermediate at Bembeke on untreated plots of the two highly susceptible older cultivars *Sapelekedwa* and *Nasaka* Control of CBB was not effective High rainfall and low temperatures resulted in high incidence and sevenity of ascochyta blight and anthracnose which greatly reduced yields of all varieties but particularly the susceptible ones. The yield increase was a reflection of the control of these diseases as well

	Chite	dze					Bembe	eke_				
Bean cultivar	Grain vield (kg/ha)			/ increase Grain y		yield (kg/ha)		_	/ increase			
	Untr	Bmy	Соху	Mean	Bmv	Coxy	Untr	Bmy	Coxy	Mean	Bmv	Coxy
Sapelekedwa	453	1058	925	812	129	104	66	216	84	122	227	27
Nasaka	671	1191	868	910	77	29	76	203	195		167	156
Nampilira	836	1347	1413	1199	61	69	321	342	384	349	7	20
Mkhalıra	901	1658	1263	1274	84	40	392	611	445	483	56	14
Kambıdzı	725	1265	1096	1029	74	51	310	554	358	407	79	16
Nagaga	758	1182	1088	1009	56	44	411	530	435	459	29	6
Means				1039						330		
SE (±)												
Chemicals				479						39 <b>8</b>		
Varieties				73 4						36 3		
CV(/)				24 🤉						38 1		
Sig										ns		
Chemicals												
Sig Varieties				**	_			_		*		

Table 32	Effects of benomyl (Bmy) and copper oxychloride (Coxy) to control foliar diseases on
	yield of six bean cultivars at Chitedze and Bembeke Malawi 1996/97 season

#### Activity 3.3 Design efficient methods for systems improvement

#### Achievements

- A thesis on mechanisms of low P tolerance indicated that basal root growth was related to yield performance under low P conditions amongst small seed varieties and efficiency for uptake of scarce P from the soil was more important than metabolic use efficiency and P harvest index
- Promising BILFA II entries obtained approximately 38% of their N from the atmosphere and were much less responsive to N application than the non nodulating lines
- A research framework for the diagnostic stage of the PRIAM project has been developed tested and refined research on the Experimentation Monitoring and Evaluation and Dissemination stages of the project are in progress
- A study of methods for assessing farmers independent experimentation in Uganda produced information that was used in developing a decision guide to use of green manure /cover crops

#### Low P tolerance in bean as affected by root characteristics

#### Contributors C Wortmann G O Rachier (KARI) Dr J S.Tenywa (MakerereUniversity) Sponsors CIDA SDC USAID

Bean production in the tropics is often constrained by low soil P availability Performance under low P conditions is primarily due to capacity to take up scarce P prior to pod fill (r = 0.55) but metabolic use efficiency of P appears to be generally less important. This study tested the hypothesis that the ability of bean plants to take up scarce soil P is related to root characteristics expressed during the early vegetative stage of growth Thirteen genotypes including 10 previously characterized as tolerant and three as susceptible to low P stress were sown and allowed to grow for 8 14 and 21 days before harvesting to make observations on root characteristics Genotypes differed for number of lateral roots dry weights of basal roots taproot plus lateral roots and total roots lengths of longest basal root total basal roots longest lateral root tap root and total roots and for root to shoot ratio Total length of all basal roots (r = 0 65) and of all roots (r = 0.51) were positively related to the amount of P taken up by early podfill stage under low P conditions in the field Length of lateral roots and weight of lateral roots plus the tap root were negatively correlated with P uptake under low P conditions Preliminary screening of bean genotypes for capture efficiency of scarce P might be done by selection based on basal root length at the seedling stage

# ContributorDr Mary Silver Rwakaikara (Makerere University)SponsorsCIDA SDC USAID

Inadequate nitrogen nutrition is a major constraint to bean performance in sub Saharan Africa In a collaborative effort mostly with ECABREN members called BILFA (Bean Improvement for Low Fertility in Africa) 26 lines selected for good performance under low N conditions were further evaluated to learn of likely mechanisms of tolerance Two non nodulating lines were included and these responded to N application with a mean yield increase of 45% The test lines showed little response to applied N implying that all were fixing significant amounts of N<sub>2</sub> (P fertilizer was applied) N derived from the atomsphere was estimated to be 38% using the natural abundance of N<sub>15</sub> technique Mean yield of test lines ranged from 815 to 1431 kg ha<sup>-1</sup> across two low N locations Characteristics contributing to good performance under low N conditions varied for different lines The five lines which performed best in terms of seed yield under low N conditions are considered in more detail (Table 35) Three lines had high shoot biomass and N uptake at R8 nutrient use efficiency until R8 was only important when N uptake was relatively low total plant N at physiological maturity was average N uptake during podfill was generally low and N harvest index and grain dry weight per unit of N at physiological maturity was generally high for these lines

Variety	Early podfill (R8)		Phvs Mat (R9)		Harvest						
_ <u></u>	TDW	PN	NUE	TDW	PN	GN /	GN g	НІ	NHI	NPF	NUE2
MORE 90040	+	+	0	+	+		+	0	0		+
CNF 5513		0	0	+	0		+	0	+		+
XAN 76	+	+	0	0	0	0	+	+	+	0	+
RWK 5	+	+	0	0			0	+	+		0
UBR(92)12			+	0	0		0	+	0	0	0

Table 33Ratings of the five lines with best yield under low N conditions for characteristics<br/>which may contribute to low N tolerance

TDW PN NUE GN HI NHI NPF and NUE2 are weight of shoot growth plant N content, nitrogen use efficiency as indicated by grams of biomass per gram of N grain N harvest index N harvest index N uptake during podfill and N use efficiency as indicated by grams of grain per gram of plant N R8 and R9 indicate the beginning of podfill and physiological maturity respectively

#### Contributors C Farley C Wortmann Collaborators IAR MoA/Ethiopia C K Kaiizi (NARO) M Fischler (PASOLAC formerly CIAT) Sponsors CIDA SDC USAID

In an ECABREN sub project that is also a component of PRIAM at IAR Nazreth Ethiopia Melesse Temesgen and Wubishet Adugna have formed an effective partnership with expert farmers in Wolenchiti to evaluate and refine low cost agricultural implements that are adapted for use with the traditional oxen drawn *maresha* plough These include a row planter a moldboard plow and an inter row weeder (which is actually a sub surface weeder that also helps to conserve soil moisture) These implements were developed and refined through an iterative process with farmers whereby farmers field tested successive generations of implements until acceptable versions were produced The final versions were left with farmers for a complete season for more thorough testing These implements are now being tested at other PRIAM sub project sites in Ethiopia

Four methods were applied and compared for assessing farmers independent experimentation in Uganda. The information from the assessment was used in developing a decision guide to use of green manure /cover crops (see Section 4.2 below).

# Activity 3.4 Inter-center and ecoregional linkages

#### Achievements

- We participated in all three research themes of the African Highlands Initiative the ecoregional program for Eastern Africa aspects are described elsewhere in this report
- Our training activities were coordinated other IARCs through the IARCs/NARS Training Group for Africa (INTG)

#### Contributors R Kirkby C Farley C Wortmann.

We participated this year in all three research themes of the African Highlands Initiative (AHI) the ecoregional program for Eastern Africa In Characterization & Diagnosis (C&D) we assisted formally (via local workshops) and informally (working with national researchers) to develop a C&D framework for the AHI sites in Kabale District Uganda and Areka, Ethiopia In Maintenance and Improvement of Soil Productivity four AHI sites were visited and activities were reviewed at one location Technical support was given to several AHI sub projects including farmer to farmer transfer of climbing bean technology information dissemination using drama, study of nutrient dynamics in climbing bean systems and estimation of  $N_2$  fixation of green manure species Work reported above (Section 3.3) on the bean stem maggot/root rots/soil fertility complex forms an integral part of the ecoregional IPM theme

CIAT staff also participated in AHI site planning workshops a regional workshop to review progress and to plan for Phase II the Scientific Committee and the Task Force We have been invited to take broader responsibilities in the future to support AHI sites in participatory research agronomic systems improvement and seed systems

CIAT s training activities in Africa are coordinated with those of other IARCs and with the regional associations through the IARCs/NARS Training Group for Africa (INTG) Contributions were made this year to the development of databases on training courses training participants and materials and representation of Project IP 2 at an annual meeting

## Output 4 Technology adopted

# Activity 41 Document local diffusion systems for technology and develop Innovative seed systems

#### Achievements

- Markets constitute an important source of bean seed for nearly a third of farmers surveyed in Malawi
- Small scale Ugandan farmers can ably produce and market bean seed but without initial financial support their level of production remains low
- Tanzanian stockists are willing to sell and promote seed of new bean varieties
- More than 50 tonnes of seed of newly released varieties were multiplied in Malawi
- Informal seed dissemination through traders extension staff and NGOs proved successful following a promotional campaign
- Seed for 1300 on farm trials and 4 tonnes of bulk seed of improved varieties were supplied by Malawi to NGOs in Angola
- Facilitating farmer to farmer transfer of knowledge is increasing the adoption rate of climbing beans in Uganda but farmer led extension must find solutions to organizational and logistical problems

#### Farmers seed sources in Malawi

#### Contributors Jason Scott (DFID/DARTS) Patrick Kambewa (Univ of Malawi) S David Sponsor DFID

A survey of 355 farmers from the three impact areas of the Malawi Bean Improvement Project (BIP) (Bembeke Kalira and South Vipya) showed seed related behavior similar to farmers in Eastern and Central Africa Although the majority of farmers relied on farm saved seed during the 1995 96 season a significant proportion (28%) obtained seed from markets or other farmers Poorer farmers and by extension female headed households were more dependent on the market for seed than better off farmers Purchasing seed from other farmers and farmer to farmer seed exchange were relatively uncommon only 9% of farmers obtained seed from those sources

#### Farmer seed producing groups in Uganda

#### Contributors S David S Kasozi Sponsors CIDA SDC

Formal monitoring of three three innovative farmer seed enterprises in Uganda ended in 1996 Efforts continue to identify suitable NGOs to provide an umbrella for these groups and to expand the approach to other parts of the country Although the level of production of all three groups is modest (Table 34) the study concludes that the average small scale African farmer with limited access to formal education and other resources (e g land and finances) can be trained and motivated to produce bean seed for financial gain. The low production of the groups is attributed to the absence of working capital particularly for renting land inputs (fertilizer) and labor

Nearly all of the seed produced was sold locally within a period of 2.6 months after each havest for Ush 600 1200 (\$U S 0.66 \$1.33) per kg about 2.3 times the price of grain Demand for the seed varies between localities by variety (there is less demand for MCM 5001) and in relation to the producers marketing efforts Based on incomplete sales records as Table 35 shows most farmers buy small amounts of seed

	Amount seed produced (kg)				
Group	CAL 96	MCM 5001			
IBFA (7 seasons)	680	1881			
Makhai Women's Group (4 seasons)	395	83			
Budama Women's Group (4 seasons)	458	77			
Total	1533	2041			

Table 34 Clean seed produced by three Ugandan farmer seed enterprises 1993 1996

Table 35 Distribution of bean seed sales by farmer seed enterprises 1994 1996 (percent of buyers)

Amount of seed purchased (kg)	IBFA	Makhai	Budama
05 12	50 36	10 34	0 69
3 5	4	20	23
>6	10	37	8

#### Contributors S David Collaborators Dr C Mushi (DRT) CIP ASARECA Sponsor USAID

Following the marketing of seed of three cultivars (Lyamungu 85 Lyamungu 90 and Selian 94) through stockists in northern Tanzania in 1995 and 1996 ten sellers were interviewed to document their perception of the distribution program technical knowledge of the new varieties and promotional abilities

Most sellers appeared to base their knowledge of the new varieties on their own experience with growing them rather than on information provided on the packets or the technical bulletin. All of them reported making active efforts to promote the new varieties by informing customers of the varieties positive characteristics (specific mention was made of high yields disease resistance and good taste) and in some cases posting signs advertising the seed outside of the shop and offering credit to certain buyers

Buyers showed a preference for *Lyamungu 90* because of its marketability and large seed size Questions commonly asked by buyers were about yields markets resistance to diseases and pests Sellers claimed to be able to ably answer all queries. No complaints about price (TSh 400 approximately US\$0.65 per kg was recommended) was reported by sellers although buyers suggested the use of stronger packaging material and some wanted larger packets e g 5 10 kg From incomplete records kept by a small number of shopkeepers male buyers bought larger quantities of seed than female buyers an indication of men's greater commercial orientation in bean production. However, shops in some areas sold mostly to women

#### Dissemination and promotion of seed through multiple channels in Malawi

# ContributorsV Aggarwal Martha Maideni and Rowland Chirwa (DARTS)SponsorDFID

The Malawi BIP in winter 1996 had produced 8 tonnes of seed of five newly released bean varieties (*Kambidzi Maluwa Mkhalira Nagaga* and *Napilira*) through contracted smallholder farmers During the summer 1996 97 season multiplication continued through the research department s Action Group II and at stations resulting in another 8 tonnes of seeds In winter 1997 the BIP again contracted smallholder farmers in Nkhotakota and Salima Rural Development Projects (RDP) in Salima ADD (Zidyana and Kamuona EPAs) This time farmers were not contracted to multiply *Nagaga* in view of its poor performance under residual moisture last winter season instead it is under multiplication on 2 ha at Chilikanda Estate near Chitedze Table 36 summarizes the varieties number of farmers under contract projected requirement and production Each multiplier farmer was supplied with 25kg of the medium seeded or 15kg of the small seeded varieties

Variety name	Multiplication sites	Number of farmers	Quantity issued	Projected production
			(kg)	(kg)
Kambıdzı	Kamuona	12	180	3000
	Zidyana	32	480	8160
Maluwa	Kamuona	20	500	4250
Mkhalıra	Kamuona	12	180	3000
	Zidyana	16	240	4080
Napılıra	Zidyana	44	1100	9350
Sapatsıka	Kamuona	3	75	640
	Zıdyana	8	200	1700
Total		147	2955	34180

Table 36 Summary of seed production by Malawi BIP in winter 1997

This year the BIP disseminated these varieties through extension agents at EPAs NGOs and grocery shops in Blantyre Lilongwe Kasungu and Mzuzu Agricultural Development Divisions (BLADD LADD KADD MZADD respectively) Seed was packed in 500 g quantities in plastic bags Labels containing agronomic information on the respective varieties were placed inside the packets Shop outlets were identified in some of the bean growing areas where the BIP was conducting on farm trials on the same varieties Shopkeepers were given the seed on credit were required to sell it at MK20 00 (US\$1 2) per kg and retained a 20% commission. They were not required to keep records and no limit was placed on the amount sold to an individual farmer. Some seed was also sold on demand to nearby farmers from the BIP office. Sales are reported in Table 37

The varieties were promoted through the radio The advertisement was on the air for two weeks and in the two main local languages. In the advert the shops and owners were mentioned so that farmers were aware of where to buy the seed in their area.

Using the channels mentioned above a total of 1085 kg was distributed throughout the country and of this amount 76% was sold Amounts supplied by variety were *Kambidzi* 163 kg (of which 78% was sold) *Mahuwa* 129 kg (93% sold) *Mkhalira* 289 kg (43% sold) *Nagaga* 295 kg (87% sold) and *Napilira* 210 kg (93% sold) National distribution figures by ADD were BLADD 85kg (32% sold) KADD 207 kg (100%) LADD 307 kg (74%) and MZADD 486 kg (74% sold) Distribution figures by channel were 208 kg to extension agents (of which 89% sold) 18 to NGOs (11% sold) and 860 to grocery shops (74% sold) This activity was experimental and several lessons were learned

- a) Allocation of varieties good planning is needed on varieties and quantities to distribute. There was inadequate seed of some varieties and the distribution channels were not tested enough to provide a sound basis for assessing farmers preferences and the speed of sales.
- b) Duration of sale select fulltime shopkeepers who provide access to seed at all times
- c) Deliveries two deliveries were inadequate for certain varieties in some areas In some shops stocks run out and seed buyers traveled to distant shops of which they had heard on the radio
- d) Radio promotion the time used for radio promotion should be increased

Table 37 Summary of bean seed sales at Chitedze Research Station, Malawi in 1996 97

Variety Name	Quantity (kg)
Kambıbzı	981
Maluwa	652
Mkhalıra	2146
Nagaga	592
Napılıra	230
Total	4601

Seeds of Freedom project to assist recovery of agriculture in Angola

# ContributorsV Aggarwal Rowland Chirwa (DARTS)CollaboratorsICRISAT (coordinating IARC) World Vision AngolaSponsorUSAID

Through the Malawi program we participated in the Seeds of Freedom project to assist recovery of agriculture in Angola Malawi provided more than 3000 kg (1500 sets of on farm trials and 500 kg of bulk) seed of improved varities in 1996 and about 6000 kg (4000 kg bulk and 1300 OFTs) in 1997 Two visits were made from Malawi to monitor progress and discuss future collaboration

#### Contributors Phinehas Tukamuhabwa (NARO) C Wortmann S David Sponsors AHI CIDA

Two groups of farmers from Kabale District taken under auspices of an AHI sub project to observe climbing bean technology in another district of south west Uganda applied the information learned Notably a strong group of women were especially successful in their first attempt to produce climbing bean and were able to solve problems of mousebirds and rats they went on to disseminate much seed to their neighbors

The appropriateness of farmer organized workshops as an approach to technology popularization was explored in Ikulwe central Uganda. The first workshop planned and organized by a farmer research group only drew three participants from neighboring villages. Poor turnout was attributed to the unexpected on set of the rains. The main organizational problems encountered were logistical including transporting and feeding participants in field visits.

## Activity 4.2 Promotion of crop and pest management options

#### Achievements

- Information including a decision guide on green manures and cover crops was disseminated through numerous partners
- Decentralized dissemination of root rot resistant bean varieties was facilitated in Rwanda, while root rot management was promoted by a poster in Rwanda and a local TV documentary in Kenya

Contributor	C Wortmann
Collaborators	NGOs and farmer groups
Sponsors	CIDA SDC

Continuing informal relationships with numerous extension oriented organizations and adaptive research partners aim to adapt and promote green manure and cover crop (GMCC) technology A decision guide to the use of different GMCC species was developed and distributed (Table 38) Evaluation of mucuna with farmer research groups in western Tanzania gave promising results and researchers have extended the work to village extension groups in four districts and are including canavalia ACORD purchased 250 kg of mucuna and crotalaria seed to provide to farmers in northern Uganda who were resettled following rebel activities in their home areas two organizations in Kenya obtained seed and information from us Numerous NGOs and the king of Buganda's development foundation are disseminateing information on GMCC. The participatory research community in Ikulwe Uganda frequently hosts groups of farmers who observe and

discuss the GMCC and other alternatives Farmers and researchers involved in PR recently attended a five day agricultural show advising farmers of the various GMCC species and distributing leaflets and seed

 Table 38
 Guidelines to the use of four green manure species in central and eastern Uganda

If you want to	plant	do not plant
produce in sole crop	mucuna or lablab	canavalia
intercrop with maize	canavalia or lablab at very low density	mucuna
intercrop with newly planted banana or coffee	canavalia	mucuna or lablab
intercrop with established banana or coffee	canavalia or mucuna at low plant density	crotalarıa
intercrop between sweet potato mounds	crotalarıa or canavalıa	mucuna or lablab
intercrop with newly planted cassava	canavalıa or crotalarıa between rows of cassava	mucuna or lablab
intercrop with established cassava	canavalia or mucuna at low density	crotalarıa
produce fodder	lablab or mucuna	canavalia or crotalaria
suppress weeds	mucuna or lablab	crotalaria or canavalia
reduce nematodes	crotalaria	canavalia
produce durable mulch	crotalaria and canavalia (allow to mature)	lablab or mucuna

Source Fischler and Wortmann 1997

#### Promotion of integrated management for bean root rots in Rwanda

Contributors Collaborators	R Buruchara J Nderitu K. Ampofo Augustine Musoni (ISAR) Jim Hoopper and Speciose Kantenewa (WVI
	Rwanda) Jonas Mukiza (GTZ-DRIM Rwanda) Abby Maximan
	(CARE Rwanda) Andre Rugemintwaza (DRSA Butare) Reuben
	Otsyula and others (KARI Regional Research Center Kakamega)
	Organic Matter Management Network, Kenya (OMMN) MoA
	Tanzania Pierre Nyabyenda (CIAT/RESAPAC) N Russell and Julio
	Cesar (CIAT)
Sponsors	Rwanda work by USAID through ASARECA/CIP Kenya work through
-	AHI/ICRAF Tanzania work by CIDA/SDC

Integrated management is necessary against Rwanda's serious root rot epidemic on beans which is linked to declining soil fertility Farmers are collaborating with three NGOs and the extension service supported by the national research institute ISAR and by CIAT Farmers collaborating with GTZ DRIM in Kigali Rural multiplied about 1.5 tons of the climbing variety *Vuninkingi* The root rot tolerant cultivars RWR 221 was popular with farmers working with World Vision International Rwanda (WVI) in the north while MLB 49 89A and *Vuninkingi* were popular with farmers working with GTZ DRIM Multiplication in Gikongoro and Butare under CARE and the extension service DRSA Butare respectively were severely affected by drought

A poster containing messages on root rot management technologies was developed in collaboration with NGOs DRSA Butare and ISAR partners with farmer field testing The poster messages in the Kinyarwanda language were targeted at extension staff and farmers Five thousand copies were printed and 4000 were given to the NGOs and DRSA Butare for distribution. The poster was the basis for training of extension staff at commune level and representatives of farmer association on root rot management technologies. Explanation of messages and distribution of both the poster and seed of tolerant varieties to farmers was a setback in implementation.

Similar collaborative work started in western Kenya and northern Tanzania. In Kenya, the extension service and NGOs were encouraged to move from on farm trials to promotion of root rot management through soil amendments and tolerant varieties. A documentary video was made locally and aired by Kenya Broadcasting Corporation (KCB)

At the request of extension authorities in Tanzania, training was given to 60 extension officers from Kilimanjaro region in bean pest identification and management strategies. On farm experiments described elsewhere were carried out in collaboration with extension staff and extension posters were prepared on bruchid management in farmers stores BSM management and *Ootheca* management. The intention was to equip MoA staff to continue this work themselves

# Activity 4.4 Adoption and impact of bean research

#### Achievements

- Ugandan farmers benefit financially from growing new bean varieties
- Farmers having longer association with researchers were better informed about pests and were more aware of IPM strategies

# Impact case studies of women farmers and group producing seed of new bean varieties in Uganda

A number of case studies from Nabongo Parish Mbale Uganda show the finacial impact of new bean cultivars One farmer Aida Namisano reports higher earnings from K132 (CAL 96) compared to K20 since she sells the new variety at 70% above the price of the old variety She happily recalls the first time she planted 500 grams of K132 and harvested 10 kilograms. The women's group that she belongs to now plants and sells K132 as an income generating activity Rebecca Zebosi another farmer in Nabongo was so impressed by a harvest of 160 kilograms from 13 kilos that she planted 1 2 ha of land to K132 one season. She earned \$80 from sales and used the money to improve her family's diet and to invest in small business activities. Joyce Hayiza a widow used earnings from the same new variety to hire farm labour buy clothes and a pair of shoes. She said she had never earned so much money at one time from crop sales.

Traders operating in Nabongo were forced to offer higher prices for the new variety (which closely resembles K20) after farmers collectively protested Spurred by their great appreciation for K132 farmers in Nabongo have formed an association to protect and promote the new variety by discouraging its mixing with varieties having similar seed types Although many farmers grow K131 (MCM 5001) a market for that new variety has not yet developed and most of its harvest is eaten to alleviate food shortage

#### Assessment of IPM awareness of farmers collaborating in PR in Tanzania

We assessed trends in the adoption and use of new technology by farmers in northern Tanzania The survey indidated that farmers in Valesca village who had had a longer direct association with researchers due partly to PR activities in IPM were better informed about pests than others (Table 39) Farmers there were also more aware of traditional and new IPM strategies than others (Tables 40 and 41) This could be the result of more discussion among farmers about pest control strategies in their own systems. In Valesca the main source of farmer knowledge about new IPM strategies was cited as being through research in the other villages extension other farmers and parents were important sources of knowledge (Table 42). The results suggest that the rate of farmer to farmer diffusion of IPM knowledge beyond the family circle was low and that new technology of this kind needs active extension if it to spread on a wider scale.

	/ of farmers responding				
Pests named by farmers	Valesca (n=17)	Patanumbe (n=11)	Kıkuletwa (n=16)	Total (n=44)	
BSM	100 0	90 9	62 5	84 1	
Aphids	76 5	63 6	81 2	75 0	
Foliage beetles	52 9	45 4	0	318	
Pod borers	23 5	91	25 0	20 5	
Spider mites	17 6	18 2	25 0	20 5	
Bruchids	17 6	0	18 7	13 6	
Cutworms	11 8	91	0	68	
Whiteflies	118	0	6 2	68	

# Table 39 Small scale farmer awareness of bean pests and their damage

### Table 40 Farmer knowledge and use of traditional IPM practices

	Farm	er knowledge / usa	ge (/ of farmers i	ising)
IPM practice	Valesca	Patanumbe	Kıkuletwa	Average
Field pests / diseases				
Earthing up (BSM)	59	0	0	23
Tobacco leaf extract (general)	59	0	0	23
Rogueing (diseases)	11 8	0	0	4 5
Early weeding (?)	59	0	0	23
Soil pests				
Flooding	59	18 2	6 2	91
Storage pests				
Ash	29 4	91	6 2	15 9
Dried / powdered cowdung	176	0	0	68
Dried/powdered goat droppings	0	91	6 2	4 5
Goat and sheep urine	0	91	0	23
Finger millet powder	0	0	6 2	23
Paraffin	59	0	0	23
Neem seed powder	59	0	0	23
No of technologies mentioned	9	4	5	13

<sup>1</sup> Storage in sacks soaked in fermented goat or sheep urine

BSM management strategy	% of famers indicating awareness				
	Valesca	Patanumbe	Kıkuletwa	Average	
Mulch	41 2	18 2	6 2	22 7	
Farmyard manure	64 7	54 5	43 7	54 5	
Seed dressing with chemicals	353	91	62	18 2	
None	2.5	91	25 0	20 5	

Table 41 Farmer awareness of other IPM strategies for BSM management

 Table 42
 Source of farmer knowledge of IPM technologies

Farmers source of knowled	ge % of farmers responding				
	Valesca	Patanumbe	Kıkuletwa	Average	
Research	88 2	91	0	42 0	
Extension	59	27 3	188	18 0	
Other farmers	0	18 2	56	78	
Agricultural shows	59	0	56	52	
Parents	18 0	91	18 8	18 0	
Other	59	18 2	0	78	

#### **Training Events**

Participatory Research for Improved Agroecosystem Management (PRIAM) Training and Implementation Workshop Kabale Uganda, January 1997

PRIAM Training and Implementation Workshop KARI National Agricultural Research Institute Kitale Kenya, February 1997

PRIAM Training and Implementation Workshop KARI Regional Research Center Kisii Kenya, July 1997

PRIAM Training and Implementation Workshop FOFIFA Sub Station Antsirabe Madagascar March 1997

PRIAM Training and Implementation Workshop CIAT/IITA, Kabale Uganda August 1997

Business training for Ikulwe Bean Farmers Association January 1997 (one week workshop conducted by a business trainer)

Informal training of Social Science Officer Malawi National Bean Program in survey design and implementation Kawanda Uganda June 1997

ECABREN First Multi disciplinary Workshop Embu Kenya 13 16 May 1997

PABRA Multi disciplinary Training Course CMRT/Egerton University Kenya Kawanda Uganda and Selian Tanzania 2 October to 23 November 1997

PABRA/Project IP 1 training in gametic selection methods in bean breeding Cali Colombia 17 November to 6 December 1997

#### Workshops and Conferences

AHI Scientific Committee and Task Force Meetings ICRAF Nairobi 9/10 January 5 April 26/27 August 4 September 1997

SPAAR Annual Conference Bamako Mali 17 21 February 1997

Malawi Bean Improvement Project Steering Committee meetings 10 March, 24 May 15 October 1997

Southern Africa Centre for Cooperation in Agricultural Research and Training (SACCAR) Stakeholders Workshop Gaborone Botswana 9 15 March 1997 GTZ/ICRISAT/ICARDA workshop on seed supply Harare Zimbabwe 10 14 March 1997

Characterization and Diagnosis Workshop African Highlands Initiative (AHI) Areka Ethiopia 6 10 April 1997 Areka Ethiopia

ODA Forum on Farmer Participatory Research Embu Kenya 14 18 April 1997

Project IP 2 Internal staff meeting Embu Kenya 8 10 May 1997

Planning meeting with SWI on participatory plant breeding Embu Kenva 16 17 May 1997

ECABREN Sugarcane/Bean Monitoring Tour Kenya 17 23 May 1997

ECABREN Breeding Working Group Meeting Embu Kenya 19 21 May 1997

Rockefeller Foundation Workshop on Participatory Research Methods Assessment of Needs Nairobi Kenya 4 6 June 1997

AHI Regional Review and Planning Workshop ICRAF Nairobi 9 13 June 1997

ECABREN Seed Monitoring Tour Uganda June 25 27 1997

Joint Meeting of the Entomological Society of South Africa/ African Association of Insect Scientists Cape Town South Africa June/July 1997

Association for Strengthening Agricultural Research in Eastern and Central Africa (ASARECA) Stakeholders Workshop Nairobi Kenya 14 15 July 1997

Monitoring tour by Ikulwe Bean Farmers Association to Makhai and Budama Women's Groups Mbale Uganda July 1997

ASARECA/CIP/USAID Regional Technology Transfer Project Stakeholders Meeting ILRI Nairobi 8 9 September 1997

Third Tanzania Entomological Association Meeting Zanzibar 9 11 September 1997

Association for Better Land Husbandry stakeholders meeting Nairobi Kenya 6 9 October 1997

IARCs/NARS Training Group Annual Meeting IITA Ibadan Nigeria 5 7 November 1997

#### Management Committee Meetings for Bean Networks

Eastern and Central Africa Bean Research Network (ECABREN) Steering Committee Nairobi Kenya, 3 7 February 1997

Association for Strengthening Agricultural Research in Eastern and Central Africa (ASARECA) Committee of Directors Entebbe Uganda May 1997 and Nairobi Kenya 14 18 July 1997

Southern Africa Bean Research Network (SABRN) Steering Committee Lilongwe Malawi 9 10 October 1997

Southern Africa Centre for Cooperation in Agricultural Research and Training (SACCAR) Board of Trustees meeting Arusha Tanzania 24 26 November 1997

Pan Africa Bean Research Alliance (PABRA) Steering Committee Kawanda Uganda, 25 26 February 1997

#### Support to higher degree studies

Fischler Martin PhD Institute of Plant Sciences ETHZ Universitatstrasse 2 Zurich Switzerland

Adrogu Michael Ugen PhD Department of Horticulture Cornell University USA

Rachier Gideon O MSc Crop Science Department Makerere University Uganda

Setegne Gebeyehu MSc Plant Science Department Alemaya University of Agriculture Ethiopia

Ssendawula John MSc Soil Science Department Makerere University Uganda

Mufumbiro Paul MSc Soil Science Department Makerere University Uganda

#### **Refereed** publications

David S C Wortmann S Kasozi and M Mugisha Mutetikka 1997 Using trial follow up surveys to assess adoption the case of beans African Crop Science Journal Vol 5 no 3 285 294

Fischler M S David C Farley M Ugen and C Wortmann 1997 Applying farmer participation research methods to planning agricultural research experiences from eastern Africa Journal of Farming Systems Research and Extension 6(1) 37 54

Fischler M and C S Wortmann 1997 Green manure research in eastern Uganda a participatory approach Agroforestry Systems

Macharia C M and J H Nderitu 1997 The effect of maize stem borers infestation on yield of maize E Afri Agri For J Volume 4 No 4

Otsyula R M Ajanga S I Buruchara R A and Wortmann C W S Development of an integrated bean root rot control strategy for western Kenya Accepted by African Crop Science Journal

Pyndji M Abawi G S and Buruchara, R A 1997 Use of green manures in suppressing root rot severity and damage to beans in Uganda Phytopathology 87 S 80 Publication no P 1997 0571 AMA (Abstract)

Pastor Corrales M A Buruchara R A Afanador L and Chacon M I 1997 Correspondence between the genetic diversity of Latin America and Africa isolates of *Phaeoisariopsis griseola* the angular leaf spot pathogen of the common bean Phytopathology 87 S76 Publication no P 1997 0540 AMA (Abstract)

Rusuku G Buruchara R A Gatabazi M Pastor Corrales M A 1997 Occurrence and distribution in Rwanda of soilborne fungi pathogenic to the common bean Plant Dis 81 445 449

Songa W Hillocks R J Mwang ombe A and Buruchara R A 1997 Screening common bean accessions for resistance to charcoal rot (*Macrophomina phaseolina*) in eastern Kenya Experimental Agriculture 33 1 10

Wortmann C S and C K Kaizzi 1997 Nutrient balances and expected effects of alternative practices in farming systems of Uganda Agriculture Ecosystems and Environment

#### **Other** publications

Aggarwal VD SK Mughogho RM Chirwa and S Snapp 1997 Field based screening methodology to improve tolerance of common bean to low P soils Commun Soil Sci Plant Anal 28 17 18

Allen DJ KA Ampofo and CS Wortmann Field problems of bean in Africa CIAT and CTA Printed by ILRI Addis Ababa

Ampofo J K O Youngquist W C and Massomo S M S 1997 Sources of bean resistance to bean stem maggots Presented at the joint meeting of the Entomological Society of Southern Africa and The African Association of Insect Scientists Cape Town South Africa June 30 to July 7 1997

Ampofo J K O and Massomo S M S 1997 Some cultural strategies for BSM management Presented to the 3rd Tanzania Entomological Association Meeting Zanzibar 9 11 September 1997

Buruchara R A and Bua B 1997 Characterizing the Core Collection for resistance to Pythium and Rhizoctonia root rots Paper submitted for Annual Report of Bean Improvement Committee (BIC)

Buruchara R 1997 Bean pathology research in support of East and Central Africa Bean Research Network (ECABREN) Paper presented in ECABREN multidisciplinary workshop 12 17 May 1997 Embu Kenya

Chirwa, R M and V D Aggarwal 1997 Selecting bean genotypes for low P acid soils under a macadamia crop in Malawi (Submitted to the journal of Tropical Agriculture)

Chirwa, R M V D Aggarwal and A D Mbvundula 1997 Release of six new bean varieties in Malawi Annual Report Bean Improvement Cooperative 40 143 44

Chirwa, R M J Scott V Aggarwal and S Cobby 1997 Community based basic bean seed multiplication in Malawi Annual Report Bean Improvement Cooperative 40 81 82

David S 1997 Enhancing Research Impact Through Improved Seed Supply Options for Strengthening National and Regional Seed Supply Systems Paper presented at ICRISAT/ICARDA/GTZ Workshop Harare Zimbabwe 10 14 March

David S 1997 Paper presented at ECABREN Regional Bean Workshop Embu Kenya, May 12 16

David S 1997 Dissemination and adoption of new technology a review of experiences in bean research in Eastern and Central Africa 1992 1996 Network on Bean Research in Africa, Occasional Publications Series No 21 CIAT Kampala, Uganda

David S Kasozi C Wortmann 1997 An investigation of bean seed marketing channels in Uganda Network on Bean Research in Africa Occasional Publications Series No 19 CIAT Kampala, Uganda

David S and L Sperling 1997 Improving Technology Delivery Mechanisms Lesson from Bean Seed Systems Research in Eastern and Central Africa All Africa Crop Science Congress Pretoria, Republic of South Africa January 13 17 1997

David S C Wortmann S Kasozi and M Mugisha Mutetikka 1997 Using trial follow up surveys to assess varietal adoption the case of beans African Crop Science Journal 5(3) 285 294

Farley C 1997 Participatory Research for Improved Agroecosystem Management (PRIAM) An Overview of a New Regional Program Paper presented at ECABREN Multidisciplinary Workshop 12 16 May 1997 Embu Kenya

Farley C 1997 Participatory Research for Improved Agroecosystem Management (PRIAM) Methodological Advances and Challenges in Eastern Africa Paper presented at ASA/CSA/SSSA Meetings 27 31 October 1997 Anaheim California USA

Farley C 1997 Participatory Research For Improved Agroecosystem Management Experiences from a Community Based Project in Eastern Africa Paper presented at CIAT Systems Workshop 1 3 December 1997 Cali Colombia

Fischler M and C S Wortmann 1997 Green manure research in Eastern Africa a participatory approach Presented at the International Symposium on The Science and Practice of Short term Improved Fallows 11 15 March 1997 Lilongwe Malawi

Fujisaka, S C Wortmann and Habtamu Adamassu 1997 Resource poor farmers with complex technical knowledge in a high risk system in Ethiopia? Can research help? J of Farming Systems Research and Extension (in press)

Gridley H (Ed) Proceedings of the Working Group Meeting of Breeders from the Eastern Africa Regional Bean Programme Kampala Uganda 30 May 2 June 1994 Network on Bean Research in Africa, Workshop Series No 33 CIAT Kampala Uganda

Hoogendijk M and S David 1997 Bean production systems in Mbale District Uganda, with emphasis on varietal diversity and the adoption of new climbing varieties Network on Bean Research in Africa Occasional Publications Series No 20 CIAT Kampala Uganda Kirkby R A 1997 CIAT support to a semi autonomous network Paper presented at ECABREN Multidisciplinary Workshop Embu Kenya 12 16 May 1997

Kirkby R A 1997 Annual report on network coordination In Minutes of Annual Meeting of ECABREN Steering Committee Nairobi Kenya, 3 7 Feb 1997

Nderitu J H Buruchara R A and Ampofo J K O 1997 Relationship between bean stem maggot bean root rots and soil fertility literature review with emphasis on research in eastern and central Africa Technical report series No 4 African Highland Initiative AHI Coordinating office ICRAF Nairobi Kenya 16 p

Nderitu J H Buruchara R A and Ampofo J K O 1997 Management of bean root rots and bean stem maggot in the African Highlands Extension Manual AHI Coordinating office ICRAF Nairobi Kenya

Nderitu J H Anvango J J and Ampofo J K O 1997 A survey of insect pests and farmers control measures on snap beans in Kirinyaga District Kenya Network on Bean Research in Africa, Occasional Publications Series No 23 CIAT Kampala Uganda

Neilsen F Farley C and Wortmann C 1997 Farmer Participatory Research for Technology Development and Diffusion of Innovations (Keynote Paper) Proceedings of the Conference on Participatory Dryland Agricultural Research East of Mount Kenya 21 24 January 1997 ODA Embu Kenya

Nyabyenda P 1997 Les Recherches Multienvironmentales sur Haricots Effectuees au Rwanda de 1985 a 1990 Network on Bean Research in Africa Occasional Publications Series No 16 CIAT Kampala, Uganda

Nyabyenda P 1997 Point de la Recherche Multienvironmentale sur Haricot au Rwanda jusqu en 1993 Network on Bean Research in Africa, Occasional Publications Series No 17 CIAT Kampala, Uganda

Otysula, R M Nderitu J H and Buruchara, R A 1997 Growing climbing beans (Maharagwe Tambarizi) in Kenya KARI/CIAT publication

Ross S J 1996 Bean pests in Malawi Paper presented at the 3rd meeting of the Pan African working group on bean entomology held in Arusha Tanzania, November 1996

Scott J and M Maideni 1997 Socio economic survey of three important bean growing areas in Malawi Special publication of the Bean Improvement Project P O Box 158 Lilongwe Malawi

Snapp S VD Aggarwal and RM Chirwa 1997 Phosphorus and genotype can enhance to biological nitrogen fixation and productivity of a maize/bean intercrop in Malawi (Submitted to the journal of Field Crops Research)

Wortmann C 1997 Diagnosis of nutritional disorders using seed analysis Annual Report of the Bean Improvement Cooperative 40

Wortmann C and C E Eledu 1997 Distribution of bean seed types in Eastern Africa Annual Report of the Bean Improvement Cooperative 40

Wortmann C S C A Eledu and D Larsen 1997 Development of a database and atlas for bean in Africa First All Africa Crop Science Conference Pretoria, S Africa 14 16 Jan 1997

Wortmann C S and C Kaizzi 1997 Nutrient Balances in Eastern and Central Uganda First All Africa Crop Science Conference Pretoria S Africa 14 16 Jan 1997 also presented at the NUTMON Conference in Feb 1997

Wortmann C S and R A Kirkby 1997 Bean production in Africa systems constraints and research opportunities In Voysest O (ed) An ecoregional framework for bean germplasm development Documento de Trabajo No Centro Internacional de Agricultural Tropical (CIAT) Cali Colombia pp 29 54

Youngquist J and C S Wortmann 1997 Banana bean intercropping in eastern and central Africa In Voysest O (ed) An ecoregional framework for bean germplasm development Documento de Trabajo No Centro Internacional de Agricultural Tropical (CIAT) Cali Colombia pp 165 185

# **Project Staff List**

#### **Principal staff**

Aggarwal Vas Dev PhD Plant Breeder Site Coordinator (stationed in Lilongwe Malawi) Ampofo Kwasi James PhD Entomologist Site Coordinator (stationed in Arusha Tanzania) Buruchara, Robin PhD Plant Pathologist (stationed in Kampala Uganda) David Soniia PhD Sociologist (stationed in Kampala, Uganda) Farley Cary PhD Rockefeller Foundation Social Science Research Fellow (stationed in Kampala Uganda) Gridley Howard PhD Plant Breeder (stationed in Kampala Uganda) Kirkby Roger PhD Agronomist Project Manager (stationed in Kampala Uganda) Mukishi Pyndii PhD Plant Pathologist ECABREN Coordinator (stationed in Kampala Uganda) Nderitu John PhD Entomologist AHI Regional Research Fellow (stationed in Kakamega, Kenva) \*Nyabyenda Pierre PhD Plant Breeder ECABREN Coordinator Ross Sally MSc Entomologist (DFID) Associate Scientist (stationed in Lilongwe Malawi) \*Scott Jason MSc Agricultural Economist (DFID) Associate Scientist (stationed in Lilongwe Malawi) Wortmann Charles PhD Crop/Soil Productivity Specialist Site Coordinator (stationed in Kampala Uganda) \*Youngquist Wayne PhD Plant Breeder (stationed in Arusha Tanzania) **Research** assistants

Bashieja, Henry Laboratory Technician (stationed in Kampala, Uganda) Bua, Bosco MSc Research Assistant (stationed in Kampala Uganda) Eledu Charles MSc Research Associate (stationed in Kampala Uganda) Kasozi Sarah BSc Research Assistant (stationed in Kampala, Uganda) Lyimo Jackson Field Assistant (stationed in Arusha Tanzania) Mbvundula, Austen Dip Agri Technical Officer (stationed in Lilongwe Malawi) Maideni Martha BSc Assistant Social Scientist (stationed in Lilongwe Malawi) Massomo Said BSc Research Assistant (stationed at Arusha, Tanzania) Musa Suleiman Field Assistant (Systems) Dip (stationed in Kampala Uganda) Nalukenge Grace Field Assistant (Systems) Dip (stationed in Kampala Uganda) Suleiman, Sebuliba Field Assistant (stationed in Kampala Uganda)

\* Left CIAT during 1997

# Institutional abbreviations

AHI	African Highlands Initiative
ARC	Agricultural Research Corporation Sudan
ARC	Agricultural Research Council (South Africa)
ASARECA	Association for Strengthening Agricultural Research in Eastern and Central Africa
AUA	Alemaya University of Agriculture Ethiopia
CARE	(International NGO in Ethiopia, Uganda)
CIDA	Canadian International Development Agency
CMRT	Crop Management Research Training Course Egerton University Kenya
CRSP	Collaborative Research Support Project (of USAID)
DARTS	Department of Agricultural Research and Technical Services MoA, Malawi
DFID	Department for International Development of the UK
DRSA Butare	(MoA Rwanda)
DRT	Department of Research and Training Ministry of Agriculture Tanzania
EABRN	Eastern Africa Bean Research Network
EAT	(NGO in Kenya)
ECABREN	Eastern and Central Africa Bean Research Network
FAFIALA FARM Africa FOFIFA FSIPM	(International NGO in Ethiopia) Centre National de la Recherche Applique au Developpement Rural Madagascar Farming Systems Integrated Pest Management Project Malawi
GoM	Government of Malawi
GTZ DRIM	Rwanda
ICRAF	International Centre for Research in Agro Forestry
INERA	Institut National des Etudes sur la Recherche Agronomique D R Congo
IAR	Institute of Agricultural Research Ethiopia
IITA	International Institute of Tropical Agriculture
ISAR	Institut des Sciences Agronomiques du Rwanda
KARI	Kenya Agricultural Research Institute
MoA	Ministry of Agriculture
MSIRI	Sugar Industry Research Institute Mauritius
NARI	National agricultural research institute
NARO	National Agricultural Research Organisation Uganda
NARS	National agricultural research organization
NGO	Non governmental organization

OMMN	Organic Matter Management Network, Kenya
PABRA	Pan Africa Bean Research Alliance
PASOLAC	Programa de Agricultura Sostenible en las Laderas de America Central
PNL	Programme National Legumineuses Democratic Republic of Congo
REDSO RESAPAC	Regional Economic Development Services Office (of USAID) Reseau pour 1 Amelioration du Haricot ( <i>Phaseolus</i> ) dans la Region de 1 Afrique Centrale
SABRN	Southern Africa Bean Research Network
SACCAR	Southern Africa Centre for Cooperation in Agricultural Research and Training
SADC	Southern Africa Development Community
SDC	Swiss Agency for Development and Cooperation
UNIBU	Universite National du Burundi
USAID	United States Agency for International Development
WVI	World Vision International Angola/Rwanda