Comparison of pasting and gel stability of waxy and normal starches from potato, maize and rice with the novel waxy cassava starch under thermal, chemical and mechanical stress.

Journal:	Journal of Agricultural and Food Chemistry
Manuscript ID:	jf-2010-001606.R2
Manuscript Type:	Article
Date Submitted by the Author:	26-Feb-2010
Complete List of Authors:	Sánchez, Teresa; CIAT, Cassava Project Dufour, Dominique; Centre de Coopération Internationale en Recherche Agronomique pour le Développement (CIRAD), PERSYST, UMR QUALISUD; CIAT, Cassava Project Moreno, Isabel; CIAT, Cassava Project Ceballos, Hernán; CIAT, Cassava Breeding Project



1	
2	
3	
4	
5	
6	
7	Comparison of Pasting and Gel Stability of Waxy and Normal
8	Starches from Potato, Maize and Rice with a Novel Waxy
9	Cassava Starch under Thermal, Chemical and Mechanical
10	Stress.
11	
12 13	
14	TERESA SÁNCHEZ [†] , DOMINIQUE DUFOUR ^{†‡,} , ISABEL XIMENA MORENO [†] AND HERNÁN
15	CEBALLOS ^{†*}
16	
17	
18 19	
20	
21	
22	
2324	
25	
26	† Centro Internacional de Agricultura Tropical (CIAT), Apdo Aéreo 6713, Cali,
27	Colombia; [‡] Centre de Coopération Internationale en Recherche Agronomique pour le
28	Développement. (CIRAD); UMR Qualisud, 34398 Montpellier Cedex, France
29	
30	
31	
32	
33	
34	* Author to whom correspondence should be addressed. Tel: +57 2 445-0125. Fax: +57 2
35	445-0083. E-mail: h.ceballos@cgiar.org .

ABSTRACT

1

2

3

4

5

6

7

8

9

10

11

12

13

14

15

16

17

18

19

20

21

Functional properties of normal and waxy starches from maize, rice, potato and cassava as well as the modified waxy maize starch COLFLO® 67 were compared. The main objective of this study is to position the recently discovered spontaneous mutation for amylose-free cassava starch in relation to the other starches with well known characteristics. Paste clarity, wavelength of maximum absorption (λ Max), pasting properties, swelling power, solubility and dispersed volume fraction measurements and gel stability (acid and alkaline resistance, shear, refrigeration and freeze/thaw stability) were evaluated in the different types and sources of starch included in this study. λ Max in the waxy cassava starch was reduced considerably in comparison with normal cassava starch (535) versus 592 nm). RVA peak viscosity of waxy cassava starch was larger than in normal cassava starch (1119 vs 937cP) and assuming a position intermediate between the waxy potato and maize starches. Acid, alkaline and shear stability of waxy cassava starch was similar to normal cassava except for alkaline pH where it showed a low effect. Gels from normal root and tubers starches after refrigeration and freeze/thaw had lower syneresis than cereal starches. Gels from waxy starches (except for potato) did not present any syneresis after 5 weeks of storage at 4 °C. Waxy cassava starch was the only one not showing any syneresis after five weeks storage at -20 °C. Natural waxy cassava starch is therefore, a promising ingredient to formulate refrigerated or frozen food.

22 23

24 25

Key words: syneresis; gel stability; functional properties; waxy cassava starch; storage

2

3

4

5

6

7

8

9

10

11

12

13

14

15

16

17

INTRODUCTION

The markets for industrial starches are expanding and current demand is satisfied mostly by four crops: potato, maize, wheat and cassava or tapioca (Manihot esculenta Crantz) (1, 2). Cassava is particularly important as a source of starch in tropical and subtropical regions of the world. About 84.5% of dry root weight of cassava is starch (3). Compared with other root and tuber tropical crops, cassava starch and its biosynthesis have been well studied (1-8). The starch granules are generally round (oval), with a flat surface on one side (truncated). The size of individual granules ranges from 5 to about 40 µm, with reported averages varying from 5.4 to 17.2µm (5, 6). However, recently a mutation with considerably smaller starch granule size has been reported (9). Starches from cassava and potato share some similarities: they produce relatively bland pastes, with higher viscosity, better clarity and lower retrogradation rates than starches from cereals. They also possess lower levels of proteins and lipids (1, 2). On the other hand, functional properties of potato starch are influenced by the presence of phosphate monoesters groups in its amylopectin and their large granule size (5).

18

19

20

21

22

There is a widespread variation of cassava starch biochemical and functional properties reported in the literature (5, 6, 10). In a description of analyses made in starches from more than 4000 genotypes recently published, average amylose content was found to be 20.7% (3). An amylose-free (or waxy) natural mutation

- has also been reported (11) as well as the application of genetic transformation
- 2 for the development of cassava with a waxy starch (12).

- 4 Many comparisons of the physicochemical and functional properties of starches
- 5 from different crops have been published (1, 2, 13-19). Normal cassava and
- 6 potato starches have high swelling power and dispersed volume fraction
- 7 compared with starches from other tropical root and tuber crops (19).
- 8 Comparisons between normal and transgenic waxy cassava starch
- 9 demonstrated that the later increased the clarity and stability of gels, increased
- 10 the granule melting temperature by almost 2 °C, without affecting particle size or
- chain length distributions or phosphorous contents (12).

12

13

- In spite of the diversity offered by native starches from different crops, they
- cannot satisfy the different demands by different industries (adhesives,
- 15 agrochemicals, cosmetics, detergents, food, medical oil and gas, paper and
- board, pharmaceutical, plastics, purification, beverages, textile (1, 2)) and
- 17 chemical or physical modifications in vitro are required. However, these
- modifications are often environment unfriendly, imply additional costs, and there
- 19 is a growing preference by consumers for natural, unmodified products.
- Therefore, there is an increasing interest and growing opportunities (conventional
- 21 breeding and genetic transformation) in achieving some of these modifications in
- 22 planta (1, 2). The recent discovery of two starch mutations in cassava (9, 11) is
- 23 relevant because it widens the applications and competitiveness of cassava

starch, they offer the advantages of modifications in planta, and because this

2 crop is a key source of starch for tropical regions of the world. There are ongoing

efforts to develop commercial cassava varieties with waxy starch. Field

4 selections will be conducted in Thailand by mid 2010.

5

3

6 The aim of the present study was to compare physicochemical and functional

7 properties of normal and waxy starches from different crops, taking advantage of

the recent availability of a natural mutation for waxy cassava starch in genotype

9 AM206-5 (11).

10

11

12

13

14

15

16

17

18

19

20

21

22

23

8

MATERIALS AND METHODS

Raw Material

Cassava starch isolation. Freshly cut pieces of cassava roots were suspended in tap water and crushed in a 4 liters capacity Waring Commercial blender (New Hartford, CT, USA). The slurry was filtered through a 100 μm sieve. The starch was allowed to settle and the supernatant decanted off. Solids were washed with distilled water twice and centrifuged at 8000 rpm for ten minutes (20). The sample was then dried in an oven with fan-forced ventilation at 40 °C for two days (Thelco Oven Model 28, Precision Scientific Subsidiary of GCA Corporation. Chicago, USA). Starches from four non-waxy genotypes were included in this study. Mutant 7 is a starch from a genotype that has frequently shown distinctive properties. The other three genotypes have been released for

commercial production and are adapted to contrasting environments in

Colombia. CM 523-7 is a variety adapted to the acid soil savannas. MPER 183 is
adapted to the mid-altitude valleys environment. MTAI 8 was released in
Thailand as Rayong 60 and is adapted to sub-humid conditions. The study also
includes the waxy cassava starch from clone AM 206-5 (11). This clone was
obtained from a self-pollination that allowed the expression of the recessive trait
responsible for the production of amylose-free starch. It is a natural mutation
similar to those observed in other crops. The starch of this clone completely lacks
amylose, based on DSC analysis. All cassava starches were obtained following
the same extraction protocol on root samples from plants grown in CIAT
Experimental Farm in Palmira, Colombia which is approximately 1000 meters
above sea level (m.a.s.l.) and harvested at 10 months after plating.

Commercial starches. Normal and waxy commercial starches were used in this study. Maize (*Zea mays*) starches were from Roquette, Lestrem, France and potato (*Solanum tuberosum*) starches from Avebe, The Netherlands. Normal rice (*Oryza sativa*) from Bangkok Starch Industrial CO., Ltd, Thailand and waxy rice was from Remy Industries, Belgium. In addition the modified maize starch COLFLO® 67 from National Starch (France) was also included in the study. This starch was obtained by reticulation/stabilization of native waxy maize starch.

Starch characterization

- **Moisture content.** This parameter was determined on 10 g of starch samples
- 23 (iw) which were then placed at 100 °C for 24 h and weighted again (fw). Moisture

1 expressed as percentage was determined as (fw / iw)*100. Three different

quantifications per starch sample were made and mean values were then

calculated.

4

7

8

9

10

11

12

13

14

2

3

5 **Amylose content.** This parameter was measured following standard colorimetric

6 procedures (21). Starch granules were first dispersed with ethanol and then

gelatinized with sodium hydroxide 1N. An aliquot was then acidified and treated

with a 2% iodine solution, which produces blue-black stain coloration. The color

intensity, which is related to amylose content, was then measured with a

spectrophotometer (620 nm wavelength) and compared with standard curves

(using amylose concentrations ranging from 0 to 30%). Curves were obtained

using purified amylose extracted from potato tubers and amylopectin extracted

from cassava roots (variety AM 206-5 (11)). Three different quantifications per

starch sample were made and mean values were then calculated.

15

16

17

18

19

20

Paste clarity. The methodology suggested by Craig et al. (22) was used. A 1%

dry base (db) aqueous dispersion of starch was boiled at 97 °C (1000m above

sea level) with shaking thoroughly every 5 min for 30 min. Transmittance was

measured after cooling to room temperature at 650 nm. Two different

quantifications per starch sample were made and mean values were then

calculated.

22

Wavelength of maximum absorption (λ Max). The formation of iodine complexes with amylose, amylopectin and their mixture was determined after solubilization in 1M KOH for 3 days at 4 °C under stirring. The solution was diluted to 0.1 M KOH at a final polymer concentration of 1 g L⁻¹. One ml of 0.1N HCl, 3 ml of distilled water and 0.2 ml of iodine solution (2% Kl, 0.2% l₂) were added to 1 ml of glucan solution in 0.1N KOH. Absorption spectrum was recorded with a μQUANT Spectrophotometer (BioTek Instruments, Winooski, U.S.A) between 450 and 700 nm (19).

Pasting properties. Hot starch dispersion viscosity profiles were obtained with a Rapid Visco Analyzer model RVA-4 Series (Newport Scientific, Australia). Starch (1.25 g db) was dispersed in distilled water (near 23 cm³) to 5% suspension. Starch concentration is critical for RVA results. The concentration used was adequate for comparing different starches falls within the range of concentrations frequently reported literature. Viscosity was recorded using the temperature profile: holding at 50 °C for 1 min, heating from 50 °C to 90 °C at 6 °C min⁻¹, holding at 90 °C for 5 min, and then cooling down to 50 °C at 6 °C min⁻¹. The gel was then maintained 2 min at 50 °C with continuous stirring at 160 rpm. Four parameters were measured: pasting temperature (PT), peak viscosity (PV), hot paste viscosity at the end of the plateau at 90 °C (HPV) and the cool paste viscosity (CPV) at 50 °C (19.33 min analysis). With them, three additional parameters were calculated: breakdown (BD), estimated as PV-HPV; setback (SB), estimated as CPV-PV; and consistency (CS), estimated as CPV-HPV.

- 2 Swelling power, solubility and dispersed volume fraction measurements.
- 3 Swelling power (SW) and solubility patterns (SO) (23) were determined using 1%
- 4 db (w/w) starch dispersions (0.28 g db dispersed in 27.72 g of distilled water) at
- 5 60, 75 and 90 °C. The low concentration used in the study was chosen to obtain
- 6 an optimal separation between the pellet and supernatant phases after
- 7 centrifugation. Paste was prepared in RVA starting at 35 °C for 1 min, increasing
- 8 temperatures at 6 °C min⁻¹ rate. Three different and independent analyses were
- 9 made holding final temperatures at 60, 75 or 90 °C for 2.5 min. Stirring was at
- 10 960 rpm for the first minute and then maintained at 160 rpm during the entire
- analysis. The paste was immediately transferred to a 50 cm³ centrifuge tube. The
- supernatant and sediment after centrifugation for 10 min at 6000 g at 25 °C were
- collected and weighed (Wsu and Wse, respectively) then dried at 100 °C for 24 h
- and 48 h respectively and weighed (Dsu and Dse, respectively). The values thus
- obtained were used to calculate three parameters: concentration of soluble
- material in the supernatant (solubility), the swelling power and the volume
- 17 fraction of the dispersed phase (Φ) as follows:
- 18 Solubility (% db) = 100 * Dsu / 0.28
- Swelling Power (g $_{water}/g$ $_{Starch}$) = (Wse Dse)/Dse
- 20 $(\Phi) = (27.91 (Wsu Dsu))/27.91$
- Factor 27.91 is calculated as total volume (cm³) of the paste.
- 22 Starch specific density is 1.5 g cm⁻³
- 23 $27.91 = 27.72 + (0.28 / 1.5) \text{ cm}^3$

2 Acid and alkaline resistance. The starch sample (5%, w/v, db) was dispersed 3 in 25 ml of distilled water, in 25 ml potassium chloride and sodium borate solution 4 0.1M (pH9), or in 25 ml citrate-phosphate buffer 0.2M (pH3). A RVA was used 5 with the same profiles mentioned above for the analysis of pasting properties. 6 CPV: Cool paste viscosity at 50 °C (19.33 min of analysis) for the different pHs 7 was reported as: CPVpH3, CPV_{Water} and CPVpH9. The acidity effect was defined 8 as the ratio between CPVpH3/CPV_{Water}, and the basic effect, as the ratio 9 between CPVpH9/CPV_{Water} (14, 24). These formulas indicate that pH-resistant 10 gels have values around 1. Susceptible gels, on the other hand, will result in 11 values relatively distant from 1 (either close to 0 or above 2).

12

13

14

15

16

17

18

Shear stability. The shear effect was measured using the following ratio CPV_{shear} / CPV (14). CPV is the same parameter described above in the Pasting Properties section. CPV_{shear} was recorded using the same temperature profile but there was a change in stirring: 2 min after the maximum temperature (90 °C) had been reached stirring was increased to 960 rpm for 3 min. Then stirring and temperature profile continued as in the standard pasting properties analyses.

19

20

21

22

23

Refrigeration and Freeze/thaw stability. Paste was prepared in RVA (5% db, w/w, containing 0.1% sodium azide) from 35 °C, increasing temperatures at 6 °C min⁻¹ rate to 93 °C (the water boiling temperature at Cali, Colombia is 97 °C) and maintained during 2 min. Protocol followed common procedures (12, 14, 18) with

1	slight modifications (pastes were prepared using the RVA and the starch
2	concentration was 5% rather than 4%).
3	
4	Syneresis after refrigeration. 10 centrifuge tubes were filled with approximately
5	6 g of gel (WG) and stored at 4 °C. The study lasted for five weeks. Every 7 days,
6	two tubes were taken out of the refrigerator and held at room temperature during
7	1 hour. Tubes were centrifuged at 5000 rpm for 10 min and supernatant was
8	separated and weighted (WS). Syneresis was calculated as WS/WG*100
9	
10	Syneresis after freeze/thaw. 10 centrifuge tubes were filled with approximately
11	6 g of gel (WG) and stored at -20 °C. The study lasted for five weeks. Every 7
12	days, two tubes were taken out of the freezer and held during 1.5 h in a water
13	bath (30 °C). Samples were then centrifuged (5000 rpm for 10 min) and then
14	supernatant was separated and weighted (WS). Syneresis was calculated as
15	WS/WG*100.
16	
17	All analyses were replicated. In the case of moisture and amylose content, paste
18	clarity, and swelling power three independent replications were used. For
19	wavelength of maximum absorption, pasting properties and gel stability tests
20	results are based on two replications.
21	

22 **RESULTS**

1 The physicochemical properties of the different starches included in this study 2 are presented in **Table 1**. Paste clarity in normal starches ranged from 10% (rice) 3 to 88% (potato). Paste clarity of normal cassava was intermediate, around 50%. 4 Waxy starches from each crop showed higher paste clarity than their respective 5 normal starches. The change was particularly noticeable in the case of maize 6 and much smaller in the case of potato and rice. The modified starch COLFLO® 7 67 had very low paste clarity (about 5%). As expected, amylose content in waxy starches (including COLFLO® 67) was negligible except for potato that showed 8 9 values around 8% (this can be explained by the branched amylopectin molecules 10 of potato starch (25)). The normal rice starch analyzed in our study had a relatively low level of amylose (around 10%). λ Max values were clearly higher in 11 12 the gels from normal starches compared with waxy starches from different crops. 13 Figure 1 illustrates the absorbance spectrums of gels from different starches in the presence of iodine. The color of waxy gels was brown, starch containing 14 15 amylose developed blue gels. The intensity of the color was related to amylose 16 content, the highest absorbance spectrum are for the starches with highest 17 amylose content. 18 19 Effects of pH and shearing in gels from the starches analyzed in this study are 20 presented in Table 2. Acid conditions in normal starches showed a minimum 21 effect on maize starch, increasing the viscosity of its gels (1.23), followed by rice (0.72), potato (0.58) and then the different cassava samples (from 0.39 in CM 22

523-7 to 0.53 in MTAI 8. Mutant 7 had the lowest resistance among non-waxy

cassava samples (0.36). Differences in the performance of gels from waxy and normal starches from cassava or rice were not large (**Table 2**). On the other hand, waxy maize starch had a considerably lower resistance to acid medium than normal maize starch (0.45 versus 1.23). In the case of potato the effect on acid pH resistance was also lower in the waxy starch compared with normal starch but the difference was not as marked as in the case of maize. The modified COLFLO® 67 had better stability than standard waxy or normal maize starches with a value very close to 1.

Alkaline pH effect increased viscosity and was also highest in the case of normal maize starch (4.12) and lowest for potato (1.53). Normal cassava starches assumed intermediate values ranging from 2.77 (MPER 183) to 3.73 (MTAI 8). Waxy cassava did not show much difference compared with normal cassava starches for the effects of alkaline pH, with a slightly better resistance. The alkaline pH resistance of waxy maize gels was considerably better (2.32) than that of the normal maize gels (4.12). The effect of alkaline pH on waxy potato starch, on the other hand, increased from 1.53 to 2.26. COLFLO® 67 had the lowest effect of alkaline pH (1.33) of all the starches analyzed (**Table 2**).

Shear effect values among normal starches was lowest in maize and rice (1.13 and 0.94, respectively), highest in potato (0.52) with intermediate values for cassava (ranging from 0.55 in MTAI 8 up to 0.67 in MPER 183, **Table 2**). Waxy cassava and potato starches did not show much difference in shear effect

- compared with their normal counterparts. In the case of waxy maize, on the other
- 2 hand, there was a drastic resistance reduction (from 1.13 down to 0.35). Shear
- 3 effect of COLFLO® 67 (1.09) was similar to normal maize.

- 5 Pasting characteristics of the different starches analyzed are presented in **Table**
- 6 3, as well as in **Figures 2** and **3**. The lowest PT for normal starches was found in
- 7 root and tuber starches. Cassava clones CM 523-7 and, MTAI8 had the lowest
- 8 values (63.3 and 63.7 °C, respectively), with slightly higher values in potato (65.2
- 9 °C) and the other cassava starches (64.8 °C in MPER 183 and 68.0 °C in Mutant
- 7). Cereals had the highest PT: 84.0 °C for rice and 89.0 °C for maize. PT in the
- case of waxy potato was about the same as normal potato (65.9 vs. 65.2 °C).
- Waxy cassava showed a slightly higher value (≈ 2 °C) compared with the normal
- versions (except for Mutant 7, which showed the highest PT among cassava
- starches). Waxy maize and COLFLO® 67, on the other hand, had a drastic
- reduction in PT (from 89.0 down to around 70 ℃, **Table 3**).

16

- 17 As expected, PV of normal starches was highest in potato (2550 cP), lowest in
- maize (176 cP) and rice (343 cP) and intermediate in the different cassava
- 19 starches (ranging from 876 up to 1006 cP). Absence of amylose in the starch
- increased PV in cassava (up to 111 cP) and especially in maize (up to 973 cP).
- 21 Waxy rice did not show a very large increase in PV (498 compared with 343 cP).

1 COLFLO® 67 had a peculiar amylogram with a high heat and shear stability
2 (**Figure 3**) continuously increasing viscosity. Therefore, it was not possible to
3 determine PV, BD, SB or CS values. A longer analysis may have shown better
4 changes in viscosity. The RVA profile used, however, is the standard in many

5 laboratories and facilitates comparisons between starches.

Table 3 also presents the results of BD, which was negative in maize (-30 cP), intermediate in normal cassava starches (ranging from 324 in Mutant 7 up to 500 in CM 523-7) and highest in potato (1204 cP). BD in waxy maize starch was much higher than in its normal counterpart (307 vs. -30 cP) and slightly higher in waxy versus normal cassava and potato starches. Potato showed the highest drop in viscosity (SB) among normal starches (-1082 cP), followed by cassava (values ranging from -157 to -364 cP) and then by maize (SB value of -15 cP). Mutant 7 showed a distinctive performance among non-waxy cassava starches, with a small SB magnitude (-157 cP). The absence of amylose accentuated the SB value of different starches: for maize from -15 to -289 cP; for cassava from an average of -323 cP (excluding Mutant 7) to -595 cP; and in potato from -1082 to -1268 cP. Normal and waxy rice starches had positive SB values and were similar to each other.

The last column in **Table 3** summarizes the values for CS. Cereal starches had lower values. Normal maize starch had actually a negative value (-45 cP) whereas rice starch had small positive one (34 cP). Normal starches from

1 cassava and potato had more or less similar values with those from several

2 cassava cultivars slightly higher than that of potato. Amylose-free starches had

opposite effects on the CS of maize (which increased from -45 up to 31 cP) and

rice (increasing from 34 to 54 cP), compared with that of cassava and potato

(which were reduced to 37 and 13 cP, respectively, from values > 100 cP).

6

8

9

10

11

12

13

3

4

5

7 Reliability of the information provided in **Table 3** is adequate, based on the

standard deviations values provided. Figure 2 helps visualizing the main trends

in viscosities of different normal starches: a very high PV for potato starch, low

values for cereal starch and intermediate performance of the cassava starches.

The delayed gelatinization of Mutant 7 is also apparent. Figure 3 illustrates how

the recently discovered waxy starch mutation would offer a performance

intermediate between waxy maize and waxy potato starches, regarding PV.

14

15

16

17

18

19

20

21

22

Figures 4a and 4b present the values for SO and SW, respectively, estimated at

three different temperatures. **Figure 4c** illustrates the Φ values for the starches

analyzed. The coefficient of variations (26) for SO and SW were ≤ 6 (data not

presented) except for SO at 60 °C (which for most cases was still too low for

starch to start the absorption of water). This information is, therefore, considered

to be reliable. Normal cereal starches (rice and maize) showed low SO at 60 and

75 °C but the highest at 90 °C. As expected, SO of waxy starches was generally

lower than in their normal counterparts. However, in the case of waxy cassava

SO increased, particularly at 90 °C. COLFLO® 67 had a very low SO which did not increased with temperature.

3

6

7

8

4 Normal maize starch had the lowest SW values regardless the temperature

5 (Figure 4b). At 60 °C normal potato starch had swelling values intermediate

between those of maize and cassava. Differences in SW were generally not

large. At 75 and 90 °C however, SW were much higher in the waxy version of the

starches of each crop, particularly in the cases of cassava and potato. SW for

9 COLFLO® 67 was always higher than for normal maize, particularly at 75 °C.

10

11

13

14

15

Φ for waxy potato starch at 90 °C reached the value of one. There was no

separation between pellet and supernatant after centrifugation of the gel (Figure

4c). To achieve separation it would have been necessary to reduce the

concentration of the starch below 1%. This result suggests that SW of waxy

potato at 90 °C could be even higher than the value presented in Figure 4b.

16

17

18

19

20

21

22

23

Syneresis in gels maintained in refrigerated conditions for up to five weeks is

illustrated in Figure 5. The highest syneresis values were observed in gels from

normal maize, rice and potato starches and COLFLO® 67. Cassava Mutant 7

showed the highest syneresis for a non-waxy cassava starch, followed by MTAI 8

(but with considerably lower values). Gels from waxy potato had much lower

syneresis than its normal counterpart, but it was still measurable. Gels from waxy

maize, rice and cassava as well as normal rice and cassava starches (CM 523-7

and MPER 183) had negligible levels of syneresis showing a very stable

behavior under storage at 4 °C.

3

2

- 4 Syneresis, evaluated as a parameter for freeze/thaw stability, is illustrated in
- 5 Figure 6. The largest values were observed in normal potato, maize and rice
- 6 starches and COLFLO® 67, with magnitudes increasing consistently through
- 7 time. There was an interesting variation in different non-waxy starches from
- 8 cassava with relatively high syneresis values for MTAI 8, followed by Mutant 7,
- 9 MPER 183 and CM 523-7. Waxy potato and maize starches had a significantly
- 10 lower syneresis values compared with their normal counterparts, and had a
- performance similar to several normal cassava starches. Waxy cassava and rice
- starches showed a very interesting performance with no syneresis measurable
- up to five weeks under freezing conditions.

14

15

DISCUSSION

- 16 The main contribution of this study is to locate the performance of the recently
- discovered spontaneous mutation of amylose-free cassava starch (11) and to
- compare it with those of well known normal and waxy starches.

- 20 Paste clarity of normal cassava was intermediate between those of the cereals
- 21 (maize and rice) and potato (**Table 1**). Paste clarity was low in COLFLO® 67,
- 22 higher in normal and highest in waxy maize. Paste clarities of waxy starches
- 23 were higher than their respective normal counterparts, as reported in the

literature (2, 27-29). The low λ_{Max} value for normal rice was also reported by

2 Tetchi et al. (19). Acid pH resistance was lower in waxy than in normal maize.

There seems to be no major change in the shear effect of waxy cassava starch

4 compared with its normal counterpart (**Table 2**).

5

8

9

10

11

12

13

3

6 The general shape of the amylogram of the amylose-free cassava mutant would

7 fall between those of waxy maize and waxy or normal potato starches (Figures 2

and 3). In the case of cassava, PV tends to increase but not as much as the

increase observed between normal and waxy maize starch. In a comparison

between transgenic waxy cassava and wild type cassava starch (12) it was found

that the latter had a higher PV. We have found the opposite in our study. PV in

normal maize and rice was lower than in the respective versions, as reported in

the literature (2, 18, 29, 30).

14

16

17

18

19

20

Waxy and normal potato starches did not show much difference in PT. However,

in the case of maize, PT was lower in waxy than in normal starch. In the case of

cassava, there was a slight increase in PT of waxy compared with the non-waxy

cassava samples. PT of Mutant 7 was the highest of the studied root and tubers

starches. SB was smaller in waxy starches compared with their normal

counterparts, as already reported in the literature (29).

21

22 SO at 60 °C were very low, in agreement with the information from **Table 3**

23 regarding pasting temperatures > 60 °C. In general, SO in waxy starches

increased compared with their normal counterparts as final temperature was increased (**Figure 4a**). Waxy cassava starch had lower SO at 60 °C but higher SO at 90 °C, compared with the normal cassava starches. Trends in the case of potato starch could not be clearly established because of difficulties in separating the different phases at 90 °C. SO was measured under the shearing conditions of the RVA, which offers the advantage of a uniform paste but may result in slight overestimations.

According to the literature, swelling in normal maize increases with temperature but the rate of change was much higher in waxy maize (2, 18). Similarly, swelling of waxy potato starch increased much faster with higher temperatures than normal potato starch (17). We found similar trends in our study. Normal cassava starch showed the highest SW at 90 °C. It had similar values than normal potato at 75 °C, lower values at 90 °C and higher values at 60 °C. In this study, SW of normal cassava agree with those reported elsewhere (31).

Syneresis in normal cassava was low, but it was much lower in waxy cassava (Figures 5 and 6). This is particularly relevant in the case of freeze-thaw analyses in which waxy cassava and rice were the only starches with total absence of syneresis until the end of the experiment. This finding agrees with results on transgenic waxy cassava starch already reported (12) and highlights an advantage of using waxy cassava in comparison with other waxy and non-waxy starches. It has been reported that even after three freeze/thaw cycles the

1 only starch showing no syneresis was the amylose-free transgenic cassava 2 starch (12). The low syneresis value observed for normal rice in Figure 5 may be 3 due to the low amylose content of the particular rice starch analyzed in this study. 4 5 Pasting properties of the waxy cassava starch reported in this study have slight 6 differences with those in the original report (11). This in part is due to differences 7 in the sample arising from different environmental conditions in which AM 206-5 8 was grown. 9 10 As stated by BeMiller (32), the potential for new commercial starches can be 11 even greater when biological and chemical modifications are combined. BeMiller, 12 also stated that after thousand of studies, starch remains a beautifully mysterious 13 substance. Our study provides an insight of several distinctive properties of the 14 recently discovered spontaneous mutation of an amylose-free cassava starch. 15 This, in turn, will define the applications where it could potentially offer 16 advantages over normal cassava starch or as alternative to amylose-free 17 starches from other crops. 18 19 **ACKNOWLEDGMENTS** 20 Different starches used in this study were kindly provided by Nick de Vetten 21 (AVEBE, The Netherlands), Agnès Sabaté (INRA, France), Klanarong Sriroth

23

22

(Kasetsart University, Thailand) and National Starch Co (USA).

ABBREVIATIONS USED

- 2 PT: pasting temperature; PV: peak viscosity; HPV: hot paste viscosity; CPV: cool paste
- 3 viscosity; BD: breakdown: SB: setback; CS: consistency; SW: swelling power; SO
- 4 solubility patterns

5

6

1

LITERATURE CITED

- 7 (1) Davis, J.P.; Supatcharee, N.; Khandelwal, R.L.; Chibbar, R.N. Synthesis of
- 8 novel starches in planta: opportunities and challenges. Starch/Stärke 2003,
- 9 *55*, 107-120.
- 10 (2) Ellis, R.P.; Cochrane M.P.; Dale, M.F.B.; Duffus, C.M.; Lynn, A.; Morrison,
- 11 I.M.; Prentice, R.D.M.; Swanston, J.S.; and Tiller, S.A. Starch production and
- industrial uses. *J. Sci. Food Agric.* **1998**, *77*, 289-311.
- 13 (3) Sánchez, T.; Mafla, G; Morante, N.; Ceballos, H.; Dufour, D.; Calle, F.;
- Moreno, X.; Pérez J. C.; Debouck, D. Screening of starch quality traits in
- cassava (*Manihot esculenta* Crantz). *Starch/Stärke* **2009**, *61*, 12-19. Erratum:
- 16 Starch/Stärke **2009**, *61*, 310.
- 17 (4) Rickard, J.E.; Asaoke, M.; Blanshard, J.M.V. The physico-chemical properties
- of cassava starch. *Trop. Sci.* **1991**, *31*, 189-207.
- 19 (5) Hoover, R. Composition, molecular structure, and physicochemical properties
- of tuber and root starches: a review. Carbohydr. Polym. 2001, 45, 253-267.
- 21 (6) Moorthy, S.N. Tropical sources of starch. In Starch in food; Eliasson A.C. Ed.
- 22 CRC Press, Boca Ratón, Fl., **2004**; pp 321-359.
- 23 (7) Sriroth, K.; Santisopasri, V.; Pechalanuwat, C.; Kurotjanawong, K.;
- 24 Piyachomkwan, K.; Oates, C.G. Cassava starch granule structure-function

- properties: influence of time and conditions at harvest of four cultivars
- 2 cassava starch. *Carbohydr. Polym.* **1999**, *38*, 161-170.
- 3 (8) Munyikwa, T.R.I.; Lageveld, S.; Salehuzzaman, S.N.I.M.; Jacobsen, E.;
- 4 Visser, R.G.F. Cassava starch biosynthesis: new avenues for modifying
- starch quantity and quality. *Euphytica* **1997**, *96*, 65-75.
- 6 (9) Ceballos, H.; Sánchez, T.; Tofiño, A. P.; Rosero, E. A.; Denyer, K.; Smith,
- A.M.; Dufour, D.; Morante, N.; Pérez, J. C.; Fahy, B. Induction and
- 8 identification of a small-granule, high-amylose mutant in cassava (*Manihot*
- 9 esculenta Crantz). J. Agric. Food Chem. **2008**, *56*, 7215-7222.
- 10 (10) Defloor, I.; Dehing, I.; Delcour, J. A. Physico-chemical properties of cassava
- 11 starch. *Starch/Stärke* **1998**, *50*, 58-64.
- 12 (11) Ceballos, H.; Sánchez, T.; Morante, N.; Fregene, M.; Dufour, D.; Smith,
- 13 A.M.; Denyer, K.; Pérez, J.C.; Calle, F.; Mestres, C. Discovery of an amylose-
- 14 free starch mutant in cassava (Manihot esculenta Crantz). J. Agric. Food
- 15 *Chem.* **2007**, *55*, 7469-7476.
- 16 (12) Raemakers, K.; Schreuder, M.; Suurs, L.; Furrer-Verhorst, H.; Vincken, J.P.;
- de Vetten, N.; Jacobsen, E.; R.G.F. Visser. Improved cassava starch by
- antinsense inhibition of granule-bound starch synthase I. *Mol. Breed.* **2005**,
- 19 *16*, 163-172.
- 20 (13) Peroni, F. H. G.; Rocha, S.; Franco, M. L. Some structural and physico-
- chemical characteristics of tuber and root starches. *Food Sci. Tech. Int.* **2006**,
- *12*, 505-513.

- 1 (14) Praznik, W.; Mundigler, N.; Kogler, A.; Pelzl, B.; Huber A. Molecular
- 2 background of technological properties of selected starches. Starch/Stärke
- 3 **1999**, *51*, 197-211.
- 4 (15) Li, J-Y; Yeh, A-I. Relationships between thermal, rheological characteristics
- 5 and swelling power for various starches. J. Food Eng. 2001, 50, 141-148.
- 6 (16) McPherson, A.E.; Jane, J. Comparison of waxy potato with other root and
- 7 tuber starches. *Carbohydr. Polym.* **1999**, *40*, 57-70.
- 8 (17) Visser, R.G.F.; Suurs, L.C.J.M.; Steeneken, P.A.M.; Jacobsen, E. Some
- 9 physicochemical properties of amylose-free potato starch. Starch/Stärke
- 10 **1997**. *49*. 443-448.
- 11 (18) Hoover. R.; Manuel, H. The effect of heat-moisture treatment on the
- structure and physicochemical properties of normal maize, waxy maize, dull
- waxy maize and amylomaize V starches. J. Cereal Sci. 1996, 23, 153-162.
- 14 (19) Tetchi F.A.; Sabaté, A.R., Amani G.N. Colonna, P. Molecular and
- physicochemical characterization of starches from yam, cocoyam, cassava,
- sweet potato and ginger produced in the Ivory Coast. *J Sci. Food Agric.* **2007**,
- 17 *87*, 1906-1916.
- 18 (20) Aristizábal, J.; Sánchez, T. Guía técnica para producción y análisis de
- 19 almidón de yuca. Boletín de Servicios Agrícolas de la FAO Number 163.
- 20 Roma, Food and Agriculture Organization of the United Nations. **2007**.
- 21 (21) ISO 6647 (F). Riz: Détermination de la teneur en amylose, **1987**.
- 22 (22) Craig, S.A.S.; Maningat, C.C.; Seib, P.A.; Hoseney, R. C. Starch paste
- 23 clarity, *Cereal Chem.* **1989**, *66*, 173-182.

- 1 (23) Mestres, C.; Nago, M.; Akissoë, N.; Matencio, F. End use quality of some
- African corn kernels. 2. Cooking behavior of whole dry-milled maize flours;
- incidence of storage. *J. Agric. Food Chem.* **1997**, *45*, 565-571.
- 4 (24) Dufour D., Hurtado J. J., Ruales J. Mestres C. Functional properties of
- 5 starches from tropical roots and tubers: starch behaviour under different agro-
- 6 industrial stress conditions. In: Proceedings of Twelfth Symposium of the
- 7 International Society for Tropical Root Crops (ISTRC): Potential of root crops
- for food and industrial resources. Nakatani M. and Komaki K., Eds. Sept. 10-
- 9 16, 2000. Tsukuba, Japan. **2002**, 21-24.
- 10 (25) Gerard, C., Barron, C., Colonna, P., Planchot, V. Amylose determination in
- genetically modified starches. *Carbohydr. Polym.* **2001**, *44*, 19-27.
- 12 (26) Steel, G.D. Torrie, J.H. Principles and Procedures of Statistics. McGraw-Hill
- 13 Book Company. New York. **1960**, pp 20.
- 14 (27) Amani, N. G.; Dufour, D.; Mestres, C. Resistance to technological stress of
- yam starch gels. FoodAfrica, Internet Paper for Food Safety and Quality
- Management. FoodAfrica, Internet Forum 31 March-11 April 2003
- 17 (http://foodafrica.nri.org).
- 18 (28) Visser, R.G.F.; Suurs, L.C.J.M.; Bruinenberg, P.M.; Bleeker, I.; Jacobsen, E.
- 19 Comparison between amylose-free and amylose containing potato starches.
- 20 Starch/Stärke **1997**, 49, 438-443.
- 21 (29) Srichuwong S.; Jane J-L. Physicochemical properties of starch affected by
- molecular composition and structure: a review. Food Sci. Biotec. 2007, 16,
- 23 663-674.

- 1 (30) Copeland, L.; Blazek J.; Salman H.; Tang M.C. Form and functionality of
- 2 starch. Food Hydrocolloids. **2009**, 23, 1527-1534.
- 3 (31) Angraini, V.; Sudarmonowati, E.; Hartati, N.S.; Suurs, L.; Visser, R.G.F.
- 4 Characterization of cassava starch attributes of different genotypes.
- 5 Starch/Stärke **2009**, *61*, 472-481.
- 6 (32) BeMiller, J.N. Starch modification: challenges and prospects. Starch/Stärke
- 7 **1997**, *49*, 127-131.

Table 1. Physico-Chemical Properties of Different Types of Starch (Normal, Waxy or Modified) of Different Crops^a.

Starch type	Amylose content (%)	λMax			
Normal starches					
Maize	19.9 (±0.4)	11 (±2.7)	590		
Potato	27.7 (±0.5)	88 (±0.8)	591		
Rice	9.7 (±0.6)	10 (±1.2)	570		
CM 523-7 (Cassava)	19.8 (±1.3)	50 (±3.5)	593		
MPER 183 (Cassava)	19.5 (±1.8)	51 (±3.8)	590		
MTAI 8 (Cassava)	16.5 (±0.6) 47 (±0.8)		592		
Waxy starches					
Maize	0.0	42 (±1.1)	529		
Potato	7.7 (±0.8)	92 (±1.4)	550		
Rice	0.0	13 (±0.6)	531		
Cassava (AM 206-5)	06-5) 0.0 61 (±0.7)		535		
Other starches					
COLFLO® 67	0.0	5 (±0.1)	n.a. ^b		
Mutant 7 (Cassava)	21.3 (±1.1)	47 (±4.1)	592		

^a Standard deviations are presented within parenthesis. ^bn.a.: not available

Table 2. Effect of pH and Shear on Gels from Different Types of Starch (Normal, Waxy or Modified) of Different Crops ^a.

Starch type	pH Acid effect	pH Alkaline effect	Shear effect	
Normal starches				
Maize	1.23 (±0.06)	4.12 (±0.41)	1.13 (±0.02)	
Potato	0.58 (±0.03)	1.53 (±0.02)	0.52 (±0.02)	
Rice	0.72 (±0.05)	3.64 (±0.26)	0.94 (±0.04)	
CM 523-7	0.39 (±0.05)	3.22 (±0.35)	0.59 (±0.03)	
MPER 183	0.43 (±0.10)	2.77 (±0.29)	0.67 (±0.03)	
MTAI 8	1TAI 8 0.53 (±0.01) 3.73 (±0.0		0.55 (±0.07)	
Waxy starches				
Maize	0.45 (±0.01)	2.32 (±0.27)	0.35 (±0.03)	
Potato	0.33 (±0.02)	2.26 (±0.10)	0.65 (±0.05)	
Rice	0.69 (±0.02)	2.66 (±0.24)	0.52 (±0.04)	
Cassava	0.50 (±0.04)	2.77 (±0.19)	0.55 (±0.05)	
Other starches				
COLFLO® 67	1.05 (±0.03)	1.33 (±0.05)	1.09 (±0.12)	
Mutant 7	0.36 (±0.01)	3.15 (±0.04)	0.60 (±0.03)	

^a Standard deviations are presented within parenthesis.

Table 3. Pasting Characteristics from Different Types of Starch (Normal, Waxy or Modified) of Different Crops ^a.

Starch type	PT (°C)	PV (cP)	BD (cP)	SB(cP)	Consistency (cP)
	Native starches				
Maize	89.0 (±0.85)	176 (±4)	-30 (±4)	-15 (±3)	-45 (±6)
Potato	65.2 (±0.06)	2550(±15)	1204 (±29)	-1082 (±2)	108 (±5)
Rice	84.0 (±0.40)	343(±7)	22 (±2)	12 (±0)	34 (±2)
CM 523-7	63.3 (±0.12)	1006 (±14)	500 (±22)	-364 (±8)	137 (±14)
MPER 183	64.8 (±0.12)	979 (±12)	482 (±15)	-267 (±10)	215 (±8)
MTAI 8	63.7 (±0.00)	876 (±13)	455 (±0)	-338 (±4)	117 (±4)
Waxy starches (
Maize	70.9 (±0.00)	973(±22)	307 (±25)	-289 (±4)	31 (±2)
Potato	65.9 (±0.12)	2491 (±49)	1287 (±30)	-1268 (±35)	13(±3)
Rice	67.0 (±0.71)	498 (±16)	39 (±1)	15 (±6)	54 (±4)
Cassava	67.4 (±0.00)	1119 (±11)	631 (±8)	-595 (±12)	37 (±4)
Other starches					
COLFLO® 67	69.0 (±0.12)				
Mutant 7	68.0 (±0.17)	887 (±20)	324 (±4)	-157 (±16)	167 (±12)

^a Standard deviations are presented within parenthesis.

FIGURE LEGENDS

Figure 1. Absorption spectra of different starches analyzed in this study. The rings group together the three commercial cassava clones.

Figure 2. RVA amylograms (5% suspensions) of normal starches from different crops. Amylograms going through the rings in the plot belong to the three commercial cassava clones included in the study (CM523-7, MTAI 8 and MPER 183).

Figure 3. RVA amylograms (5% suspensions) of waxy starches from different crops. COLFLO[®] 67 is a modified commercial waxy maize starch.

Figure 4a. Solubility at 60, 75 and 90 °C of the different types of starches analyzed in this study. The circles group the performance of the four non-waxy cassava starches.

Figure 4b. Swelling power at 60, 75 and 90 °C of the different types of starches analyzed in this study.

Figure 4c. Volume fraction of the dispersed phase (Φ) at 60, 75 and 90 °C of the different types of starches analyzed in this study. The circles group non-waxy cassava starches (except Mutant 7), non-waxy potato and waxy maize starches.

Figure 5. Refrigeration stability for up to five weeks of gels from different types (normal, waxy or modified) of starches from different crops (maize, potato, rice and cassava).

Figure 6. Freeze/thaw stability for up to five weeks of gels from different types (normal, waxy or modified) of starches from different crops (maize, potato, rice and cassava).



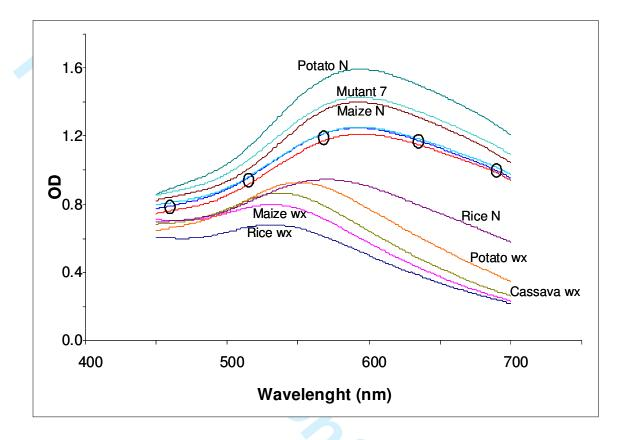


Figure 1.

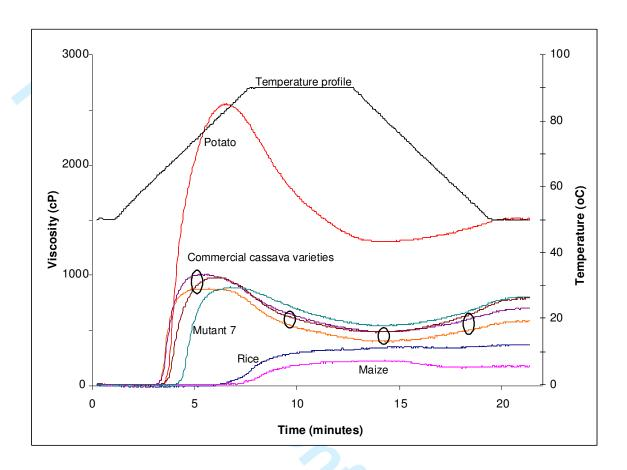


Figure 2.

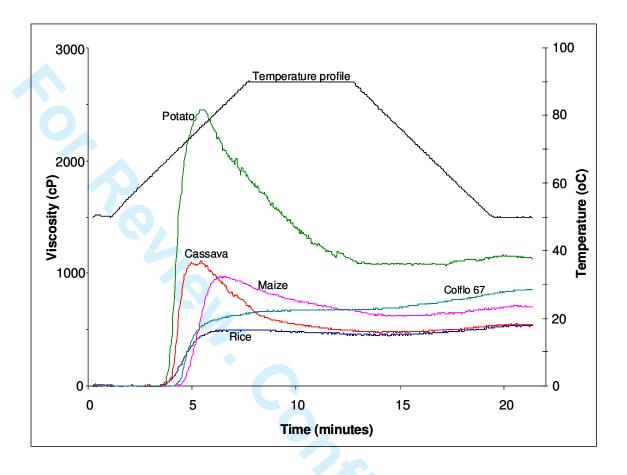


Figure 3.

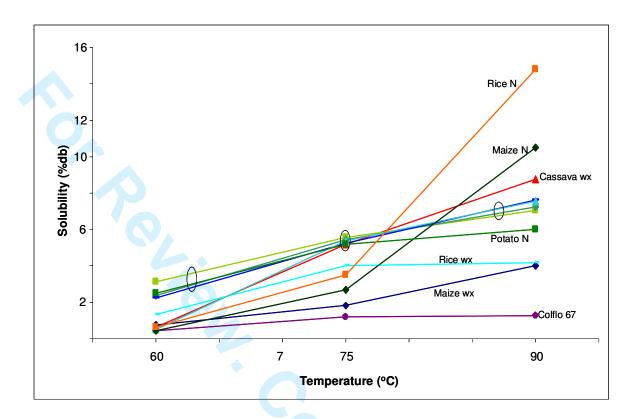


Figure 4a.

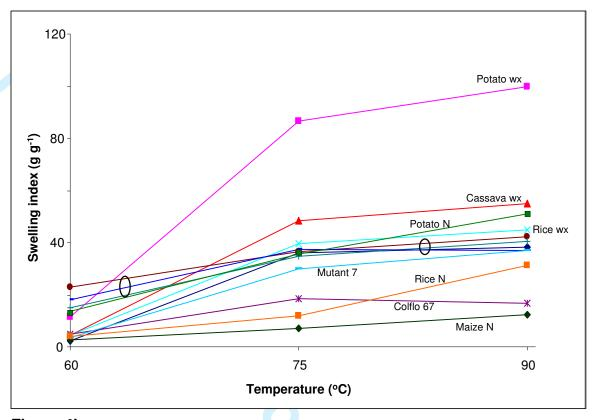


Figure 4b.

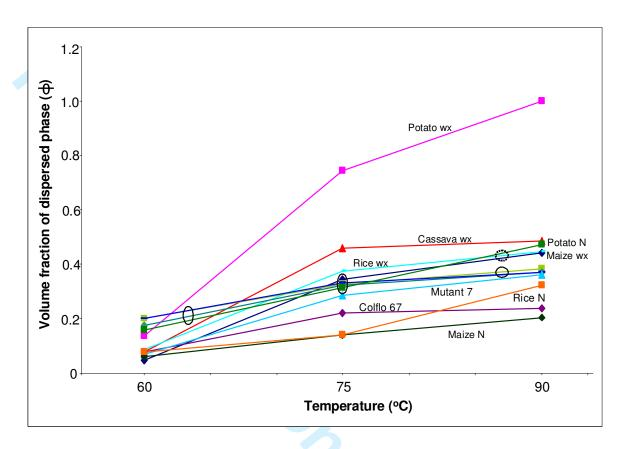


Figure 4c.

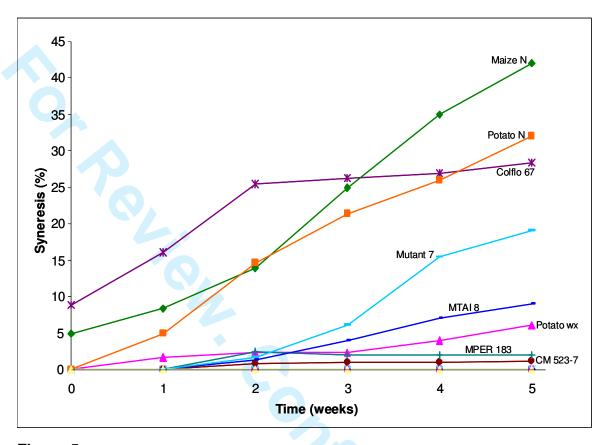


Figure 5.

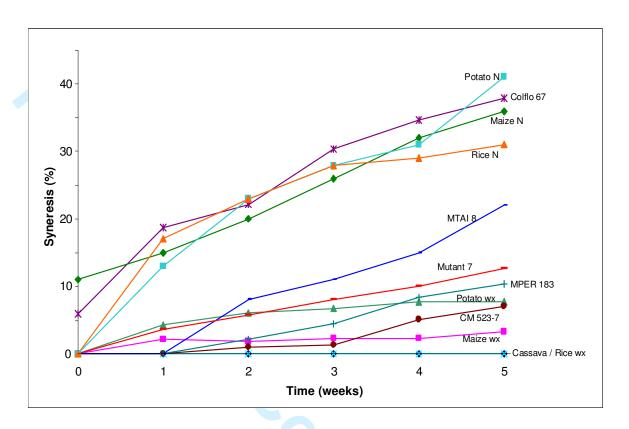


Figure 6.